



ÚŒÜVÙÆŠŴVŒÕÁY QYP TUWÞVŒÕÆÞÖÆJÚÒÜŒ/ŒÕ ŒÙVÜWÔVQUÞÙ

H][Yf'7cfdcfUh]cb

HH€FÁÞÈÁŠ[čã^ÁÔĘ^È Ùð č¢ÁØæ∳•ÊÂÙÖÁÁ ÏF€Ï %,\$\$!,('!*,(-%*\$)!''*!+-\$\$ k k k 'h][Yf!a ck Yfg'Wca

HC H<9 CK B9F #CD9F5HCF #895 @9F

69:CF9[·]MCI [·]GH5 FH^{°°} Ü^æåÁs@Á æ^ć Á(^••æ* ^•Á() Á@Á([]|^{ ^} oáse) åÁ @[, }Á§ Ás@á Á(æ) [×]æ\č Uà•^¦ç^Ás@Á[×]|^•Á(Á æ^ć Áse) åÁ •^Á&[{ { [}Á^} •^Â

F958 5 B8 1 B89 FGH5 B8 H< =GA5 BI 5 @ BcbË9b[`]g\ gdYU_]b[cdYfUhcfgk]``bYYX hc; 9 H H<9 A5 BI 5 @ HF5 BG @ H98 Ug bYYXYX



FORWARD

This manual contains information about many features of the Tiger mowing and roadside maintenance equipment. Some of these include: Safety precautions, Assembly instructions, Operations, Maintenance and Parts. This manual will also assist you in the proper break-in, daily care, and troubleshooting of your new mower.

We recommend that you read carefully the entire manual before operating the unit. Also, time spent in becoming fully acquainted with its performance features, adjustments, and maintenance schedules will be repaid in a long and satisfactory life of the equipment.

Troubleshooting - Please, before you call, help us to help you!

Please look at the equipment to observe what is happening, then:

- Classify the problem
 - Hydraulic, electrical or mechanical Read the trouble shooting section
 - Tractor or Truck chassis Contact vehicle dealer
- If unable to correct the problem yourself, contact your local Tiger Dealer after gathering:
 - Machine model ______
 - Serial number _____
 - Dealer name ____
 - Detailed information about the problem including results of troubleshooting

Attention Owner / Operator / Dealer: It is your obligation to read, and understand, the warranty information section located at the back of this manual denoting that the purchaser understands the safety issues relating to this machine and has received and will read a copy of this manual.

If at any time, you have a service problem with your Tiger mower, Contact your local dealer for service and parts needed.

MANUFACTURED BY:	DISTRIBUTED BY:		
Tiger Corporation			
3301 N. Louise Ave.			
Sioux Falls, SD 57107	1		
1-800-843-6849	1		
1-605-336-7900			
www.tiger-mowers.com			

TABLE OF CONTENTS

SAFETY SECTION	1
ASSEMBLY / MOUNTING SECTION	2
OPERATION SECTION	3
MAINTENANCE SECTION	4
PARTS SECTION	5
COMMON PARTS SECTION	6
WARRANTY INFORMATION	7



This symbol means: CAUTION – YOUR SAFETY IS AT RISK!

When you see this symbol, read and follow the associated instructions carefully or personal injury or damage may result.

Tiger is a registered trademark.



SAFETY SECTION

General Safety Instructions and Practices

A safe and careful operator is the best operator. Safety is of primary importance to the manufacturer and should be to the owner / operator. Most accidents can be avoided by being aware of your equipment, your surroundings, and observing certain precautions. The first section of this manual includes a list of Safety Messages that, if followed, will help protect the operator and bystanders from injury or death. Read and understand these Safety Messages before assembling, operating or servicing this mower. This equipment should only be operated by those persons who have read the Manual, who are responsible and trained, and who know how to do so safely and responsibly.



The Safety Alert Symbol combined with a Signal Word, as seen below, is used throughout this manual and on decals which are attached to the equipment. The Safety Alert Symbol means: "ATTENTION! BECOME ALERT! YOUR SAFETY IS INVOLVED!" The symbol and signal word are intended to warn the owner / operator of impending hazards and the degree of possible injury when operating this equipment.

Practice all usual and customary safe working precautions and above all -- remember safety is up to <u>YOU</u>! Only <u>YOU</u> can prevent serious injury or death from unsafe practices.

DANGER



Indicates an imminently hazardous situation that, if not avoided, WILL result in DEATH OR VERY SERIOUS INJURY.



Indicates an imminently hazardous situation that, if not avoided, COULD result in DEATH OR SERIOUS INJURY.



Indicates an imminently hazardous situation that, if not avoided, MAY result in MINOR INJURY.

IMPORTANT!

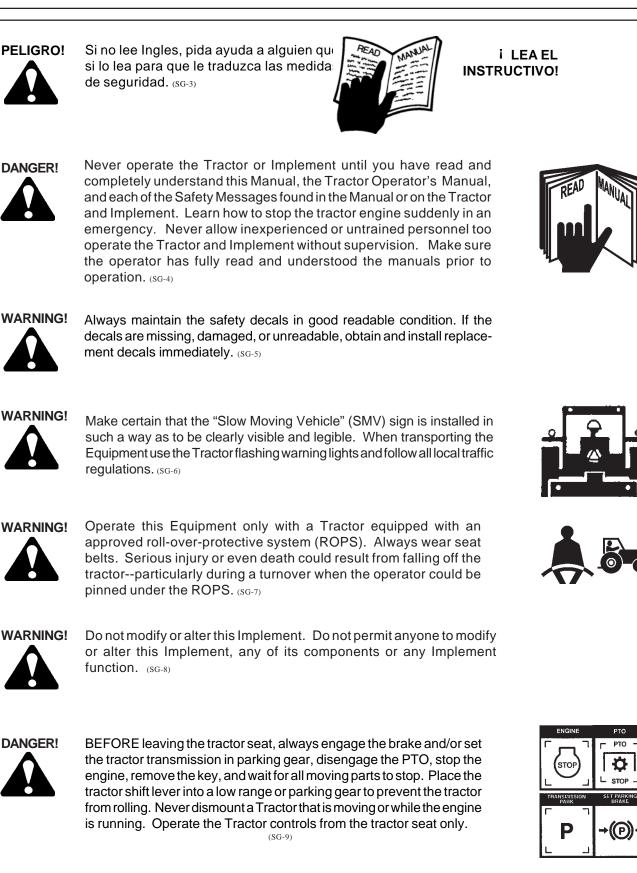
Identifies special instructions or procedures that, if not strictly observed, could result in damage to, or destruction of the machine, attachments or the enviroment.

NOTE:

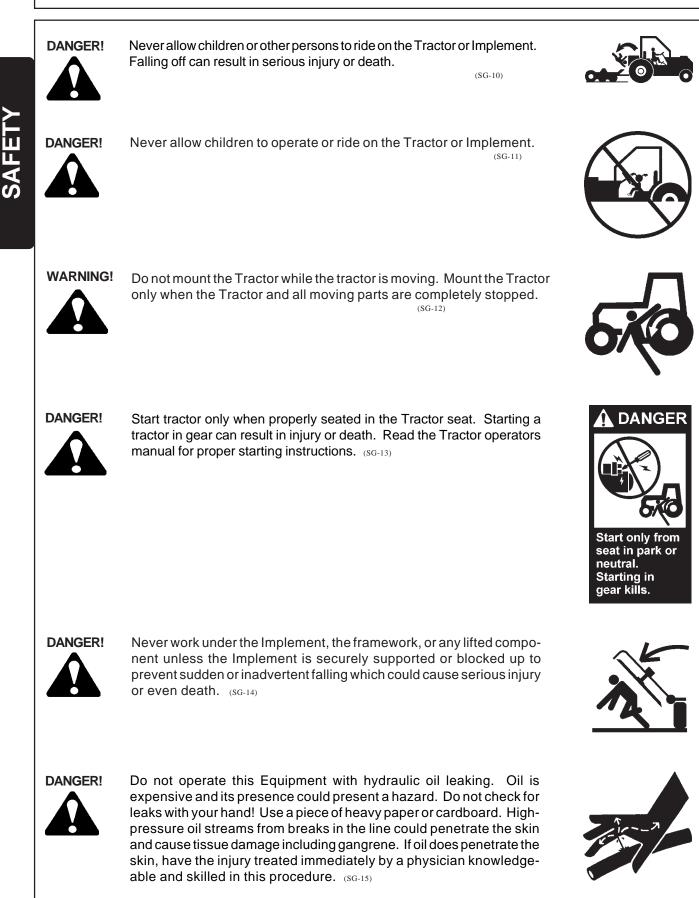
: Identifies points of particular interest for more efficient or convienient operation or repair. (SG-1)

READ, UNDERSTAND, and FOLLOW the following Safety Messages. Serious injury or death may occur unless care is taken to follow the warnings and instructions stated in the Safety Messages. Always use good common sense to avoid hazards. (SG-2)



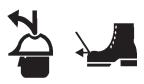


SAFETY





The operator and all support personnel should wear hard hats, safety shoes, safety glasses, and proper hearing protection at all times for protection from injury including injury from items thrown by the equipment. (SG-16)





CAUTION!



PROLONGED EXPOSURE TO LOUD NOISE MAY CAUSE PER-MANENT HEARING LOSS! Tractors with or without an Implement attached can often be noisy enough to cause permanent hearing loss. We recommend that you always wear hearing protection if the noise in the Operator's position exceeds 80db. Noise over 85db over an extended period of time will cause severe hearing loss. Noise over 90db adjacent to the Operator over an extended period of time will cause permanent or total hearing loss. *Note:* Hearing loss from loud noise [from tractors, chain saws, radios, and other such sources close to the ear] is cumulative over a lifetime without hope of natural recovery. (SG-17)

WARNING!



Transport only at safe speeds. Serious accidents and injuries can result from operating this equipment at unsafe speeds. Understand the Tractor and Implement and how it handles before transporting on streets and highways. Make sure the Tractor steering and brakes are in good condition and operate properly.

Before transporting the Tractor and Implement, determine the safe transport speeds for you and the equipment. Make sure you abide by the following rules:

- Test the tractor at a slow speed and increase the speed slowly. Apply the Brakes smoothly to determine the stopping characteristics of the Tractor and Implement. As you increase the speed of the Tractor the stopping distance increases. Determine the maximum safe transport speed for you and this Equipment.
- 2. Test the equipment at a slow speed in turns. Increase the speed through the turn only after you determine that it is safe to operate at a higher speed. Use extreme care and reduce your speed when turning sharply to prevent the tractor and implement from turning over. Determine the maximum safe turning speed for you and this equipment before operating on roads or uneven ground.

Only transport the Tractor and Implement at the speeds that you have determined are safe and which allow you to properly control the equipment.

3. Be aware of the operating conditions. Do not operate the Tractor with weak or faulty brakes. When operating down a hill or on wet or rain slick roads, the braking distance increases: use extreme care and reduce your speed. When operating in traffic always use the Tractor's flashing warning lights and reduce your speed. Be aware of traffic around you andwatch out for the other guy. (SG-19)

SAFE





Never attempt to lubricate, adjust, or remove material from the Implement while it is in motion or while tractor engine is running. Make sure the tractor engine is off before working on the Implement. (SG-20)

Periodically inspect all moving parts for wear and replace when necessary with authorized service parts. Look for loose fasteners, worn or broken parts, and leaky or loose fittings. Make sure all pins have cotter pins and washers. Serious injury may occur from not maintaining this machine in good working order. (SG-21)



WARNING!

WARNING!

WARNING!

Always read carefully and comply fully with the manufacturers instructions when handling oil, solvents, cleansers, and any other chemical agent. (SG-22)



Never run the tractor engine in a closed building or without adequate ventilation. The exhaust fumes can be hazardous to your health.

DANGER!

KEEP AWAY FROM ROTATING ELEMENTS to prevent entanglement and possible serious injury or death. (SG-24)





Never allow children to play on or around Tractor or Implement. Children can slip or fall off the Equipment and be injured or killed. Children can cause the Implement to shift or fall crushing themselves or others. (SG-25)



DO NOT allow any person under a folded wing unless wing is securely locked up or supported. **DO NOT** approach the Implement unless the Tractor is turned off and all motion has ceased. Never work under the frame work, or any lifted component unless the implement is securely supported or blocked up. A sudden or inadvertent fall by any of these components could cause serious injury or even death. (STI-3)





On a fully-assembled unit, do not remove the Wing Retaining Strap until hoses are attached to the tractor and the Wing Cylinders are filled with oil. Lower the Wings slowly and carefully. Keep bystanders away during operations. (STI-5)

DANGER!

NEVER use drugs or alcohol immediately before or while operating the Tractor and Implement. Drugs and alcohol will affect an operator's alertness and coordination and therefore affect the operator's ability to operate the equipment safely. Before operating the Tractor or Implement, an operator on prescription or over-the-counter medication must consult a medical professional regarding any side effects of the medication that would hinder their ability to operate the Equipment safely. **NEVER** knowingly allow anyone to operate this equipment when their alertness or coordination is impaired. Serious injury or death to the operator or others could result if the operator is under the influence of drugs or alcohol. (SG-27)





Operate the Tractor and/or Implement controls only while properly seated in the Tractor seat with the seat belt securely fastened around you. Inadvertent movement of the Tractor or Implement may cause serious injury or death. (SG-29)

MARNING! Mow only in conditions where you have clear visibility in daylight or with adequate artificial lighting. Never mow in darkness or foggy conditions where you cannot clearly see at least 100 yards in front and to the sides of the tractor and mower. Make sure that you can clearly see and identify passersby, steep slopes, ditches, drop-offs, overhead obstructions, power lines, debris and foreign objects. If you are unable to clearly see this type of items discontinue mowing. (SGM-1)

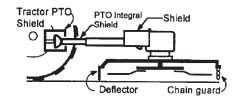
DANGER!

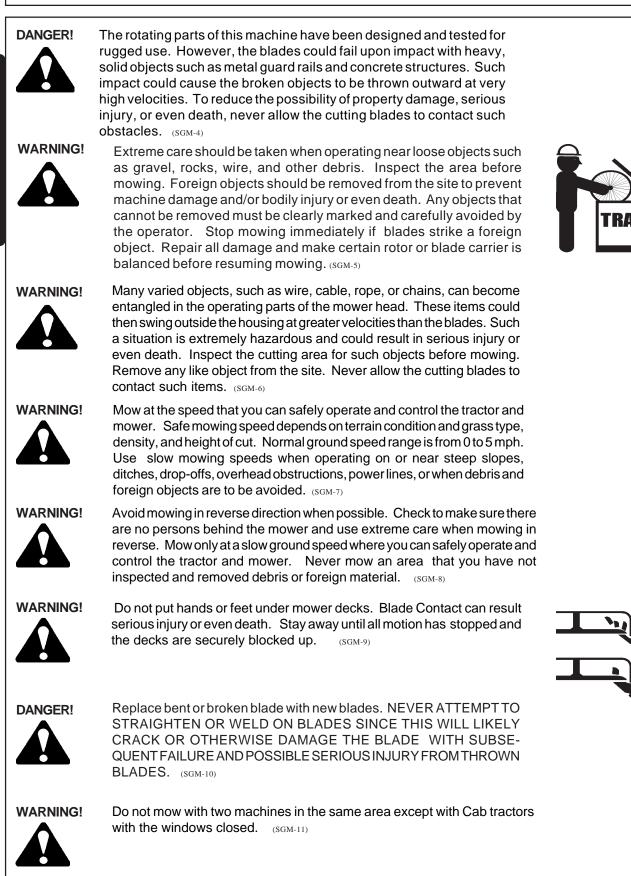
There are obvious and hidden potential hazards in the operation of this Mower. REMEMBER! This machine is often operated in heavy brush and in heavy weeds. The Blades of this Mower can throw objects if shields are not properly installed and maintained. Serious injury or even death may occur unless care is taken to insure the safety of the operator, bystanders, or passersby in the area. Do not operate this machine with anyone in the immediate area. Stop mowing if anyone is within 100 yards of mower. (SGM-2)

DANGER!



All Safety Shields, Guards and Safety devices including (but not limited to) - the Deflectors, Chain Guards, Steel Guards, Gearbox Shields, PTO integral shields, and Retractable Door Shields should be used and maintained in good working condition. All safety devices should be inspected carefully at least daily for missing or broken components. Missing, broken, or worn items must be replaced at once to reduce the possibility of injury or death from thrown objects, entanglement, or blade contact. (SGM-3)









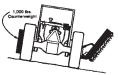
Rotary Mowers are capable under adverse conditions of throwing objects for great distances (100 yards or more) and causing serious injury or death. Follow safety messages carefully. **STOP MOWING IF PASSERSBY ARE WITHIN 100 YARDS UN-**LESS:

- -Front and Rear Deflectors are installed and in good, working condition;
- -Mower Head is running close to and parallel to the ground without exposed Blades;
- Passersby are outside the existing thrown-object zone;
 All areas have been thoroughly inspected and all foreign material such as rocks, cans, glass, and general debris has been removed.
- NOTE: Where there are grass and weeds high enough to hide debris that could be struck by the blades, the area should be: inspected and large debris removed, mowed at an intermediate height, inspected closely with any remaining debris removed, and mowed again at desired final height. (SBM-1)

WARNING!



Each Rear Wheel must have a minimum of 1,000 pounds contact with the surface to prevent lateral instability and possible tip-over which could result in serious bodily injury or even death. Widen the wheel tread and add weights if needed. Refer to the mounting instructions or call Customer Service if you need assistance with Couterweight Procedure. (SFL-3)



WARNING!



Do not operate Mower if excessive vibration exists. Shut down PTO and the Tractor engine. Inspect the Mower to determine the source of the vibration. If Mower blades are missing or damaged replace them immediately. Do not operate the mower until the blades have been replaced and the Mower operates smoothly. Operating the Mower with excessive vibration can result in component failure and broken objects to be thrown outward at very high velocities. To reduce the possibility of property damage, serious injury, or even death, never allow the Mower to be operated with blades missing. (SFL-4)

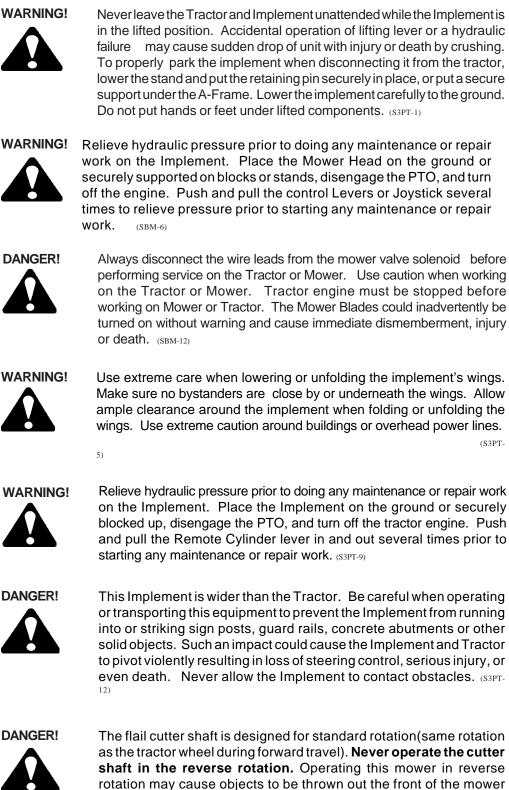
WARNING!

Do not let the Blades turn when the Mower Deck is raised for any reason, including clearance or for turning. Raising the Mower deck exposes the Cutting Blades which creates a potentially serious hazard and could cause serious injury or even death from objects thrown from the Blades. (SRM-7)





Use extreme caution when raising the Mower head. Stop the Blades from turning when the Mower Head is raised and passersby are within 100 yards. Raising the Mower head exposes the Cutting Blades which creates a potentially serious hazard and can cause serious injury by objects thrown from the Blades or by contact with the Blades. (SBM-2)





Make sure no bystanders are close by or underneath the wings. Allow ample clearance around the implement when folding or unfolding the wings. Use extreme caution around buildings or overhead power lines. (S3PT-


on the Implement. Place the Implement on the ground or securely blocked up, disengage the PTO, and turn off the tractor engine. Push and pull the Remote Cylinder lever in and out several times prior to

DANGER!



This Implement is wider than the Tractor. Be careful when operating or transporting this equipment to prevent the Implement from running into or striking sign posts, guard rails, concrete abutments or other solid objects. Such an impact could cause the Implement and Tractor to pivot violently resulting in loss of steering control, serious injury, or even death. Never allow the Implement to contact obstacles. (S3PT-

DANGER!





The rotating parts of this machine continue to rotate even after the Tractor has been turned off. The operator should remain in his seat for 60 seconds after the brake has been set, the PTO disengaged, the tractor turned off, and all evidence of rotation has ceased. (SBM-5) **"Wait a minute...Save a life!"**



Engine Exhaust, some of its constituents, and certain components contain or emit chemicals known to the state of California to cause cancer and birth or other reproductive harm.



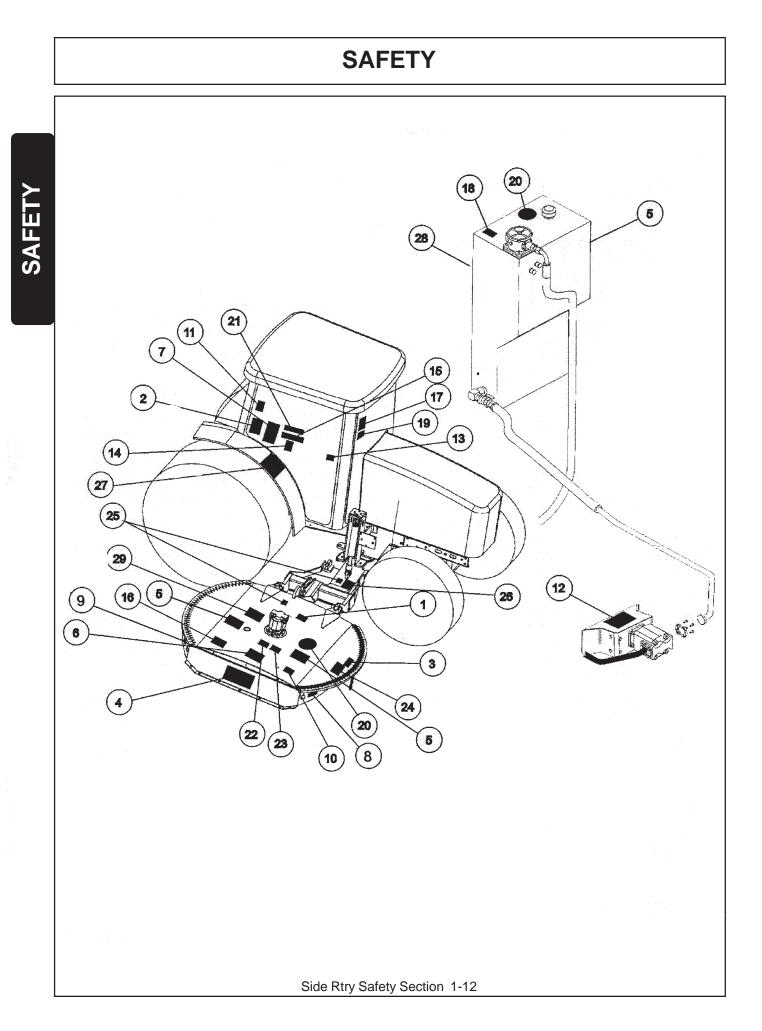
Battery post, terminals and related accessories contain lean and lead compounds, chemicals known to the state of California to cause cancer and birth or other reproductive harm. **Wash hands after handling!**

Tiger mowers use balanced and matched system components for blade carriers, blades, cutter-shafts, knives, knife hangers, rollers, drive-train components and bearings. These parts are made and tested to Tiger specifications. Non-genuine "will fit" parts do not consistently meet these specifications. The use of "will fit" parts may reduce mower performance, void mower warranties and present a safety hazard. Use genuine Tiger mower parts for economy and safety.

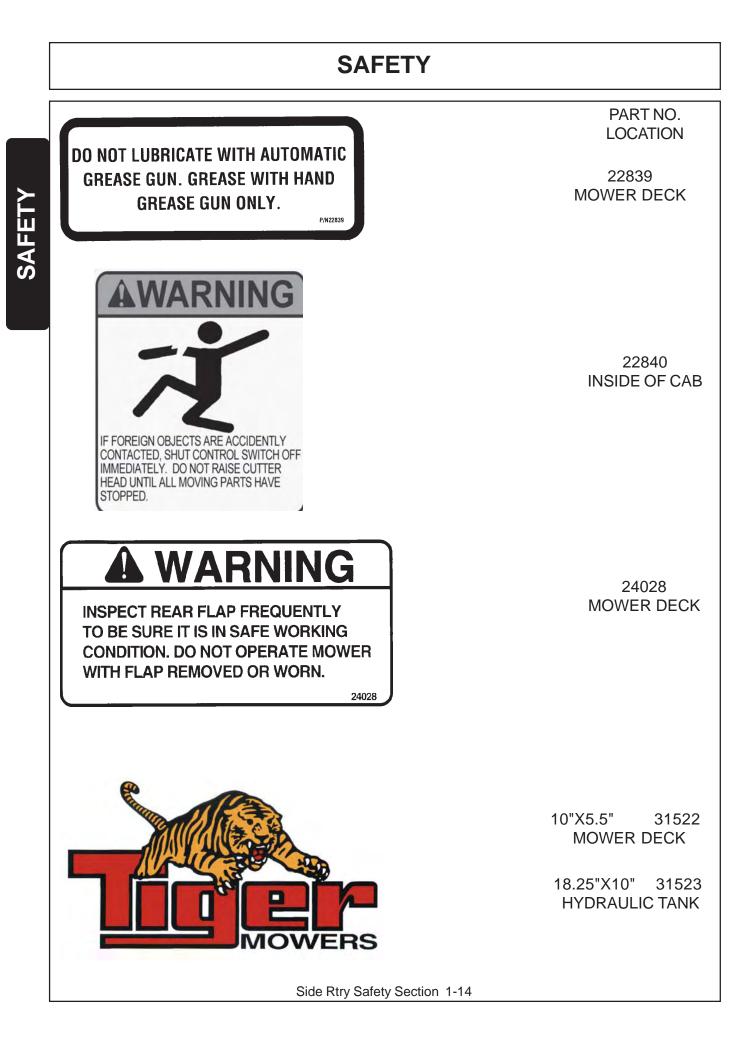
SEE YOUR

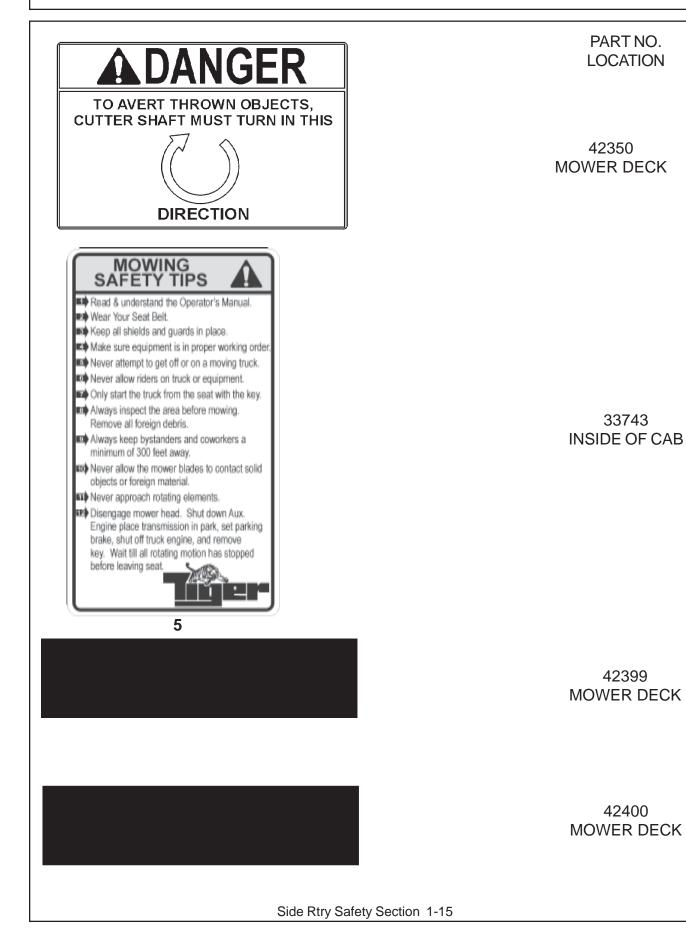


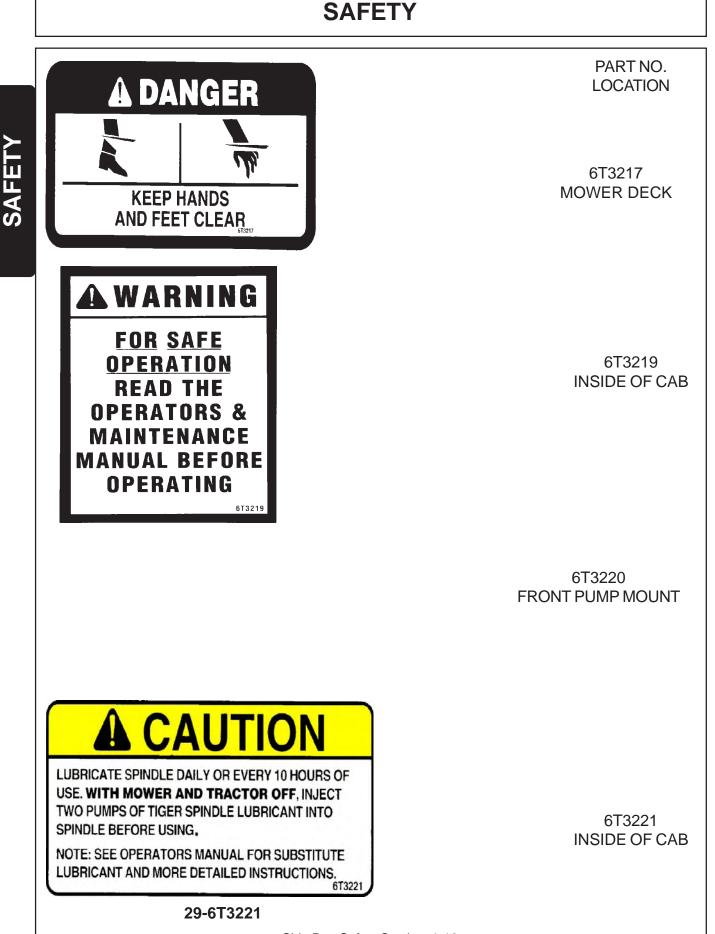
In addition to the design and configuration of this Implement, including Safety Signs and Safety Equipment, hazard control and accident prevention are dependent upon the awareness, concern, prudence, and proper training of personnel involved in the operation, transport, maintenance, and storage of the machine. Refer also to Safety Messages and operation instruction in each of the appropriate sections of the Tractor and Equipment Manuals. Pay close attention to the Safety Signs affixed to the Tractor and Equipment. (SG-18)

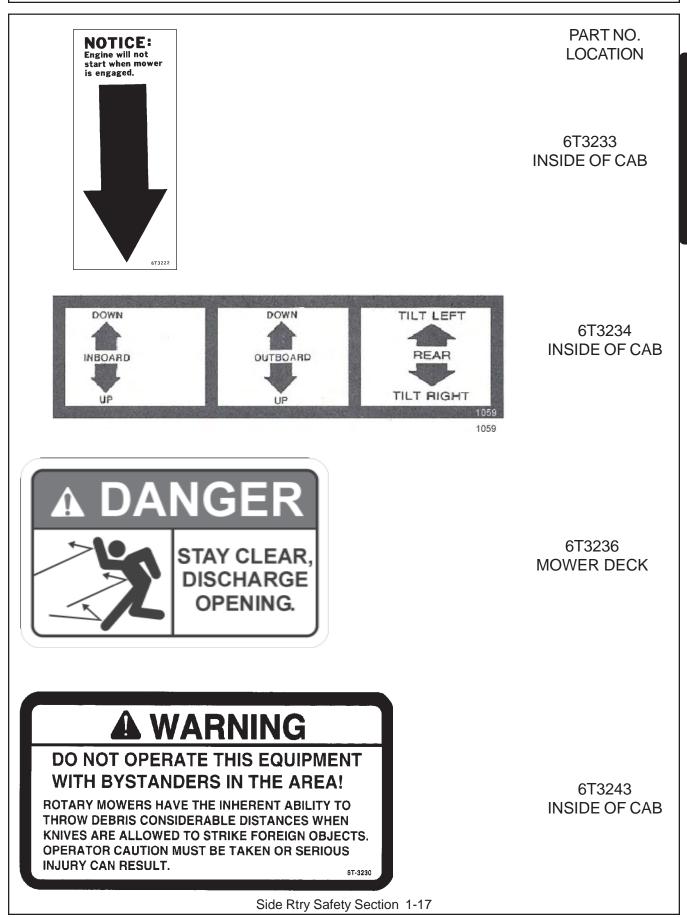


ITEM	PART NO.	QTY.		DESCRIPTION
1	22839	1	INSTRUCT	Don Not Lubricate With Automatic Grease Gun
2	22840	1	WARNING	Foreign Objects Contacted
3	24028	1	WARNING	Inspect Rear Flap
4	31522	1	LOGO	TIGER MOWERS
5	31523	3	LOGO	TIGER MOWERS
6	42350	1	DANGER	Cuttershaft Direction
7	33743	1	INSTRUCT	Mowing Safet Tips
8	42399	1	REFLECT	Red Reflector
9	42400	1	REFLECT	Amber Reflector
10	6T3217	1	DANGER	Keep Hands and Feet Clear
11	6T3219	1	WARNING	Read Operators and Maintenance Manuals
12	6T3220	1	INTRUCT	Lubricate Pump, Driveshaft Daily
13	6T3221	1	CAUTION	Lubricate Spindle When Mower and Tractor Off
14	6T3222	1	INSTRUCT	Engine will not start when mower is engaged
15	1059	1	INSTRUCT	Mower Positions
16	6T3224	1	DANGER	Stay Clear, Discharge Opening
17	6T3230	1	WARNING	Don't Operate with Bystanders in Area
18	6T3233	1	CAUTION	DONOT Start or Run with Valves closed
19	6T3234	1	CAUTION	Check Crankshaft Adapter Daily
20	6T3236	1	LOGO	Made In USA
21	6T3243	1	WARNING	Replace Bolts and Locknut if damaged
22	6T3249A	1	INSTRUCT	Grease Inst. Cuttershaft Bearing
23	6T3261	1	INSTRUCT	Grease Inst. Ground Roller Bearing
24	TB1011	1	WARNING	Do Not Work Mower with Safety Shiel Removed
25	02962764	1	WARNING	Pinch Point
26	02965262	1	WARNING	Hydraulic Hose Repair
27	02967827	1	DANGER	Multi Warn Messages
28	34852	1	INSTRUCT	Hydraulic Specifications
29	00756059	1	WARNING	Check Hydraulic Hose with Cardboard









DO NOT START OR RUN WITH VALVES CLOSED. (SERIOUS DAMAGE WILL OCCUR)



CHECK CRANKSHAFT ADAPTER DAILY FOR TIGHTNESS AND GROMMET WEAR

AS SERIOUS DAMAGE TO RADIATOR MAY RESULT FROM IMPROPER MAINTENANCE.

6T3234

6T-3233



6T3233 HYDRAULIC TANK

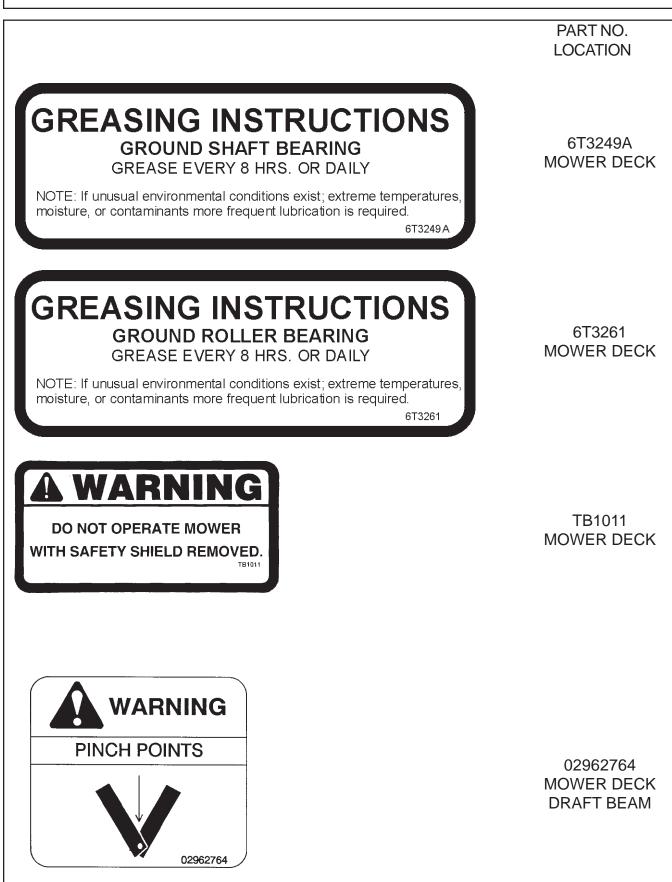
PART NO. LOCATION


6T3234 INSIDE OF CAB

6T3236 MOWER DECK HYDRAULIC TANK

> 6T3243 INSIDE OF CAB

16





SAFETY

Tiger Corporation

800-843-6849 www.tiger-mowers.com

Description	Application	General Specification JD-20C ISO 46 Anti-Wear/ Low Temp JD-20C ISO 46 Anti-Wear ISO 100 Anti-Wear	Recommended Lubricant Mobilfluid [®] 424
Tractor Hydraulics	Reservoir		
Mower Hydraulics Cold Temperatures 0°F Start-up Normal Temperatures 10°F Start-up Normal Temperatures 15°F Start-up High Operating Temperatures Above 90°F Ambient	Reservoir		Mobil DTE® 15M Mobilfluid® 424 Mobil DTE® 25 Mobil DTE® 18M
Flail Rear Gearbox	Reservoir	PAO Synthetic Extreme Pressure Gear Lube	Mobilube SHC [®] 75W-90, Mobil 1 Synthetic Gear Lubricant
Cutter Shaft and Ground Roller Shaft (Flail)	Grease Gun	Lithium Complex, NLGI 2 ISO 320	Mobilgrease [®] CM-S
Drive Shaft Coupler (Rotary and Flail) Drive Shaft Yoke, U - Joint and Stub Shaft	Grease Gun	Lithium Complex, NLGI 2 ISO 320	Mobilgrease [®] CM-S
Boom Swivel, Boom Cylinder Pivots (Rotary and Flail Boom Type)	Grease Gun	Lithium Complex, NLGI 2 ISO 320	Mobilgrease [®] CM-S
Deck Boom Pivot & Deck Stop Adjustment (Rotary and Flail)	Grease Gun	Lithium Complex, NLGI 2 ISO 320	Mobilgrease [®] CM-S
Deck Spindle (Rotary)	Grease Gun	Tiger Spindle Lubricant	Tiger Part #25351

or Mobil product information, availability, or technical information, call 1-800-662-4525.

0

34852

Tiger PN 34852

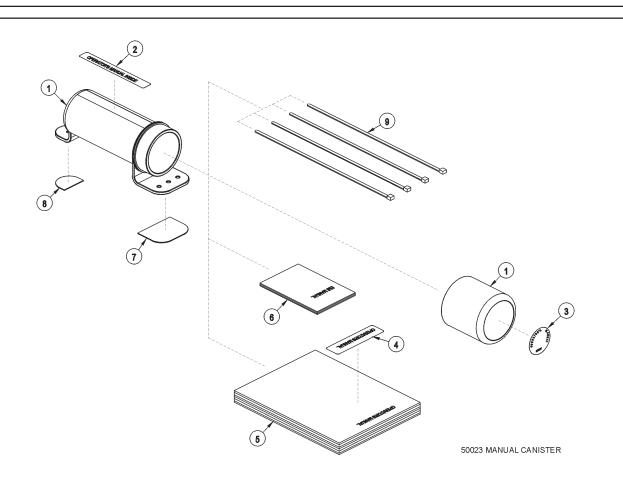
0

HYDRAULIC TANK



00756059 MOWER DECK SAFETY

0



PART NO.	QTY.	DESCRIPTION
50023	AVAIL	MANUAL CANISTER COMPLETE
00776031	1	Round Manual Canister
33997	1	Decal, Sheet, Manual Canister
	*	Decal
	*	Decal
	*	Decal
*	AVAIL	Specification Product Manual
33753	1	EMI Safety Manual
34296	1	Front Adhesive Pad
34297	1	Rear Adhesive Pad
6T1823	4	Zip Tie 14" Long
	50023 00776031 33997 * 33753 34296 34297	50023 AVAIL 00776031 1 33997 1 * * * AVAIL 33753 1 34296 1 34297 1

NOTE:

The manual canister can be bolted, zip tied or adhered to a variety of surfaces. Locate a protected area within the view of the operator. Then select an installation method and attach the canister. **CAUTION-AVOID DRILL-ING HOLES INTO UNKNOWN AREAS**, wires and other parts may be located behind these areas. When adhering the canister to a surface, thoroughly clean that surface before installing the canister.

FEDERAL LAWS AND REGULATIONS

This section is intended to explain in broad terms the concept and effect of federal laws and regulations concerning employer and employee equipment operators. This section is not intended as a legal interpretation of the law and should not be considered as such.

Employer-Employee Operator Regulations

U.S. Public Law 91-596 (The Williams-Steiger Occupational and Health Act of 1970) OSHA

This Act Seeks:

"...to assure so far as possible every working man and woman in the nation safe and healthful working conditions and to preserve our human resources..."

DUTIES

Sec. 5 (a) Each employer-

(1) shall furnish to each of his employees employment and a place of employment which are free from recognized hazards that are causing or are likely to cause death or serious physical harm to his employees;

(2) shall comply with occupational safety and health standards promulgated under this Act.

(b) Each employee shall comply with occupational safety and health standards and all rules, regulations and orders issued pursuant to this Act which are applicable to his own actions and conduct.

OSHA Regulations

OSHA regulations state in part: "At the time of initial assignment and at least annually thereafter, the employer shall instruct every employee in the safe operation and servicing of all equipment with which the employee is, or will be involved."

Employer Responsibilities:

To ensure employee safety during Truck and Implement operation, it is the employer's responsibility to:

- 1. Train the employee in the proper and safe operation of the Truck and Implement.
- 2. Require that the employee read and fully understand the Truck and Implement Operator's manual.
- 3. Permit only qualified and properly trained employees to operate the Truck and Implement.
- 4. Maintain the Truck and Implement in a safe operational condition and maintain all shields and guards on the equipment.
- 5. Ensure the Truck is equipped with functional seat belts and require that the employee operator securely fasten the safety belts at all times.
- 6. Forbid the employee operator to carry additional riders on the Truck.
- 7. Provide the required tools to maintain the Truck and Implement in a good safe working condition and provide the necessary support devices to secure the equipment safely while performing repairs and service.

Child Labor Under 16 Years of Age

Some regulations specify that no one under the age of 16 may operate power machinery. It is your responsibility to know what these regulations are in your own area or situation. (Refer to U.S. Dept. of Labor, Employment Standard Administration, Wage & Home Division, Child Labor Bulletin #102.)

ASSEMBLY SECTION

O⊡••^{ à|^ÂÛ^&cã[}}ÁGËF

ASSEMBLY

Before attempting to mount your Tiger mower, it is important to read and understand all of the safety messages in the Safety Section of this manual.

Ô@&\/&[{]|^c^A;@]{^}cA;@]{_^}cA;@;0;a;*;0;0;a;*;0;a;*;0;a;*;0;a;*;0;a;*;0;a;*;0;a;*;0;a;*;0;a;*;0;a;*; Tæ\^Á&^¦æaājÁs@A\$læ&d[¦Á{[å^|ÁāsÁs@Aab]]¦[]¦ãæe^Á{}}^Á{[¦Ás@A{[[、^¦Á^&^ãç^åÂ]

OE, zê•Á•^Ászá [[¦Ászesk Ékü@; ã dá ¦Á; ¦\Áão Ásj áão Áseð å Ázeã ^Á@; zec Á zelo È AWARNING

Ü^æåÁæ)åÁ`}å^¦•æa)åÁœ&Á^}œã^ÁŒ•^{à|^ÁÙ^&cãį}Áãj•d`&cãį}•Áà^-{¦^Áæec^{]cãj*Áq[Á,[`}oÁ`[`¦ÁVã*^¦Á'[、^¦É

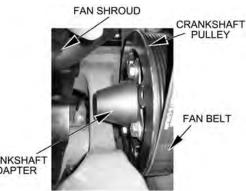
TRACTOR PREPARATION

- OÈ Ü^{ [ç^ Áã @x5+a] åÁ(^-∞Á@e+a) åÁ(c^]•È
- ÓÈ Öãr&{}}^&oAabæeer^¦^Á&æeab|^•Á¦[{Áab[c@Aabæeer^¦ã∿•È
- ÔÈ Ü^{ [c^Á;}*ā;^Á;ãa^Á;aa;^|•ÊA;¦Áæã;^Á@?[åÁ;kÁæ&&^•Á;[}ơ4,`||^^È
- ÖÈ Ü^{ [ç^Á,|ĭ*•Á+[{ Ád:æ&d;¦Á&æe•dā;*Á, @-¦^Á; æāj,-¦æe; ^Áæ);åÁ,ĭ{]Á; [ĭ}dÁ, āljÁsa^Áæcææ&@:åÈ
- ÒÈ Ü^{ [ç^Áaa)^Á√[}ơÁ ^ãt@o•Áaa)åÁ ^ãt@oÁ*]][¦o•È
- Üænā^Ás@Ástæsco[¦Át}of Ásæs]\Ĕcæ) å•Ás) åÁ^{ [ç^Ás@Áðt @Ás) åÁ^~as/A @^|•È ØÈ

(ASM-JD-0001)

CRANKSHAFT ADAPTER

QÁ,^&^••æ^ÊÁ^{ [ç^Ás@Á{ `¦Ásæ]•&\^ •Á';[{ Ás@Ás\'æ} \•@eeA,` ||^`ĚÁ/@}}Á§;•æe|Ás@Ás\'æ} \Ë • @eeoÁseåæjc^¦ÁşiÁs@Áj`j|^^Á,ão@Ásæj•&¦^、•ÁsejåÁji&\、æ@i+•Áse Á@i, ; } ÁşiÁs@ÁÚæiorÁÜ^&cāj}È (ASM-JD-0051)



CRANKSHAFT ADAPTER

ASSEMBLY

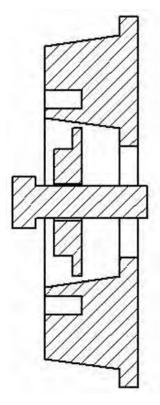
FRONT CRANKSHAFT PULLEY

لاًة (المُعْصَفَة فَلَّهُ اللَّهُ فَعَالَيهُ اللَّهُ فَعَالَيهُ فَعَامًا عَلَيهُ الْحَقَّقَةُ الْمُعَامَ الْ Chi a back i Chi a back i Chi a back i back i a Chi a back i a back i

PARTS REQUIRED TO PURCHASE FROM JOHN DEERE:

Ú″ ||^^Á¦[{ÁRÖÄÄÜÚ FÎHG€ Yæ@¦Á¦[{ÁRÖÄÄÜÍ FÎGHÏ Ó[|ó4¦[{ÁRÖÄÄÜÚ FÎÎI] V[¦″`^Á;}&@Á;"||^^Ás[|ó4,ão@Á5[&cãa∿ÁasÁHÎJÁ;a'EcÈ





Solution:


FĚÁÔ|^æ) Á[•^Á; Á&¦æ) \•@eeóÁ • ∄ * Á/ŸFÎ GÌ Í Á&|^æ) Áæ) á&; '^Á; 'ậ ^¦È GĚÁCEJ] |^ÁæÁ∄ @ÁCEH {{ Á&^æå Á; -Á/ŸFĨ GÌ Í Á&|^æ) ậ * Á&[{] [`} å Åæ{[`} å Áœ Á^æå ậ * Á\å * ^Á; -Áœ Á&¦æ) \•@eeóÁ; [•^È HĚÁÔ ∄ Ååæ{] ^¦Á; [`} c∄ * Á&æ} •&'^, Á§ Á&|^æ) ÂUCEÒH€Á} * ∄ ^Á; ∄ÁÇEL; æî •Á •^Áæå, ^, Á&æ] •&'^, DÈ I ĚÁÚ [•ãā] Ååæ{] ^¦Ð` ||^^ Á; } Áœ Á&!æ) \•@eeóÆy å Á\œ^æå Á&æ] •&'^, Á] Áä @ÁGã[Á,[cÁ^|^ Á;} Áœ Á&æ] •&'^, Át[Á,` ||Áœ Á;' || A`Aœ Á&æ] •&'^, Át[A] ^&ãææaaa; } Å €€D{ ÁGHÎ J|à ËeDÁGc@ Á\} * ∄ ^Á; ∄|Á;[•cÁã ^|^ Á@æç^Át[Áa^Á; ∄} ^å @É Î ĚÁV ∄ @^} Á&æ] •&'^, Át[Á] ^&ãææaaā; } Å €€D{ ÁGHÎ J|à ËeDÁGc@ Á\} * ∄ ^Á; ∄|Á;[•cÁã ^|^ Á@æç^Át[Áa^Á; ∄} ^å @É Î ĚÁY ^æ `!^Á`} É] ` cÁ; } Ás@ Á;` ||^^ÊA] ^&Æ ÁEE€H+Á; ¦Á\••È (ASM-JD-0080)

O **E** • ^{ à|^ Â ∪^ & cā] } Á G ⊞ I

DRIVESHAFT AND FRONT PUMP MOUNTING

CAUTION: DO NOT START THE TRACTOR UNTIL ALL HOSES ARE ATTACHED, TANK IS FILLED WITH PROPER OIL AND BALL VALVES ARE OPEN! STARTING AT THIS TIME WILL CAUSE SERIOUS DAMAGE TO THE PUMP. (ASM-JD-0007)





ADJUSTING REAR WHEELS


$$\begin{split} \ddot{U} &\approx \wedge \dot{A} \wedge &\approx \dot{A} &\sim \dot{A} &$$

ASSEMBLY


CABLE CONTROL LEVER STAND

Àl¦]]إÀ@À} }]¦À=DBàbå@&à|&@•åξā,À@À}]]\À=OHËTAbaekòtā,[]Ab@bà}/ba: إÀb@b],Ab@bàb;^{{]}&@bà}/ba; À|^>>Aàba>&A`Aà^@AbabA^•][\$A`A\$;A@Abb;A`A;A`Abb;A`Abb;A`A`A}@Abb;A`A`A`Abb;A`A`A`Abb;A`A`A A`A`A`A`A`A`A`Abb;A`A`][\$A`A[k]@Abb;A`A;A`Abb;A`Abb;A`Abb;A`Abb;A`A`Abb;A`Abb;A`Abb;A`Abb;A`Abb;A`Abb;A`Abb;A`A A`A`Abb;A`Abb;A`A`Abb;A`

STAND PLACEMENT



EDGE OF POST / SILL



 $\bullet \land a \not= \dot{A} = \dot{A}$

ASSEMBLY

SWITCHBOX WIRING

$$\begin{split} & (\int_{A} \left[\frac{1}{4} \left[\frac{1}{4$$

 كَ كَ كُوْكُمْ اللَّهُ الْمُعَامَةُ بَعَهُ مَعْدُهُمُ اللَّهُ عَنْهُ مَعْهُ الْمُعَامَةُ عَنْهُ مَعْهُ الْمُ • عَمْ حُجْمَةُ إِنَّهُ اللَّهُ مَعْهُ عَنْهُ اللَّهُ عَمْهُ اللَّهُ عَمْهُ اللَّهُ عَمْهُ اللَّهُ عَمْهُ اللَّهُ اللَّهُ عَمْهُ اللَّهُ اللَّهُ عَمْهُ اللَّهُ عَمْهُ اللَّهُ اللَّعَ اللَّعَامَ اللَّعَ اللَّهُ عَمْهُ عَلَيْهُ اللَّعَ اللَّعَ اللَّعَ عَمْ اللَّعَ اللَّعَامَ عَمَامُ عَلَيْهُ عَمْهُ عَلَيْهُ عَمْهُ عَلَيْهُ عَمْهُ اللَّعَامَ اللَّعَ عَمَامُ عَل عَمَ اللَّعَامَ اللَّعَامَ اللَّعَامَ عَمَامُ عَلَيْهُ عَلَيْهُ عَمْهُ عَلَيْهُ عَمَامُ عَلَيْهُ عَمَامُ اللَّعَ عَمَامُ اللَّعَامَ اللَّعَ عَمَامُ عَلَيْهُ عَمَامُ اللَّعَ عَمَامُ اللَّعَ عَمَامُ عَلَيْ اللَّعَ عَمَامُ عَمَامُ عَلَيْ اللَّعَامَ عَمَامُ عَمَامُ عَمَامُ عَمَامُ عَمَامُ عَمَامُ عَمَامُ عَلَيْمَ عَمَامُ اللَّعَامَ عَلَيْمَ عَمَامُ عَ عَمَامُ عَلَيْ اللَّعَامَ عَمَامُ عَلَيْمَ عَلَيْ عَلَيْمَ عَلَيْهُ عَمَامُ عَلَيْ عَمَامُ عَلَيْ عَلَيْ عَلَيْ عَلَيْ عَلَيْ عَلَيْ عَمَامُ عَلَيْ اللَّعَامِ عَلَيْ عَلَيْ عَلَيْ عَلَيْ عَلَيْ عَلَيْ عَلَيْ عَلَيْهُ عَلَيْهُ عَلَيْمُ عَلَيْ عَلَيْ عَمَامُ عَلَيْ عَلَيْكُمُ عَمَامُ عَلَيْ عَلَيْمَ عَلَيْ عَلَيْ عَلَيْكُمُ عَلَيْ عَلَيْ عَلَيْ عَلَيْ اللَّعَامِ عَلَيْ عَلَيْكُمُ عَلَيْ اللَّعَامِ عَلَيْ عَلَيْ عَلَيْ عَلَيْ عَلَيْ عَمَامُ عَلَيْ اللَّعَامِ عَلَيْ عَلَيْ عَلَيْ عَلَيْ عَلَيْ عَلَيْ عَلَيْكُمُ عَلَيْ عَلَيْكُومُ عَلَيْ عَلَيْ عَلَيْ عَلَيْ عَلَيْ عَلَيْ عَلَيْ عَلَيْ اللَّعَامُ عَلَيْ عَلَيْكَلَيْ عَلَيْ عَلَيْ الْعَلَيْ عَلَيْ عَلَيْ عَلَيْ عَلَيْكَامِ عَلَيْ عَلَيْ عَلَيْ عَلَيْكُمُ الْعَلَيْ عَلَيْ عَلَيْ عَلَيْكَمُ عَلَيْكُمُ عَلَيْ عَلَيْ عَلَيْ عَلَيْ عَلَيْ عَل عَلَيْ عَلَيْ اللَّهُ عَلَيْ عَلَيْ عَلَيْ عَلَيْ عَلَيْكَمُ عَلَيْ عَلَيْ عَلَيْ عَلَيْ عَلَيْكَمُ عَلَيْ عَلَيْ عَلَيْ عَلَيْكُمُ عَلَيْ عَلَيْكُمُ عَلَيْكُمُ الْعَلَيْكُمُ عَلَيْ عَلَيْ عَلَيْ عَلَيْ عَلَيْ عَلَيْ عَلَيْ عَلَيْ

V@/Á¬^`dælÁÜæ>^čÁ,ā*Áækák¦[,}Á,ā*ÁţČ&æc*åÁ}å^¦Á(*^*Å{]*Á&[,`}ÉÅŰ`ó&æf*Å[,`]*Á&A*(A**) •ãå^Áţ,Á&]*Á{] (} } Á{[Áæ&&,*•,É¥ OE/Ô;PÁU,WÁ{] ¦Á*¢ã;gã *Á,ã^+È

 $\begin{aligned} & \mathsf{CEec}_{\mathbf{A}} = \mathbf{A}_{\mathbf{A}} = \mathbf{A}_{\mathbf$

MANUAL SWITCHBOX MOUNTING

ÁÁ/@^Á,ã&@@a[¢/áā Át[Áa^Á^&`¦^åÁt[Ás@At]]^!æt[¦qÁāå^Át,Ás@A8[}}d[|Á@eð;å|^•Ét,¦Áşætç^Á.cæ);åÈ Ü^~¦Át[Ás@ÁÚætorÁU^&ct]}Át[¦Áse+^{à|^Áse}åÅ8[{][}}]


CORNER POST



SWITCHBOX

CABLE CONTROL MOUNTING BRACKET

HYDRAULIC PORTS



PRESSURE LINE INSTALLATION

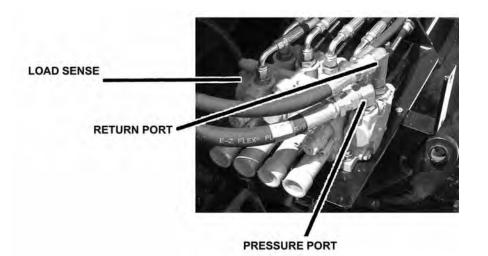
RETURN LINE INSTALLATION

LOAD SENSE LINE INSTALLATION

 $V @ \dot{A}[a \pm \dot{A}^{+} \cdot \dot{A}_{d} A + \dot{A$


MANUAL LIFT VALVE PORTS

ÁASM-C-0057)



VALVE MOUNTING

$$\begin{split} & \tilde{S}[8 & \tilde{S} \otimes \tilde$$



FILLING HYDRAULIC RESERVOIR

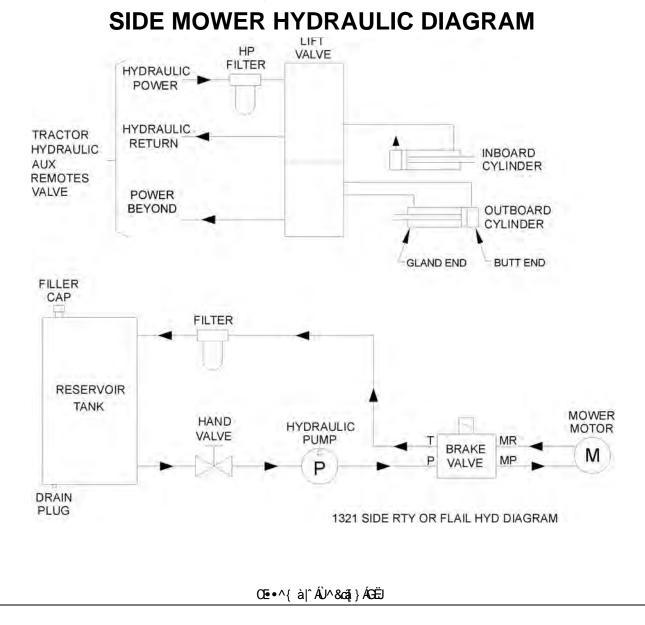
Ü^∽\'Áq[Ác@ÁTæaājc^}æaj&^ÁÙ^&caāj}}Á[¦Áaā|]aj*Ái]^&ãaã&ææaāj}•ÁæajåÁ@妿ĕ|a&AfajÁ^ččā^{ ^}⊙È

NOTE: Starting or running your Tiger mower before filling reservoir will cause serious damage to the hydraulic pump.

(ASM-C-0004hydro resrv)

MAINFRAME INSTALLATION

 $Y \ \tilde{a}(Q \ bar{a}) A_{1} C^{1} (Q) = a^{b} A_{Q} \ \tilde{a} (A_{2}) a^{b} A_{2} A_{1} A_{2} A_{2} a^{b} B_{2} a^{b} A_{1} A_{2} A_{$



WHEEL WELL HYDRAULIC TANK INSTALLATION

Ú | æ& Á Á @ Á æ Á @ Á [` } @ * Á a l æ& ^ A () A @ Á æ Á @ , } Á a Á @ Á ú æ A () & A ()

Q,• cæļÁs@Áāļc[×]¦Ázæ× *Á5jq (Ás@Áājc[×]¦Ág[×]•āj*Á; [Ás@æx≸an⁄][ā, •ÁtjÁs@Aski zæsd; ¦ÁsejåAšiÁ &{^æ}|^Áçã;ãa|^ÁtjÁs@Áz]^¦ætj¦ÈÁV@Áze}\Áski^æc@¦Á&ze@¦Á&ze}Aski^Aze@¦ÁseājAšiÁ^æå^Átj¦Á*•Ásee Ás@Áze}\ÁsiAajh^åÈÁU[{ ^Á [Ás@•^Ásic^{ •Átjæázása^Ásta^Ásj•czeţ/åÈ (ASM-C-0103)

NOTE ON HUSCO CONTROL VALVES

 $T a = \frac{1}{2} = \frac{1}{2} T a = \frac{1}{2} T a$



O≣•^{ à|^ÂÛ^&cãį} ÅGËF€


GENERAL HOSE INSTALLATION

WEATHER-PACK / METRI-PACK ASSEMBLY

V@••^Á§j•d*&ca[}•Áæ]]|^Á{[Áa][c@ÁY^æc@\ÉÚæ&\Áæ)åÁT^däÉÚæ&\Á&[}}^&d[+èÈ

NOTE: Use the specific tool for the type of connector you are assembling.

(ASM-C-0009)




1. Apply seal to cable, before stripping insulation.



3. Put terminal in crimping tool, then position wire and seal in place.



2. Align seal with cable insulation.



4. Crimp and visually inspect for a good crimp before installing in connector body.

HOSE COVERING

$$\begin{split} \dot{U} & \& | \wedge \dot{AQ} \bullet \wedge \bullet \dot{A}_{I} & \times \circ \otimes | \dot{A}_{I} & \tilde{a} \otimes \dot{A}_{I} & \tilde{A} &$$

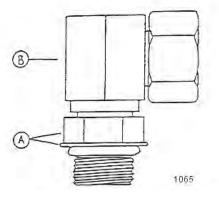
SOLENOID BRAKE VALVE

TEMPERATURE GAUGE MOUNTING QUÚVQUÞOSD

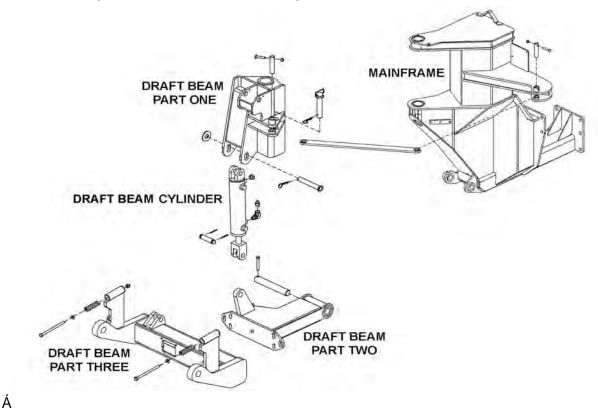
INSTALLING NATIONAL PIPE FITTINGS

INSTALLING O-RING FITTINGS

Q• cæqlā; * Á dæāt @ĒÁ Í Áå^* ¦^^Áæj åÁJ€Áå^* ¦^^ÁUËā; * Áãicā; * • Á^``ā^• Ásceenác@ ÁUËā; * ÉÁ æ•@ ¦Á æ) åÁ` ó (ÇEDÁà^Á Í Ázt æā) • ó A@ Á, ãç^|Áa[å ÁÇODĚÁMQ • ^ ¦ó A@ Á, ãç^|Áaj á Áč ¦} Áş Á } cā Ásce Á, ãç^|Áa; A j da á á ča í a cha [] ā cha á fá á cha a [] ā cha á fá á cha a cha c

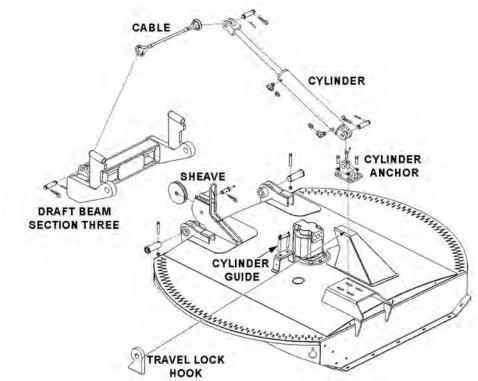


T4 DRAFT BEAM INSTALLATION



DECK MOUNTING T4

Ô@&\Áo@exeÁeq|A*¦^æ^A^!\•Á@exe^Aà^}A\$;•cæq|^å/A\$;A@@A妿oAå/æq(q/Ajãç[oÁsek{ÉAj}}a*Asek{•A æ)å/Aš; [á]å^\fv;[č]å å^\A*æ•È

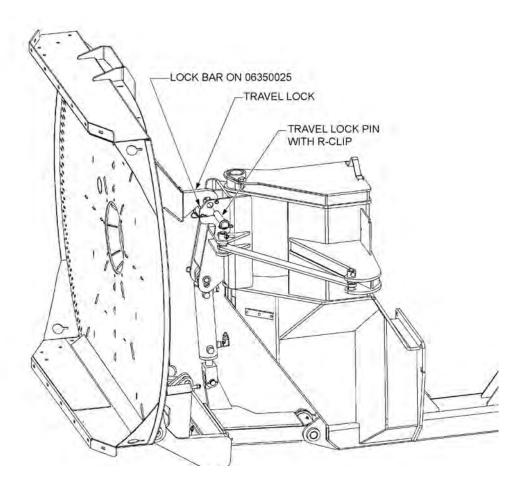


 $\begin{aligned} & \hat{AO}[\} ^ & \hat{AA} \otimes \hat{AE} & i \in i \in i \in \hat{AO} \otimes \hat{A} & \hat{AA} \otimes \hat{AE} & i \in i \in \hat{AO} \otimes \hat{A} & \hat{AA} \otimes \hat{AE} & i \in \hat{AO} & \hat{A} & \hat{AO} & \hat{AE} & i \in \hat{AO} & \hat$

TRAVEL LOCK MOUNTING

+ tBrÀ tão ã À JÀ¦^å tã ¦ã \ Às ha ^akò as lả @oà * tâsa ¦^ [,Àä¦^ ,] À @oà à tâj \] QÀ /& JÀ|^à a kà @oà hao • tÀ JV ~ jÀ { tâsas JÀo • člačda ko casa b ^ À (\ `À~ jÀ+ the târ à tã) À !^å ta ka (à l) A /& ch A @oà ^sas !^ [UÀa & |ājå^¦Áæj&@ ¦ÁÁ€ÍHÍ€€FIÁ[Á[łã}}Ókô@ Á[[, ^¦Á[Áæ]]¦[¢ā[æe^|^Áç^¦ca&æ‡ĚV@?}Á][•ãaā[}Ádæç^| |[&\ÁQ[\ÁÀ€ÎI€CHÌÌÁ[}d[Á[&\ÁàæÁ[}AÁ®ÉHÍ€€CÍÁ]^|å{ ^}óAæ}åÁæ&\Á_^|åÁ@[[\Á[}d[Á'[]^\È

a) aÁ & { A acos @ AU AS a EVASM-SIDE TRVL LOCK-0002 T4)



DECK / MOTOR FEEDLINE

Q[¦Á cæ) åælå Å[cæeā] } Êāj, • cælļÁ; } ^ ÁF +ÁQ, • ^ Á ãc@ázÁ) €/ás ^* ¦^^ Álæ) * ^ Á; } Ás@ Á ãa^ Á; -Ás@ Á; [d] ¦Áælc@• cÅl[{ Ás@ Ásæ&d; lÁ[Ás@ TÜÁ][¦oÁ], -Ác@ Á; [h]; [ãa Áçæç, ÈÁÅÙ^ &` ', Å[Ác@ Á]; [d] ¦Á* •] * Ác@ Á|æ) * ^ Á ãtÈQ, • cællÁc@ Á[c@ ¦ÁF +ÁQ, • ^ Á; ãt@ázák í Ás^* ¦^^ +æ) * ^ Á; } Ás@ Á ãa^ Á; -Ás@ Á; [d] ¦Á&l[• ^ • cÁ[Ás@ Á]; æ&d; lÁ[Ás@ ÁT ÚÁ][¦oÁ], -Ás@ Á[|^}][ãa Áçæç, ÈÁÙ/ &` ¦^ Á[Ás@ Á; [d] ¦Á* •] * Ás@ +æ) * ^ Á ãtĚAZ[¦Á^, c^\+ • ^ Á[cæeā]; } ÉÅ; ã&@áx@ ÁQ, • • Á[Ás@ Á]] [• ãc^ Á[&ææā]; • Ásæás@ Á[|^}][ãa Áçæç, È

ý • czellÁ] |ãvÁų • ^ • Ásel [`} å Á@ ål æ'|ãs Áų • ^ • Á @ ! ^ Ás@ ^ Ás[] cæsc A @ el] A* å* ^ • Ét, l Ásej ^ Át cæ'l A* å* ^ • Ás@æAt, æ Át`à Áq • ^ • ÈtÁ Ó^ Ár` ! ^ Ás@æÁsel / A' l ~ æ ^ Á ^ l \ • Áse ^ Ásj • czell ^ å Åsj Ás@ As l æ ofsi ^ zet Á] Å å[• • ^ • ÈtMÖ l ^ æ ^ Ásel Áse ^ æ Át ~ Ás@ As l æ ofsi ^ zet Áses &[l å] * (f Ás@ Ásj • d`&cāt } • Ásj Ás@ ÁT æsj & } æ) & A D ^ &cāt } ÈtMÜ ^ Ës @ & Ásel Ásac] * • Át l Ásāt @; ^ • • Ásej å Ási ^ Át` ! ^ Ác ~ H[} Áse] ^ Á@æ Ás ^ A * • ^ å ÁsæÁsel / Å] ^ Ás@ ^ æst Ás[} • È

Ô@&\Á{¦Áţā¢Á^æt•ÁæcÁæţÁãæāj*•ÁætjåÆξ]}^&æīţ}•Á*eāj*Áæfjā?&^AájA;A∱æj^¦Á¦½&ætåå[ætåÈ₩₩AÁætÁ*ætÁ*ě]*áÊA[`Á{`•Óæ&č`æ*Á@A[` å[`,}Á@A:fæ&q[¦ÁæjåÁ*^Óc@Á&`œ^¦Á@ætÅ{}Á@?A*¦[`}åĚ₩Ó^-{¦^Áæe*{]cāj*Át[Áã¢Á@^Á/>ætÊA[`Á{`•Óæ&č`æ*Á@A[ã çæçç^Á@æjå|^•Á*^ç^¦ætÁāī ^•Át[Á*|ã*ç^Áæ)^Áj¦^•••`¦^ÁājÁs@Átāj^•È₩₩DO NOT USE HANDS TO CHECK FOR FLUID LEAKS!



FINAL PREPARATION FOR OPERATION

MOWER TESTING

If any parts of this Assembly Section, or any other section of this manual are not clearly understood you must contact your dealer or the address on the front of this manual for assistance! (ASM-C-0022)

CD9F5H+CBG97H+CB

U]^¦æaāį}ÂÛ^&cāį}ÁHËF

H=; 9F'G=89'FCH5FM'ACK9F CD9F5H=B; =BGHFI7H=CBG

QAFarÁc@ A[]^¦æe[¦qrÁ^•][}•āaājāč Áţi Aba^Á}[, |^å*^æb|^Á[-ák=|Á][c^}čāe4Á[]^¦æeā]*Á@ee æs'å•Áea)åÁţi Abaa^Ávç^¦^ |^æe[}æbi|^Áj¦^&æeč cā]}Áξi ÁY}•`¦^Á[}^•^|-Êáţ c@ ¦•Êáea)ā[懕Êáea)åÁj¦[]^¦c`Áæe^Á,[cÁajb`|^åÁţi Abaæ{ æ*^å/ba^Áx@ { [,^¦Êbciæe&c[i/á]¦ÁæAc@[,]}Á[ab/&cEÁÖ[Á,[cÁ]]^¦æe^Áx@ Áţ [,^¦/ãaÁa^•cæa)å^¦•Êá]æ•^¦•à^Êáj^o A[iÁãç^•o[&\ÁæA , ãc@ajÁ+€€Á^^cA[-Ác@Á]}ãÈ

 $\begin{array}{c} \underline{UOCEDEA} & \underline{UOCEDDECEA} \\ \underline{UOCEDECEA} & \underline{AAUSSUY} \\ \underline{ACCA} & \underline{CAUSSUY} \\ \underline{ACCA} & \underline{CAUSSUY} \\ \underline{ACCA} & \underline{CAUSSUY} \\ \underline{ACCA} & \underline{CAUSSUY} \\ \underline{ACCA} & \underline{ACCA} \\ \underline{ACCA} &$



A PELIGRO

 $\begin{array}{l} U \widehat{a}_{h} \left[A^{h} A_{h} \right]^{\bullet} E_{h} \widehat{a}_{h} \widehat$



Ŭ@ŎÁIJU VŒIJŸ

U]^¦æeāį}ÂÛ^&cāį}ÅHËG

CD9F5HCB

<u>% GH5 B8 5 F 8 9 E1 = DA 9 BH 5 B8 GD97 = = 7 5 H=C BG</u>

<u>G=89 FCH5FM</u>

Ôčca}*ÁYãac@	΀ t/\$3) åÂiG t/ 078cča‡4Ôčc
Ù] ậ å ^ÆÖ¦ãç^	Öã^&ơÂÛ] ậ ^Áæ) åÁÖã^&ơÁØ ^¢ãà ^ÁÔ[˘] ^¦
Ô˘œ^¦ÁŒ•^{ à ˆ	U}^Ëjā%&^Á{[¦{^åÅsãe@xcî]^Ájãc@4{i}}^Ëjā%&^Á{[¦*^åÁi]ājå ^Áæe•^{ à ^
Ô˘œ^¦Á₽^æåÁŒ&	FÌ€»Á[}ÁÔæà ^ÁŠãoÁæ)åÁ∓ÍJ»Á[}ÁÔ[{ à[ÁÖ¦æoÁÓ^æ{
S} ãç^∙	V,[Á`; Á,ā)*ā)*Á@at@Á`&cāį}Á@raaoÁl/^æac^åÁ}ãç^●Ácæa)åælå U]cāį}æpÁc@^^ÉÁų`¦Áį¦ÁrãcÁ}ãç^●Áæçæajaæà ^
Tæn∄Á24æ{^	EÙ[ãã Á;[`}ơ\$å^● 都ੋ }Á; æî Áş & `å^Á+[}dÊ4; ãã Áæ) å Á^æ /á⊾¦æ&^● ÇTæî Áşæh^Ás^]^}åãj*Á;}Áslæ&d[¦Á;[å^ D
Šão4Ô[}d[V¦æ&d[¦ÁP^妿ĕ ã&Á[¦ÁU]cã[}æ¢ÁÔæà ^Á&[}d[Áæè}åÁçæ¢ç∧∙

EÁTæîÁçæ¦^Áå^]^}åāj*Áį}Ád;æ&q[¦Áį[å^|È

Ŭ@ŎÁIJU VŒIJŸ

U]^¦æaāį}ÂÛ^&cāį}Á+ËH

CD9F5HCB

<u>& CD9F5HCF F9EI = F9A9BHG</u>


Ùæ^Á,]^¦æaā,} Á, -Ás@ Á } ão/ār Ás@ Á.^•][}•āaā,ač Á, -ÁseÁ `æ,āāð åÁ,]^¦æa[¦ÈÁOEÁ `æ,āãð åÁ,]^¦æa[¦Áœe• Á∧æå,Áse) å `}å^¦•œe) å•Ác@ Áā[]|^{ ^}ôke) åÁstæ&a[¦ÁU]^¦æa[¦q ÁT æ) `æ,ÞÁse) åÁār Á^¢]^¦ð?} &^åÅa Áāj Áā[]|^{ ^}ôke) åÁstæ&a[¦ []^¦æaā]}Áse) åÁse|/‰e•[&ãæe* à Áræ^ c`Á]¦æ&cã&• ĚÁQ Áseå åãaā]}Ás[Ác@ Áræ^ c`Á, ^••æ* ^•Á&[}œæā, ÅÅa Åse Åse Å *æ^ c`Árāt}•Áse-Áse-áse^ åÁs[Ác@ Áā[]|^{ ^}oke) åÁstæ&a[¦ĚÁQÁse) ^Á,æd ásaā]}Áse Áse Ase Åse Åse Åse Åse Åse Ås ^``āl{ ^}oka A[]^dæ{A[]/c*]^Á}å^!•d[]åÉ&A]** [dse Ase C@ ¦ã ^åÅs æ^!á/[ÁseAse]{]]*easā]}È

ĢÁ@A[]^¦æe[¦Á&æa}}[oÁ^æåÁs@A[æa)`æ†+Á[¦Ás@{•^|ç^•A[¦Ás[^•A,[oÁs[{]|^o<\^Á}å^¦•œa)åÁs@A[]^¦æeā[}Á[Ás@ ^``ā]{^}dŹásó¥a Ás@Á^•][}•ãaājācʿÁ[Ás@Á`]^¦çãr[¦Át[Á^æåÁsa)åÁ^¢]|æājÁs@A(æ)`æ†+ÉAræ^c`Á]¦æ&ca&^•É&sa)å []^¦æeāj*Ásj•dč*&cā[}•Át[Ás@A[]^¦æe[¦È

Ùæ^Á;]^¦æa‡i}Á;~Á``āj{^}ơÁ``āl^•Ás@eeckó@Á;]^¦æaţi¦Á;^æa¢kæj]¦[ç^åÁÚ^¦•[}æ‡ÁÚ¦[ơ&aã;^ÁÒ``āj{^}ơÁQÚÚÒE -{¦Ás@Á4jàÁ&[}åãa‡i}•Á;@}Áeeceece@j*Ê4;]^¦æa3j*Ê4;^¦çã&3j*Ê4eejåÁ^]æa3j3*Ás@A``āj{^}dĚ4ÁÚÚÒÁ5a;Áå^•ã}}^åÁq]¦[çãå^Á;]^¦æaţi¦Á;![ơ&a‡i}Áebj&jčábj&jčá*oAs@Á[||[,j3]*Á;æo°čÁ;^ækK

D9FGCB5@DFCH97H=J9'9EI=DA9BH'fDD9Ł

- ´ 0Ę, æ̂∙Á∕^æ¦ÁÙæ^ĉ ÁÕ|æ•^•
- ″ PælåÁPæc
- ´Ùơ^^|Á[^ÂĴæ^ĉ Á2[[ç,^æ
- ″ Õ∥ ç^•
- ″ P^adaj*Áۦ[c^&caj}}
- ″ Ô|[•^ÁØãca]ੈ*ÁÔ|[cœa}*
- Ű[^]•]ãlæe[¦Á [¦Á Øãplc^¦Á Tæe∖ÁÇ å^]^}å•Á [} []^¦æeāj*Á&[}åãaāj}•DÁ%(OPS-U-0002)



ADANGER

$$\begin{split} & \mathsf{POXOUA} \bullet \land \mathsf{A}_{8}^{i} | \overset{*}{\bullet} \mathsf{A}_{1}^{i} | \mathsf{A}_{4} \mathsf{A}_{2}^{i} | \mathsf{A}_{1}^{i} | \mathsf{A}_{2}^{i} |$$



Ŭ@ŎÁIJU VŒÜŸ

U]^¦æaāį}ÂÛ^&cāį}ÁHË

<u>'"HF57HCF`F9EI=F9A9BHG</u>

 $\begin{array}{l} Q_{Abcel} a_{\overline{a}\overline{a}\overline{a}\overline{a}} & A_{\overline{a}} a_{A} a_{A$

HfUW/cf FYei]fYa Yb/g UbX 7 UdUV]]h]Yg

- ٧ : العقدر: المُلْعَثْمُ أَنْ اللهُ اللهُ اللهُ عند اللهُ معند اللهُ عند الله معند اللهُ عند اللهُ عند
- ″ Ú[` ^¦Á/æ ÄJ~

<u>''%FCDG'UbX'GYUh6Yh</u>

$$\begin{split} & \forall @ At as a f_i A_i & \phi a A_i & a g A_i & a A_i & a G A_i & a & A_i & a A_i & a & A_i & A_i & a & A_i & A_i$$



'"&`HfUWrcf`GUZYhmi8 Yj]W//q

QÁta)•][¦cā)*Á¦!Á]^¦ædā)*Á@ Áta&ad(¦Áa)åÁt[]|^{ ^}ơÀ,^ækÁæÁ,`à|&3CÁ[æå, æÉb@ Áta&d(¦Á, `•oÁa^A``ā]]^åÁ,ã@]¦[]^¦Á,æ}}ā)*Áā*@aj*Áa)åÁæÂÜ[[, ÁT[çā)*ÁX^@38|^ÁÇÜTXDÁ{à|^{ Á @38.@Áze^Á&|^æ|^Áçãrāa|^Á;[{ Ác@ Á^æká, c@ Á`}ãdĚXKŠā*@e•Áa)åÁæÂÙTXÁ{à|^{ 4, `•oÁa^Á``ā]]^åÁఓã^&d^Â;}Át[]|^{ ^}o^ÁaÁœÁçãrãaājãĉÁ,Á∞Átæ&d;¦ ,æ}ā)*Á*ā*}æþÁæ†Áţà•&č¦^åÈ

 $T = \frac{1}{2} \frac{1}{2} \frac{1}{2} \frac{1}{4} + \frac{1}{2} \frac{1}{4} + \frac{1}{2} \frac{1}{4} + \frac{1}{4} +$

<u>'"`HfUWfcf`<cfgYdckYf</u>

V@Á@[!•^][, ^¦Á^~~ă^å{a{[A]}^¦æe*As@A{[, ^!&a]}}åa•A{}A{} A{} a)^Åæsd{[!•A5]s4]a} A{} a3]*Aş^*Aœat]}A{[Aaæt]A{}A\$ &[}åãat]}ÊA[]^¦æet[!A*¢]^¦ä}&^Ásd[}åãat]}A{,~As@A{}[, ^!Áse}åAsd[ased]!EA2[!A{}[•OA{}[, 3]*Asd]}aãat]}•ÊAs@A*aā^ ![cæô*Â,[!\•As^•OA{}]Åæat!æsd{!A} ac@áseA{^ae oA}€APÚEAU]^!æet3}*As@A{[, ^!Ás}ão@áseAt!æsd{!Ac@eerAs[^^At]} æa^~~æe^A{}[, ^!A{}aô@ásed{ast}Asd]!A*}3}^È

ÙØÖÒÁÜU∨ŒÜŸ

U]^¦æaāį}ÂÛ^&cāį}ÁHÉ

<u>(";9HH=B; CB 5 B8 C:: H<9 HF 57 HCF</u>

Ó^-{¦^Át^co‡;*Á;}q[Ác@Átæ&q[¦Ébc@Át]^¦æq[¦Át, `•cÁ^æåÁæ)åÁ&[{]|^c^|^Á}å^¦•cæ)åÁc@Át[]|^{{ ^}ofæ)åÁc@Át[]|^{{ ^}ofæ}åÁtæ&q[¦ []^¦æq[¦Át, æ) 迆 ĚÁQÁæ)^Ájæoqt,~Árão@¦Át, æ) čæjÁãrÁj[cÁ&[{]|^c^|^Á}å^¦•q[[åÉA&[}•č|oÁæ)Áæčc@;¦ã^åÁå^æ†^¦Á[¦ æÁ&[{]|^c^Ár¢]|æ)æat[}ÈÉAOPS-U-0007

<u>('%6 cUfX]b['h\Y`HfUW/cf</u>

₩•^Asi[c@A@ean)å•Asen)åA*``a]]^åA@ean)ålæan‡•Asen)åAic^]•A[lA`]][¦A,@}Asi[æsåan]*As@Aslæaso[lÈAsh>^ç^¦A`•^Asi[}d[| |^ç^!•A[lÁ`]][¦A,@}A([`}ean)*As@Aslæaso[lĚAQ^æsA[`'!•^|~AsiAs@A[]^!æ[¦q+A^æeAsen)åA^&`l^As@Ar^æeAsh|c æ[`}åA[`È

Þ^ç^¦Áæļ[[^ Á]æ••^}*^¦•Át[Áāå^Át]Ác@Átlæ&t[¦ÁtlÁæccæ&@åÁ``ā]{ ^}dĚÁÜãå^¦•Á&æjÁ æ•āîÁæļlÁt,--Áæ)åÁà^ •^¦āt`•|^Á§Iڬ¦^åÁt¦¦Áāļ|^åÁ';[{Áæļlāj*Át,--Áæ)åÁà^āj*Á`}Átç^¦ÈÁûA/ásÁc@Át]^';æt[¦œµÁ^•][}•ãaājācîÁt[Át;¦àãaÁæ‡|Á^¢dæ ¦ãa^¦•Á∞a/æ‡|Áāt_^•ÈÁOPS-U-0008

▲ DANGER
▷^ç^\Aœql[, A&@qå\^} Aq[A] ^\æex EAäā^A[} EA[{ ^A&q[• ^Aq[• ^Aq[Ac@ A/\æ&q[\A[A
Q] |^{ { ^} chevel[, A&@qå\^ add A = BAä^AA[} EA[A&Q] • ^Aq[• ^Aq[Ac@ A/\æ&q[\A[A
Q] |^{ { ^} chevel[, A&@qad A = BAä^AA] } EFI Á ^ æd Eq | å Á&@qå\^ A @ Add A = BAä^AA = B

À DANGER ▷^ç^¦&=d[, &&@dal^} A, +A, c@;\A,^¦•[}•A; Aãa^A; } &&@ A/;ae&d; +A, +AQ] |^{ ^} Œ Ø=dej[a] * Á; ~~Á&=a) Á^•` |o4s) Á^¦ã; `•Ás) Ď ¦^ Á; ¦&s^aec@E4&juõ#en

O[A;[o4;[č]›o4;¦Aåã;{[č]›o4@A/¦æ&q;¦A;@≱Av@A/¦æ&q;¦A;@≱Av@Ad;æ&q;¦A;A;[çā]*A;[čā]*A; c@Á/¦æ&q;¦A;}^Â;@}Áv@Á/¦æ&q;¦Áæ)åÁæ|Á;[çā]*Á;æorÁæA^Á&[{]|^c*|^ •q[]]^åÈÁvö≞œ



Ŭ@ŎÁIJU VŒÜŸ

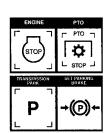
U]^¦æaāį}ÂÛ^&cāį}ÁHÉ

("& 8] qa ci bhib['h Y'HfUWfcf

Ó^-{¦^Áůã{{[`}cā}*ÊĴ,æ\ÁœAtæ&d;¦Áæ}åÁã[]|^{{^}c^}c^]AæA^æ[}æà[^Árç^|Á*`¦-æ&^Êæ}]]^ÁœA,ā*Aæ}Â ãå|∧Áo@Á^}*āj∧Áå[、}Áea)åÁ[、^¦Áo@Áā[]|^{_^}ÓÁ[Áo@Á*¦[ૻ}åÈÁÛ@ÓÅå[、}Áo@Átae&q[¦Á^}*āj∧Áee&&[¦åāj*Át[Áo@· []^¦æq[¦q+Á(æ))`æqÉÄ^{ [ç^Ác@A^^É&e)åÁ,æãaÁ{¦¦Áæq|Á([cã]}Át[Á&[{]|^c^|^Á+d[]ĚÁÞ^ç^¦Á^æç^Ás@A^æaÁ}}cāÁs@ dæ&o[¦É£šerÁx}*ā]^Áæ);åÁæ);ÅÅæ);ÅÅæ]/Á[[çā];*Á);æelorÁ@æeç^Á&[{^Á&[ÁæA&[{]|^c^Á;o[]È

₩ ^ Á@ea) å Áæa‡• Áæ) å Á ơ] • Á @ } Á ¢ãa] * Áœ Átæsd[¦ĚÁÓ^ Ásæl ^ ~ |Á, -Á [`¦Á ơ] Áæ) å Á • ^ Á ¢ dæásæč a‡ } Á @ } Á `åÊ a&∧ÊA\{[、Á¦¦Á|c@\¦Á|:æec^\¦Á@ee;Áæ&&&`{`|æer\åÁ|;}Áo@A\c^]●Á[¦Á@ea);åÁæa‡+ĚÁM+^Áæa|Á@ea);妿a‡+Áæa};åA(c^]●Á[¦Á`]][¦c æ) åÁ,^c^¦Á`•@Á,¦Áŏ {] Á, ~Ás@ Á; æ&d; ¦ÈÁOPS-U-0009 A

OOQUUOA/\æçãj*As@\Atiæ&q[¦A\^æEBæt], æî•A\^oko@\Aj,æ\\ðj*Asi¦æ\^&ejå⊕[¦A\^c ADANGER c@^Ád;æ&d[¦Ád;æ}∙{ã•ā[}Áā;Áj;æ\ā]*Á*^æbÉååã^}*æ*^Ác@AÚVUÊA;d[]Ác@^ ^}*ā]^ÉĂ^{ [ç^Áo@^Á^Ê&ee)åĄ aãoÁ[¦Áee|Á[[çā]*Á]æeorÁ[Áq[]ÈÁÚ|æe&^Áo@^ dæ&q[¦Á;@ãoÁ^ç^¦Á§]q[ÁæÁ][、Áæ)*^Á[¦Á]æ\3]*Á*^æÁq[Á]¦^ç^}oÁo@Adæ&q[¦ -{[{ Á[||ậ] * ĚÁÞ^ç^¦Ásã { [`}} oÁseÁV¦æ&d[¦Ás@æe/ārĂ,[çậ] * Á;¦Á; @ap^Ás@/A;}*ậ^ ãrÁ`}}āj*ĚÁU]^¦æe^Áo@A/¦æ&q[¦Á&[}d[|●Á+[{Áo@Ád;æ&q[¦Á+^æeA[}|^Èuçiõë:d



)""GH5FH+B; "H<9"HF57HCF

V@A[]^¦æe[¦Á[č•oÁ@eeç^Áæa4&[{]|^c^Á}å^\+•œa}åā]*Á[Á@@A]|æ&^{{^}d@A^};beat[}&cat[}Ê&a}åA[]^¦æeat[}ædA`+^A[A&a4] dæ&q[¦Á&q]}d[]•Áà^-{|`^Árcæ;c∄;*Áo@^Ádæ&q['EÄÄÜ^çã_Ác@Adæ&q[¦Á,]^!æq['en,Á;æ}`æ;Áæ}åÅ&q]}•`|oÁæ}Åæ`co@!ã^å; å^æh^¦Á[¦Ád;æ&d[¦Á[]^¦æeā[}}Á§[•d`&dā[}•Á§Á,^^å^åÈ

9ggYbhjU`HfUWfcf`7cbhfc`g.

- Š[&æe^Ás@^Áa*@A&[}d[|Á:_ãa&@ÈÁ
- Š[&æe^Áx@^Á^}*āj^Á*@`oÁ{,~~Á&[}d[|ÉÄ
- Š[&æe^Ás@^Ási¦æi^Ái^忆•Áæ)åÁs@^Á&j*o&@ÉÁ
- Š[&æec^Ác@AÚVUÁ&[}d[|ÉÁ
- Š[&æe^Áx@^Á+HË;[ā]oÁ@aa&@Á&[}d[|Á^ç^¦È
- Š[&æec^Áx@^Á@!a¦æĕ|a&Á^{ [c^Á&]}d[|Á^ç^¦•È

6 YZcfY`gHJfh]b[`h\Y`hfUWrcf`Ybgi fY`h\Y`Zc``ck]b[.``

- Ô[}å`&oÁse|Á¦^⊑œeoÁ]^¦æaā}}Á§•]^&aā}}å&a}`aÁ^\çã&^Áse&&|¦åā]*Á§fÅ@^Áse&o(Á);a&{`Aa}`aeÉ`aeÈ`A
- Tæ\^Á`¦^Áæ|Á`æbå•ÊA @A\|å•Ê&e)åÁ c@\¦Áæ^ĉÁå^ç&&^A^&`¦^|^Á§ Á|æ&^È
- V@^Á,æ¦\ā;*Áa;¦æ\^Áa;Á;}ÈÁ
- V@~ÁÚVUÁ&[}d[|Á/^ç^¦ÁãrÁåãa^}*æ*^åÈÁ
- V@^Á+HË;[ā];cÁ@ãa&@Á&[}d[|Á/^ç^¦ÁārÁ5jÁc@^Á[,^¦^åÁ,[●ãaā[}È
- V@^Á@^妿ĕ|a&AÁ^{ [c^Á&[}d[|Á^^c^\+Áæb^ÁaşÁ@^Á,^*dæaÁ,[•ãaā]}È
- V@^Ád;æ&d{¦Ád;æ}∙{ã••ã[}Á^^ç^¦•Áæ^^Á§jÁ;æ\Áj;A,^*dæ†ÉÅ

Ü^^\Á[Á@Atlæ&q[¦Á[,}^\qÁ[æ)`æ|Á[¦Átlæ&q[¦Áræeloā]*Á]¦[&^å`¦^•ÈÁU}|^ÁræeloÁ@Atlæ&q[¦Á_@4^Ár^æ^åÁæ)å à^|c^å/45, Ác@ Áslæ&d[¦Át]^¦æa[¦q Á^æaÈÁp^ç^¦Áa^]æ•Ác@ Ást}ãaā[}Á, ãa&@Aa^Á @[¦óA&ã&čãa3)*Ác@ Á cæic^¦Á[|^}[ãaÈ

 $OEe^{\dot{x}}$ $\Delta = \Delta_{a} + \Delta_{$ $aaba \dot{A} \ c^{ab} \dot{A} \ c^$

ù@ÒÁÜUVŒÜŸ

U]^¦æcāį}ÂÛ^&cāį}ÅHË

À DANGER ∧¢@eĕ•c4¥{ ^•Á&ea}Á@e æåå[`•Á\$J Aæ4&{[•^åAà`ā¦åā]*A[¦A] ão@{`oAæå^``æe^Aç^}cājæeāji}EAA/@



] Úcæ-okla&sku[¦A])^Á, @}A],|[]^|^|A,^æe^åAşlA@A@A/læ&d[¦A],^æEĎAÚcæ-dā],*Áæ] dæ&d[¦ÁşlÁ*^æ}A&a)Á^•`|okāşlÁşlb`¦^A[¦Áå^æe@ĎÁÚ^æåÁ@A/læ&d[¦A[]^¦æe[¦q { æ}`æ‡Á[¦Á,![]^¦Á(cæ+cā];*Áşl•d`&cā[}•EĎ&jö≞+⊡




<u>*"7CBB97H=B;"H<9`ACK9F`HC`H<9`HF57HCF</u>

WIAÁ×¢d^{ ^Á&æč qā} } Á, @} Á&[} } ^&qa} Á&@Å, [, ^¦Áţ Áx@Átæ&qt ¦ĚÁ√@Å, [, ^¦Át@t`|åÁa^Át^&`¦^|^Á^•qa}*Áæc *![`}åÁ^ç^|Át¦Á^cqa}*Áţ} Áx|[&\•ÈÁS^^] Á@aa)å•Áæa)åÁ^^cÁ+[{ Á}å^!Áx@Át[, ^¦Ás^&\Áæa)åÁx|^æbA, Æa]åÁx[^æbA, Æa]å à^ç ^^} Áx@Átæ&qt ¦Á@ax&@æb+{ •Áæa)åÁt[, ^¦Átā]•ĚÁOPS-R-0001

<u>*'%7cbbYWMjb['AckYf'<mXfUi`]Wg</u>:

Ctccæ&@kc@AFÄAP[•^•A¦{ { Ac@AC}æ&^AXækç^A{[Ac@ @妿`|&&A[[d];A]}Ac@AÜ[cæ}^AP^æåEAQÜ^--^¦A{[:][ifY`Cdg!%&)&DEAÛ^&`¦^Ac@A@[•^A;|^^ç^•A] ^æ&@A@[•^A;ãc@Á];Az3•A[}As[c@A}å•EOPS-R-0104





CEç[ãāA&[}cæ&cA,ão@A@[cA*`¦-æ&A+AB}&|`åā]*A@ 妿ĕ|ã&A[ā/Aæa}\+EB]`{]+EA[[d[!+Ekşæqc,^+Aæ)å @[•^Á&[]}^&cā]}+ĚÁÜ^|āʰç^Á@ 妿ĕ|ã&Á]!^+•``¦^Áæ^-{!^Aj^!-{!{ā]*Á[æB};c^}æ}c^}æ}A^{A[A]}æB+È W+^A*[[ç^+Áæa]åA^^^Á]![c^&cā]}Á_@}A^{A};c&Ba]*A@[cÁ8[{][}^}cEAC)[}cæ&cÁ,ão@Áæá@[cA*`¦-æ&A [!Á|`ãāÁ&æa}Á&æĕ+^ÁA^!ā[`+ÁB]b`!^Á¦[{Áa`}}+Á[;áA&æqåā]*ĚÁ(uo⊞+D

Ù@ÒÁÜUVŒÜŸ

U]^¦æaāį}ÂÛ^&cāį}ÅHĖ

 Ö[Á,[ơh,]^!æe^Ac@ã AÔ``]
 Å
 ão@d@ å!æi |ã&h, IA* ^|A/^æi]
 ÈÁU a

 æ) åÁ* ^|Áæb Á* ¢] |[•ãr/Áæ) åÁc@ā Å, I^+ ^}
 åÁ@ã Å, I/+ ^}
 Å
 ão@d@ å!æi |ãA, I/+ ^}
 óædææ æå ÈÁÖ[

 } [ơk@ & Á[! Áræi • Á ão@h [` | Á@æ) åÁk@ā Å, I/+ ^}
 & Aka[` | åÅ, I/+ ^}
 óædææ æå ÈÁÖ[

 } [ơk@ & Á[! Áræi • Á ão@h [` | Á@æ) åÁk@ ã Å
 a Áka a Áka d^æ e Å
 á

 } [ơk@ & Á[! Áræi • Á ão@h [` | Å/#] ^}
 a Áka a Áka a é Å ão@ A [` | Å/#] ^}
 a Áka a Áka d'æ e Å átæi * A Ábæ a Áka e Å

 } [ok@ & Á] áb@ Á] ^ Ás[` | å/] ^}
 a dæ A Áæ A Áb@ Á Å a Áka e Å
 a Áka e Å Ábæ a Áka e Å

] & a á * Á* æ) * !^}
 As@ A Á [! Áæd@ • A Áræ E ÂU P WV Ár@ Á } ãrÓ P Ô O P Ô
 UØØ A æ Ábæ a Ár e Å ãr e A í a í A í a í A í a í A í e A í a í A í e A í a í A í e A í a í A í e A í a í A í e A í

+"DF9!CD9F5H=CB"=BGD97H=CB"5B8 G9FJ=79

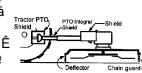
 MANGER
 اقل هَهُ مُحْلَقَهُ اللهُ الحَالَةُ
 المَعْمُ المُحَالِقُ مَعَالِحُ المُحَالِقُ المُحَالِقُ مَحَالَةُ المُحَالَقُ المُحَالَي المُحَالَي المُحَالَي المُحَالِقُ مَالِي المُحَالِقُ مَحَالَةُ المُحَالِقُ مُحَالِعُ مُعَالِحُ مُحَالِعُ مُعَالِحُمَالِ المُحَالِحُي مُحَالِحُالِ المُحَالِقُ مَعَالِمُ المُحَالِقُ مُحَالِحُالِ المُحَالَقُ مُحَالِحُي المُحَالِقُ مُحَالِحُالِ المُحَالَةُ مَحَالَ المُحَالَقُ مَن المُحَالَ المُحَالِحُي مَحَالَ المُحَالِ المُحَالِ مَحَالَ اللهُ وَحَالَةُ مَحَالَةُ مَحَالَةُ مَحَالَ مَعَالَ المَحَالَ مَحَالَ المُحَالَقَ مَحَالَ مَحَالُ مَعَالَ المُحَالِحَالِ مُحَالَحَالِ مُحَالِحَالِ مَحَالَ المُحَالَ المُحَالَ المُحَالَ المُحَالِ المُحَالَ المُحَالِ المُحَالَ المُحَالَ مَحَالَ مَحَالَ مَحَالَ مَحَالَ مَحَالَ مَحَالَ مَحَالُ مُحَالُ مَحَالُ مُحَالَ مَحَالَ مَحَالَ مَحَالَ مُحَالَ مَحَالَ مَحَالَ مَحَالَ مَحَالَ مَحَالَةُ مَحَالَ مَحَالِ مَحَالَ مَحَالَ مَحَالَ مَحَالُ مَحَالَ مَحَالَ مَحَالُ مَحَالَ مَحَالِ مَحَالَ مَحَالُ مَحَالُ مَحَالُ م محالي محمالِ محمالِ محمالِ محمالَةُ محمالَةُ محمالِ محمالَةُ محمالَةُ محمالَةُ محمالَةُ محمالَةُ مَحمالَ محمالُ محمالِ محمالِ محمالِ محمالِ محمالِ محمالِ محمالِ محمالِ محمالَةُ محمالَ محمالِ محمالِ محمالِ محمالَ محمالِ محمالَ محمالُ

à^Á •^å kaaj å Á(æaj cæaj ^å Áaj Á*[[å Á, [¦\ā) * Á&[}åãaā]}ÈÁOE||Á*æ ^ć Áa^çã& • Á*@* |å Áa^ āj•]^&c^å Á&æ /~~||^ Áace /A*æ of &æaaj ^ Át ¦Á*ã • āj * Át ¦Áa¦[\^} Á&[{][}^} œ EÁT ã* āj * É&a¦[\^} Ê [¦Á½, [¦} Áac {• Át `• of &^ Á^]]æ& ^å Áace Å} & A f á Å a ` &^ Ác@ Á, [• a āa ājāc Át ~Áaj b' ¦^ Át ¦Áa ^æc@ ~{[{Ác@[]} A fa b / & œ EA} cæ) * |^{{ ^} 654, [Åa] æa ^ Á&[} cæ & d É fo it = 0

Ù@ÒÁÜU VŒÜŸ

AWARNING

U]^¦æaāį}ÂÛ^&cāį}Á+HËJ





<u>+'%HfUWfcf`DfY!CdYfUhjcb`=bgdYWfjcb#GYfj]Wf</u>

Ü^_^\Á[Á@Á:bæ&d[¦Á]^\æ[|q,Á;æ]`æ‡Á[Á}•`¦^Áæ &[{]|^c^Á]!^E]]^!æa[]}ÁBj•]^&a[]}Åæ]åÁ:&@å`|^å •^!çã&^ÁārÁ]^!-[!{ ^åÁæ&&[|å∄]*Ád[Ác@ {æ]`-æ&c`!^!qÁ^&[{ { ^}åææ4]}•ĚÁ/@Á[|[],∄]* æ^A[{ ^A[.-Ás@Ásc^{ • As@æA^``ã^Asaa]^Á-^!çã&^ æ}åÆ]]^&a[} K

- ´ Vãi^Á&[}åãããį}ĐæãiÁj¦^∙∙`¦^
- ´´Y@^^|Á́`*Áà[|œÁ
- ‴Ùc^^¦aj*Ájaj∖æ*^
- ″ ÚVUÁ @a∿∣åÁ

CD9F5HCB

- ‴ ÙT XÁ:ã∄}Áã⊮Á&∥^æ)Áæ)åÁçãrãã|^
- ‴ V¦æ&q[¦qıÁða*@∞aÁseh^Á&qh^æ)aÁ¥}&cā[}æ‡
- ‴ V¦æ&q[¦Á(^æ¢&a^|o&a Á§)Á{[[åÁ&[}åããa[}Á
- ″ V¦æ&q{¦ÂÜŲŲ́ÙÁ≆,Á§,Á*[[åÁ&[}åããā[}
- ´ÜUÚÙÁãa Á§, Ác@∘Áæãa ^åÁ,[•ãaãa]}
- ‴Þ[Ád:æ&d[¦Á[āļÁ^æ)•Á
- Űæåãæe[¦Á¦^^Áį́,~Áå^à¦ãrÁ
- Ó}*ã;^Á;ã,Á^ç^|Áæ;)åÁ&[}åããã;}
- Ò}*āj^Á&[[|æ);o4{^ç^|Áæ);åÁ&[}åãaã[}Á
- Ú[, ^¦Áa¦æà^Á¦˘ãaÁ́^ç^|Á
- ÚĹĹŶĸŀŔœ^ŀą*ÁŀĭâaĂŶç^|Á
- ″ Ø ^ |Á&[} åãāā[} Áæ] åÁ(^ ç^ |Á
- ´ Ù ~-a&a^}o4, `à¦a&aeaa[} ÁseeÁse|A,`à^A,[a];o•
- Ó OE∄Áa‡c^¦Á&[}åãa∄}ÅÉOPS-Ü-0030
- Q•] ^&oÁ { [^ ^ | Á à |æå^• Á æ) å Á @eda , æð Á -{ | Á || [^ } ^• Á æ) å
 ^¢&^• ãç^ Á , ^æEAT æ ^ Á ` | ^ Áœ Á [, ^ | Áã Á ^ &` | ^ | Áa|[& ^å ´]
 à^-{ | ^ Á&: æ, |ā] * Áa^} ^ æ@á (h ć œeeó @ Á (^ & @ea) ææ4 kiæç ^ | Á[& Áã
 ^} * æ ^ åEAÜ ^] |æ&^ Á åæ (æ * ^ åEA , [| } EAæ) å Á { ã ā * Á \ } ãç^• Áæ
 &[{] | ^ c^ Á ^ o Á[Á æ] œa] Á [, ^ | Áaæ] & & È
- "Ü^{ [ç^ Áæ) ´Á* |æ• Á[¦Á[c@ ¦Áå^à|ã Á, @æ@á{ æ Áà^Á, læ]]^å æ[` } åÁ@ Á] ā å|^È





Ù@ÒÁÜU VŒÜŸ

U]^¦æqāį}ÂÛ^&qāį}ÁHËF€

 L/\fai å að ædi/ Ag •] ^ & ك م م طا الإ [çā) * Aj æd o A[¦ A › æd Aæ) å A^] | عدى A. @ } A & • • æd Á á oð kæd | A [[çâ) * Aj æd o EÁKS[[\ Á[[• ^ Áæd o'] | عدى A › [eK]] | عدى A › [eK]] A & • • æd Á á oð kæd o E æd à A · ¦ çã A · ¦ çã A / j æd o EÁKS[[\ Á[[• ^ Áæd o'] / i e É []] [¦ Ási | (\ ^) A / æd o E æd à / A · à ´ Á ¦ Á[[• ^ Áãoā] * • EÁKT æd ^ Á ` ¦ ^ Ázel | Á] ā • Áœd o aeccast @ A · Á@ ed à , æd · EÁKV / i ǎ ` • Áð b` | ^ Á í æd / & & ` i ^ Ázel | Á] ā • Áœd o aeccast @ A · Áð Á / [a / EÁKV / i ǎ ` • Áð b` | ^ Á í æd / & & ` i ^ Ázel | Á] [· Á] æð o EÁKS { aster a / A · A · i / A · i EÁKV / i ǎ ` • Áð b` | ^ Á í æd / EÁKV / i ǎ · i ^ A · i /





V@A[]^!æt[!qrA[ag) ǎ ad Aag) å Ar æ^ć Árā} • Áæ-ā¢^åA[} c@Á] ãú%t[} cæðj Áti[][!cæ) óÁg • d` &cā] • Aj } Áx@ Ár æ^ æ) å Aj ![]^!Á • ^ Aj - Áx@ Ár č ā] { ^} cĚÁT æðj cæðj Áx@ • ^ ā] [!cæ) óÁr æ^ć Á^æč !^• Aj } Áx@ Áti[] /^{ } oÁg Á [[å &[} å ãtā] } Áti Ár} • `!^ Áx@ Áti - [{ ætā] } Áti Áxæ;æðjæði /^ Áti c@ Aj] ^!æti[!Átte/ktā] ^• È

´ Ò}•`¦^Áæq|Á;æ^ć Á;ã}•Áæd^Á§jÁ;|æ&^Áæg)åÁ(^*ãa|^È Ü^]|æ&^Á {ã•ã}*ÉAåæ{;æ*åÉAæg)åÁ§i|^*ãa|^ å^&憕ÉÁOPS-U-0011_A



NOTE: The mower Operator's Manual and affixed Decals contain important instructions on the safe and proper use of the mower. Maintain these important safety features on the mower in good condition to ensure the information is available to the operator at all times.

ØUCE OACEJUOT OSY

- ″ Q•]^&o%&[}åããą]}Áį́-Áį[č];cāj*Á;ba∉^Á;^|å{^}cÈ
- ″ Q•]^&o/&[}åããį}Ăį́~Á¦æį{^Á0=•^{`à|`È



ÙØÖÒÁÜU∨ŒÜŸ

U]^¦æaāį}ÂÛ^&cāį}ÅHËF

PYOUCENSQUASCO OACO UUOOVQU Þ

- [~] Ô@&\Á -{¦Á @妿`|a&Á |^æ\•Á æ\[}*Á @\•^•Ê &`|ā]å^\•Áæ)åÁãcā]*•È`=ADCFH5BH4ÁÖUÁÞUV `•^Á`[`¦Á@æ)å•Á{[Á&@&\Á{¦Á[āÁ\^æ+•ÈÁW•^Áæ]å*&^Á[-Á@æçîÁ]æ]^¦Á[iÁ&æååa[æåÅ{[Á&@&\Á[¦ @妿`|a&A{i,āÁ(^æ+•ÈÁ\
- ´___Q•]^&cÁx@Á&[}åããã[}Á[-Áx@Açaaçç^Á;^|å{^}dÈ
- Ó}•`¦^Áãcāj*ÁšrÁj¦[]^¦|^Á&[}}^&c^å
- (, Q,•]^&oÁ&[}åããą]}Áį́,~Áà`•@äj*•ĖÁÁÓPS-R-0100_A

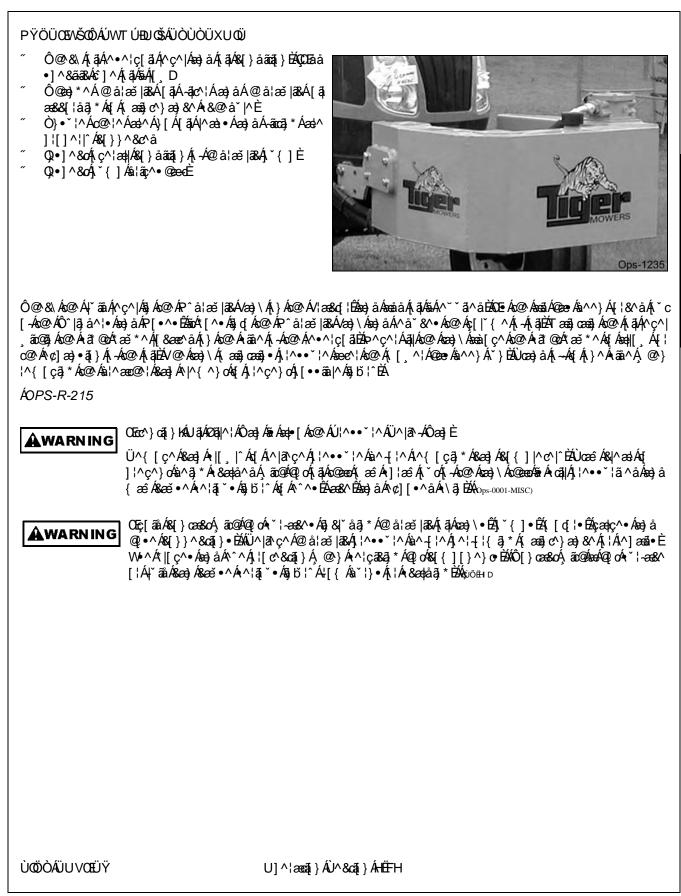







Ŭ@ŎÁIJU VŒÜŸ

U]^¦æqāį}ÂÛ^&cāį}ÁHËFG



CD9F5HCB

ŰU VOEÜŸÁRÒOEÖÁQÞÙÚÒÔVQJÞ



‴ Q•]^&oÁv@Á&[}åãāā[}Á(ÁsàA&\Á\ãàÁ@[^•Áæ)åÁ@æåå,æhĚOPS-R-216

AWARN IN G

O[A][O], ``O^@ea) å • A[| A^^ O^ } å ^ | A[[` ^| Aå ^ &\ • EXO] æå ^ AO[} ææ&o%&ea) A^ • ` | c āj Ár ^ | ā[` • Áāj b` | ^ Á[| Á^ ç^ } Áå ^ ææ@eXÁU æê Áæç æê Á` } cājÁæ‡|Á[[cā[} Á@eæ Ár d[]] ^ å æ) å Ás@ Áå ^ &\ • Áæ^ Ár ^ &` | ^| Áa|[&\ ^ å Ấ] EXÁşiö tieud

A DANGER

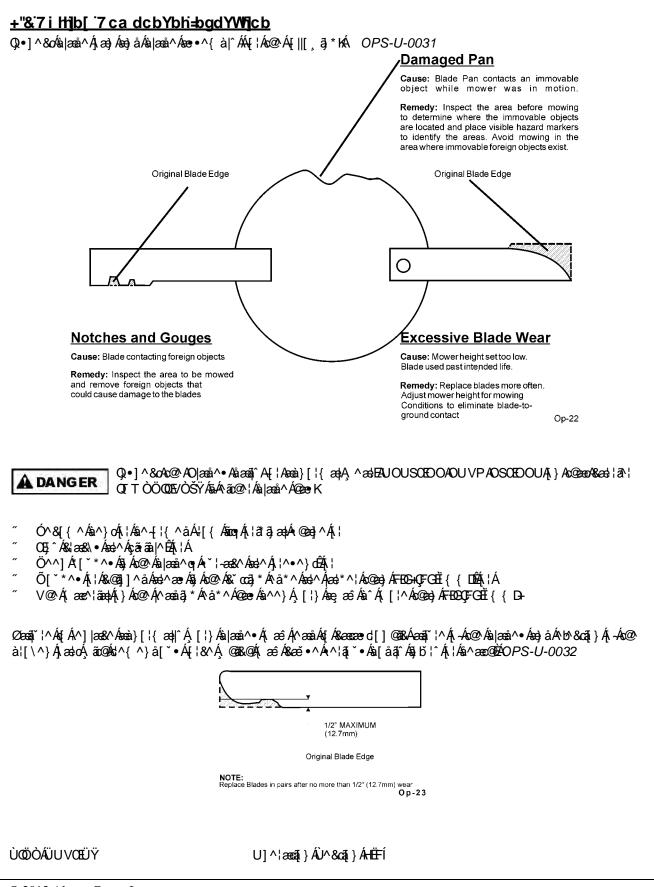
Ö[A][A]: A]@ee)å•A[¦A^^A]å^¦A[[,^¦Aå^&\+EO]æå^AÖ[}œæ&A&e]; ājÁ{^¦ā[`•Áa]b`¦^Á[¦Á^ç^}Áå^æe@eAUæêÁæç æêÁ`}cājÁæe|Á{[[cā[}Á@ee/Á(c[]]^å æ)åÁv@^Áå^&\+Áæ4^Á^&`¦^|^Áa][&\^åA]EÁ&juzőssz



Ù@ÖÒÁÜU∨ŒÜŸ

U]^¦æaā[}ÂÛ^&cā[}ÅHËFI

CD9F5HCB



CD9F5HCB

<u>+"`6`UXY`6c`hi=bgdYWF]cb</u>

Q,•]^&oÁÓ|æå^ÁÓ[|oÁ₽^æåÁåæaĵîÁ[¦Á,^æłÁæÁ[||[,^åK

Excessive Blade Bolt Wear

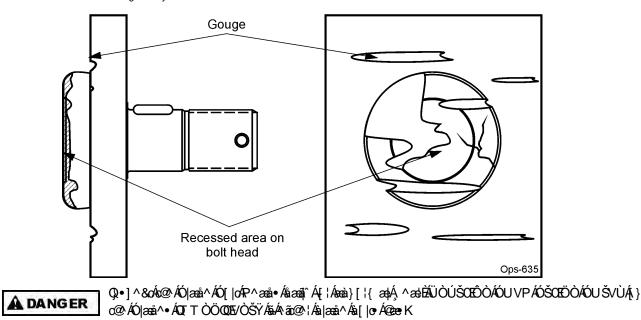
Cause: Blade Bolt contacts a foreign or solid object while Blade is in motion.

Remedy: Inspect the area before mowing to determine where the foreign objects are located and place visible hazard markers to identify the areas where immovable foreign objects exist, and avoid hitting the objects.

Notches and Gouges

Cause: Blade Bolt contacting foreign objects.

Remedy: Inspect area to be mowed and remove foreign objects that could cause damage to the blade bolt.



- ‴Xãrãa|^Á&¦æ&∖∙Á(¦Á
- ‴ QÁc@ Á^&^∙•^åÁcd^æA,} Áà|æå^Áà[|dáarÁ,[¦}A,~Á,¦Á
- ″ Q4Ó|æå^ÁÓ[|cÁ@æÁ*[`*^•Á;¦Á&@]]^åÁæAæÈ

 $\begin{array}{l} & \left(\frac{1}{2} \right) \\ & \left($

5 k UngʻfYd`UWY'6 `UXY'6 c`lgʻk]l\ 'bYk 'Vc`lgʻk \ YbYj Yf`fYd`UWJb['l\ Y'6`UXYg"ÁOPS-U-0037

Ŭ@ÔÁÜU VŒÜŸ

CD9F5HCB

Tractor PRE-OPERATION Inspection



Mower ID#_____

Date:

Make _____

____ Shift _____

CD9F5HCB

6 YZcfY WcbXi Wijb['h Y]bgdYWijcbža U_Y gi fY h Y hfUWicf Yb[]bY]g cZZ U``fcHuijcb AWARNING \UgʻghcddYX'UbX'h\Y'hfUWrcf`]g`]b`dUf_'k]h\'h\Y`dUf_]b[`VfU_Y`Yb[U[YX''AU_Y`gifY h\Y`ackYf`]g`fYgh]b[`cb`h\Y`[fcibX`cf`gYWifY`m'V`cW_YX`id`UbX`U``\mXfUi`]W dfYggi fY`\ Ug`VYYb`fY`]Yj YX"

Item	Condition at Start of Shift	Specific Comments if not O.K.
The flashing lights function properly		
The SMV Sign is clean and visible		
The tires are in good condition with proper pressure		
The wheel lug bolts are tight		
The tractor brakes are in good condition		
The steering linkage is in good condition		
There are no visible oil leaks		
The hydraulic controls function properly		
The ROPS or ROBS Cab is in good condition		
The seatbelt is in place and in good condition		
The 3-point hitch is in good condition		
The drawbar pins are securely in place		
The PTO master shield is in place		
The engine oil level is full		
The brake fluid level is full		
The power steering fluid level is full		
The fuel level is adequate		
The engine coolant fluid level is full		
The radiator is free of debris		
The air filter is in good condition		

Operator's Signature:

DO NOT OPERATE an UNSAFE TRACTOR or MOWER

<u>V@āÁQ•]^&dā}}ÁZ[:{ Á; æ`Áà^Á;^^|^Áå`]|3&æe^åÁ;¦Á*¢dæÁ§[]ã*•È</u>

Ù@̈́ÒÁ̈́UVŒÜŸ

U]^¦æaā[}ÂÛ^&cā[}ÅHËFÏ

Side Rotary Mower PRE-OPERATION Ins	spection
-------------------------------------	----------



Mower ID#_____ Make _____



Date:

Shift _

AWARNING

6 YZcfY WcbXi Wijb['h Y]bgdYWijcbža U_Y gi fY h Y hfUWicf Yb[]bY]g cZZ U``fcHUijcb \UgʻghcddYX`UbX`h\Y`hfUWrcf`]g`]b`dUf_`k]h\`h\Y`dUf_]b[`VfU_Y`Yb[U[YX"AU_Y`gifY h\Y`ackYf`]g`fYgh]b[`cb`h\Y`[fcibX`cf`gYWffY`m'V`cW_YX`id`UbX`U``\mXfUi`]W dfYggi fY`\ Ug`VYYb`fY`]Yj YX"

Table 1:

Item	Condition at Start of Shift	Specific Comments if not O.K.
The Operator's Manual is in the tractor		
All safety decals are in place and legible		
The hydraulic cylinders pins are tight		
There are no leaking or damaged hoses		
The mower deck is clear of cut grass and debris		
Chain guards/deflectors are in place & in good		
Blade carrier retaining nut is tight		
Blades are not chipped, cracked or bent		
Blade bolts are tight		
Wheel lug nuts are tight		
Transport locks are in good condition		

Operator's Signature:

DO NOT OPERATE an UNSAFE TRACTOR or MOWER

Ŭ@ÔÁÜU VŒÜŸ

U]^¦æeāį}ÂÛ^&cāį}ÁHËFÌ

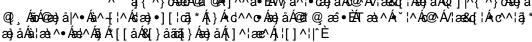
DRIVING THE TRACTOR AND IMPLEMENT

Ùæ^Átæst[¦Átæ)•][¦dÁ^˘ă^•Á@Ą́]^¦æt[¦Á][••^••ÁœÁ@Į'[`*@Á}[, |^å*^Ą́, ÁœĄ́([å^|Áa^ā)*Ą́,]^¦æt*åÁæ)å]¦^&æčqī}•Át[Áæa^Á, @ap^Ás¦āçā)*Á, ão@ásej Áseccæs@åÁtī]|^{ ^}dĚÒ}•`¦^Ás@Átæstd[¦Áœe Ás@Ásæa]æsäĉÁt[Áœa)å|^Ác@ _^ã @Ą́, Ác@Atī]|^{ ^}ofæjåÁs@Átæstd[¦Á]^¦æetā]*Ás[}d[|•Áset^ÁroÁ[¦Áræ^Átæ)•][¦dĚÁM[Ár}•`¦^Áræ^ĉÁ;@ap^ å¦āçā]*Ás@Átæstd[¦Ájãs@ásej Áseccæs&@åÁtī]]^{ ^}dĚÁ^çã, Ás@Át[|[,ā]*ĚÁOPS-U-0012

ADANGER

$$\begin{split} & \models^c^{A} A^{*} \\ & A$$

كَلَّكُوْلَا مَعْنَى اللَّهُ اللَّهُ الْمُعَانَ الْمُعْلَى الْمُعْمَانِ الْمُرْكَبَ الْمُعْطَى الْمُنْ الْمُعْ المُعْنَى اللَّهُ اللَّهُ اللَّهُ اللَّهُ اللَّهُ اللَّهُ اللَّهُ عَلَي اللَّهُ اللَّهُ اللَّهُ اللَّهُ عَلَي اللَّ اللَّهُ اللَّهُ عَلَي الل اللَّهُ عَلَي اللَّ المُعَانِ اللَّهُ عَلَي اللُّهُ عَلَي اللَّهُ عَلَي الْ اللَّهُ عَلَي اللَّ عَلَي اللَّهُ عَلَي اللَّ



Ó^-{¦^Ád;æ}•][¦@}*Ás@ÁV¦æ&d{¦Áæ}åÁQ]|^{{ ^}dÉå^♂¦{ 3}^Ác@Á;¦[]^¦Ád;æ}•][¦ó4;]^^å•Á{{ ¦ ^[`Áæ}åÁs@Á*``3]{ ^}dÉÁT æ}^Á`¦^Á[`Áœàãå^Áà^Á@Á{µ[[,3]*Á`|^•K

V•oka@A``āļ{ ^}okaeka: [[, A] ^^å/Aş Ač :]•ÈMQ & Aœ ^ Aœ A] ^^åA; @ Ac@[`*@ Ac@Ač :] A; } [^ Aee <! ^[`Aŝ^c':{ā}^Ac@exAc@A``ā]{ ^}okae; Aŝ^A;]^!æc^å/Aee Ac@Ac@a*@? a) åA^å` &^A[`!A]^^åA; @} Ac`!}ā; A`@ee] [^At[A,!^c,} oka@Ac!&ae (!As) åAt[] |^{ ^}okae, a) åA^å` &^A[`!A]^^åA; @} Ac`!}ā; A`@ee] [^At[A,!^c,} oka@Ac!&ae (!As) åAt[] |^{ ^}okae, a) åA^å` &^A[`!A]^^åA; @} Ac`!}ā; A`@ee] [^At[A,!^c,} oka@Ac!&ae (!As) åAt[] A; A`&A a) åA^å` &^A[`!A]^^åA; A`&A a) åA^å` &^A[`!A]^^åA; A`&A a) åA^a; A[`:A] A^åA; A`&A a) åA; A`A a) âA; A`A a)

U}|^Ád;aa)•][¦AÁc@^Á/¦æ&d[¦Áea)åÁQ;]|^{ ^}o%aao/ko@^Á;]^^å•Á;@3&@4ea+[[, Á[`Áq[Á,¦[]^¦|^Á&[}d[| c@^Á``ā]{ ^}dÈ

Ó^káeg æl^Át,-Áv@ Át]^¦ææið,*Á&t]}åãaāt] •ĚÖ[Á;[ơÁt]^¦ææ^Áx@ Á/¦æ&st[¦Á ão@Á ^æs Át¦Áæĕ |c´Ásikæ ^• [¦Á,[¦}Ásā^•ĚÁY @}At]^¦ææið,*Ás[,}ÁscA@atlÁt¦Át]}Á,^ơÁt¦Áæaið,Á|æ&stÁkæð,æða Átiæ-æiðaiæið, ðj&i^æe^•kát•^Ár¢cd^{ ^Áscæh^áseð,åáh^å*&^Á[`¦Á]^^åĚÁÁY @}At]^!ææið,ákææið,ákææið,ákææið,ákææið,ákææið,ákææið, c@ Á/¦æ&st[¦qrÁtæ:@dy*Á;æ}ð;átá*@eráseð,åáh^å*&^A[`¦Á]^^åĚÁÁO^Áæ;æh^Át,-Ástææið,áset[`}åA[` æð;åÁ;ææ&@Atj`oÁt¦¦Ác@ Át;c@¦Á*`ĚÁÁAtj©



CD9F5H+CB



Ŭ@ŎÁIJU VŒÜŸ

U]^¦æaāį}ÂÛ^&cāį}ÅHËFJ

+"('GhUfh]b['h Y'HfUWhcf



+') '6 fU Y'UbX'8]ZZYf YbhjU'@:W'GYhtjb[_

CĘ, zê•Áŝā*^}* zē*^Ás@Astzszd[¦Áŝā-^¦^}cãe‡Á[&\Á @} c`¦}ā]*ĚAY @}Á^}* zē*^åÁs@Astā-^¦^}cãe‡Á[&\Å ā]]¦^ç^}c^{}i{4ā} zőAs@Astzszd[¦Á![{ Áz`¦}ā]*EÖ`¦ā]* }[¦{ zēAstai * Ás[}åzā]}•ÉÄ[8\ā]*Ác@Astai -^\^}cze‡]¦[çãa^•Á,[Ás^}^-zőAst]åAst@[`|åÁ,[cAst^As-^àÈÁ



OPS-U- 0013

U]^¦æqāį}ÂÛ^&cāį}ÁHËG€

CD9F5HCB

© 2014 Alamo Group Inc.

ŮØÔÁIJU VOEÜŸ

<u>+'**`8f]j]b[`h\Y`HfUWfcf`UbX`=ad`YaYbh</u>

Ú^¦-{; {{ Áč }} • Á ãu@Áx@ Átæ&d; |Áæ) å Á }ão ÁxæA |[, Á] ^^å • Át Áå^ơ\{ ā) ^ ÁQ, Ác@ Átæ&d; |Á ãu@Áz) Áxææ&@ å Áa |æå^Á; | ;æì ^ Áœe) å |^• ÁxÆáč |} ÈÁÖ ^ ơ. {{ ā} ^ Áx@ Á æ^ Á] ^^å Át [Á æāj æaā) Áj ![] ^ ! Á&[} d[|Á; Áx@ Átæ&d; !Á @ } Á; æà ā; *Áč !}• È Y @ } Áč !} ā] * Á ãu@ÁxæAt[, ^å Át] |^{ ^} dÉx@ Á; ç^ !æ||Á; [!\ā] * Á^} * c@A; Áx@ Á'} ãxÆa Áā; &! ^æ ^å ÈÁOEH[[, Áxæå å ãaā; }æ &|^ææ að &^ Át !Á@ Á }ão Á; @ } Áč !} ā; *È

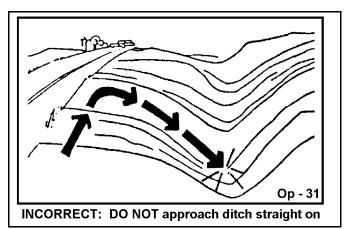
V[Áæç[ãåÁ[ç^\¦č`¦}•É&ilāç^Áx@Atlæ&d[¦Á]ão@Ak8æd^Áæ)åÁæcAræ^Á]^^å•ÉAv]^&ãæ¢|^Á]@}A{j}^¦ææj*Á[ç^¦Á[`*@ *'[`}åÉ&k[[••ā]*Ákião&@•Á[¦Á|[]^•Éæ)åÁč`¦}ā]*Á&[¦}^\•ÉÁV!æ&d[¦Á_@^|Átl^æåÁ]]a&aā]*Á@[`|åÁsı^Áşi&\^æ^å _@}Á[¦\ā]*Á;}Áşi&la]^•Á[¦Á[`*@#:|[`}åÁt[Á^å`&^Áx@Aj[••ãaājāčÁ[Á*áā]]ā]*ÉA

W•^Ár¢d^{ ^ Á&æč qā; } Á; @ } Á;] ^ ¦ææð; * Á; } Ár c^] Á [[] ^• ÈŠS^^] Ár@ Á; æ&q[¦ Á§; ÁæÁ(¸ Ár æð Á; @ } Ár [ð; * Ás[¸ } @a) ÈÄÖU ÞUVÁ&[æ• qá, ¦ Á¦^^Ë; @^| Ás[、 } @a) ÈÄOPS-*U- 0014*

<u>+"+`</u>

Y@}A&[}~{[}C^åA,ãc@kæ;)A§&|3}^A;\Aåãc&@22å[A;[c æ;]]{[æ&@Á;[{ Áæ;)Áæ;*|^Á; @3&@áæ;Á;^\]^}åã&`|æA;[•dæā*@A;}Áæ=Aåæ; æ*^Á; æ:Á;&&`¦È

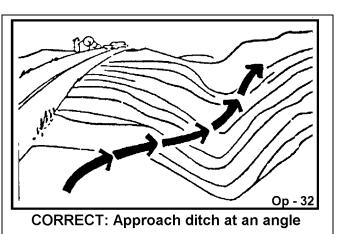
Y@}Á&;[••ā]*Á*`&@¢c\;|æājĒ£k@>Áā[]|^{ ^}oÁ@;*|å à^Á*||^Á[, ^\^åÁ[¦Áæá]([, ^\;Á&^}o^\;Á[, ~Á*;|æçãc Áæ)å æåå^åÁiœàājãcĒ¥OPS-*R-206*



Ŭ@ŎŔIJU VŒIJŸ

CD9F5HCB

 $\begin{array}{c} Y @ \} & A \\ 1 & A \\ 2 & A \\ 2$



<u>"CD9F5H=B; H<9HF57HCF5B8=AD@A9BH</u>

 $\begin{array}{l} \mathsf{H} < 9 \ C \ D9 \ F \ 5 \ \mathsf{H} C \ F \ A \ I \ \mathsf{GH}^{7} \ \mathsf{C A } D \ \mathfrak{G} \ \mathsf{G} \ \mathsf{G}$



Ŭ@ÔÁIJU VŒÜŸ

U]^¦æcāį}ÂÛ^&cāį}ÁHËGG

AWARNING

Ţ æj ^ Açæið ǎ Aţ à blo &or EA+`& @Aser A, ā ^ EA&æaà | ^ EA+[] ^ EA+[+ A&@æað] • EE&æa) Aà ^ &{[{ ^ A+} œa) * | ^ à A5j Ax@ [] ^ | æað] * Áj æð or Áţ -Áx@ Áţ [, ^ | Á@ æaå ĚEÁ+ @ • ^ Ást { • Ást[` | å Áx@} Á , ā] * Áţ ` or ãa ^ Áx@ Á@ ` • ā] * Áser * | ^ æe* | Áç^| [& ãað • Áx@æi) Áx@ Ás | æa* • ĚÁ\L ` & @ÁseA* ãč æað] } Ási Áx ¢ d ^ { ^ | ^ Á@ee ælå [` • Ási) å Áx[` | å Á^• ` | c āj Á ^ | ā] * Áş bǐ | ^ Áţ | Á*ç^ } Ási ^ æa@ĚEÁ\Q •] ^ & Orbe A & cað] * Ási ^ æd ¢ d ^ { ^ | ^ Á@ee ælå [` • Ási) å Áx[` | å Á^• ` | c āj Á ^ | ā] * Ási bǐ | ^ Áţ | Á*ç^ } Ási ^ æa@ĚEÁQ •] ^ & Orbe A & cað * Ási ~ æá+{ i A* ` & @Áţ à blo & or Ás ^ { | ^ A Á] [] ¢ / { [ç^ Ási) ^ Áð ^ Át à blo & Orbe A ã* ĚÁÞ ~ ç^ | Áse|[, Áx@ Á&` cað] * Ási | æå^• Át [Áx[} cæ&ofA ` & @Ási { • È çið tiel D

<u>, '%: cfY][b`8 YVf]g`< UnUfXg</u>

Ó^-{¦^Á;[, ā}*É&;•]^&cóc@ Áeel^æáv[Á; æ\^Á*`¦^ c@:¦^Áeel^Á;[Á;¦^ã}}Á;àb&or Ás@exek@ Á;[, ^¦Á&ael* &[`|å Á@aná;¦Áa^&[{ ^Á*}cæ)*|^åÅ;ãr@ěźÁŰ^^{{ [c^Áee] -{¦^ã}}Á;àb&or Áee}åÅå^à;ãrÈÁGA;àb&or Áeel^Át[[Áa∄ Át !^{ [c^Ê4; æ\Ác@{ Á&|^æe|^Áæ}åÅa^A*`¦^Át[Á;!^c^}c c@ Á;[, ^!Áa]æå^•Á';[{Á&];cæ&cā}*Ás@{ È



CD9F5H+CB

FYa cjY: cfY][bAUhYf]U



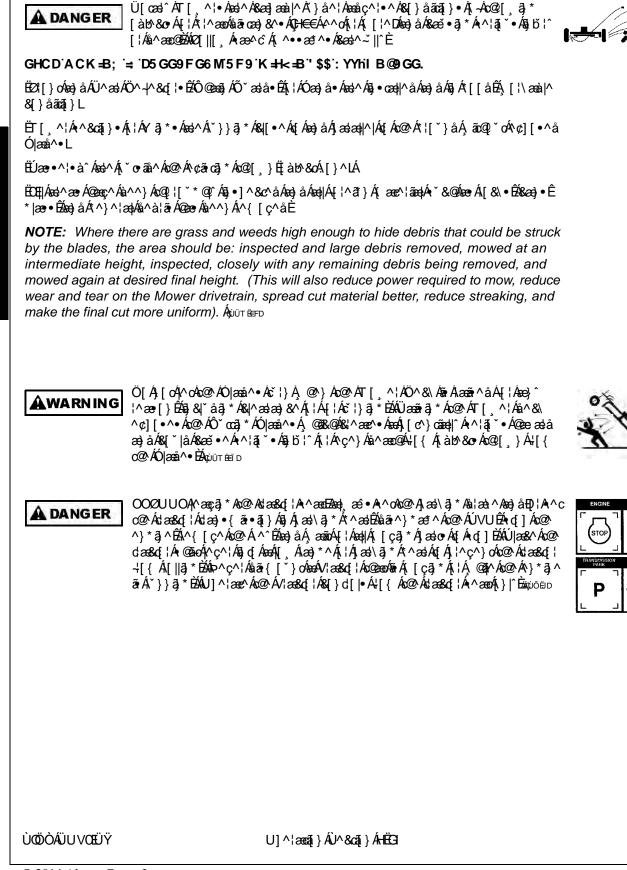
FU]gY`Ack Yf`cj Yf`gc`]X`cV**^yWg**

<u>, "&`6 mgHUbXYfg#DUggYfgVmDfYWUihicbg</u>

QÁxaái^•cæ)å^¦Á&[{ ^•Á, ãc@3, Á+E€Á^^c∱, Ás@ Ástæ&d;¦Á, @4^Ás@ Á; [, ^¦Áa;Áa^ā,*Á;]^¦æe*åÉ4;d;]Ás@ Ástæ&d;¦ÁæA;}&^Ê •d;]Ás@ Á; [, ^¦Áæ)åÁaã|^Ás@ Ástæ&d;¦Á*}*ā,^ÈÁÖ[Á;[cÁ*}*æ*^Ás@ Á;[, ^¦Áæ*æ3,Á}cājÁæ|/ás^•cæ)å^¦•Áæ^Á,^||Á;æ•c c@ Á+E€Á;[c4ásãcæ)&^ÈÁOPS-R-209

Ŭ@ÔÁÜU VŒÜŸ

U]^¦æaāj} ÅÛ^&cāj} ÅHËGH



Ø

STOP

(P)

CD9F5HCB

<u>,"`; fcibX`GdYYX</u>

Õ¦[`}åÁ;]^^åÁ;æÁæ&@@rç^åÁ;átæ)•{ã•ā;}Á*^æA^|^&@a;A];Áæ)åÁ;[óÁ;åœA^}*ā,[óÁ;Åæ],A,[]^!ææ];A,[]^!ææ];A,[]^*A; []^!æe[!Á;æÂ;A^~`ã^åÁ;[Á*¢]^!ä;^}óA;ão@A^ç^!æ4A*^æA;Aæ);*^Ás[{à3;ææ];}•Á;[Á**^c*!{ ∄^Å;@A;A** !æ)*^Á;@a&@4;![çãa^•Á;@A;[]*áæ];}*Á3;&!^æ^Ê5;@A;A*]{ Åæ}ÅA;[{Á;@A;[{Å;@A;[}~!Á;]*Å;Å**]*Å;[Å***]*Å; •^ç^!ãčA;A&`cā];*Á\$[}åãa];*Á3;&!^æ^Ê5;@A;![`}åA;]^^åA;@?`|åA;A&A&A** {æ3;cæ3;Á;@A;'[]^!Á]^^åĚAOPS-R-210



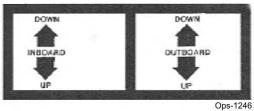
CD9F5HCB

ADANGER

U]^\æ&A@A/\æ&q[\&a}åtD\AQ]|^{ ^} 0&[}d[|•A[\^] A@A~A;[]^\|^A^æ*^å/43,A@A/\æ&q[\A^æ jã@A@A^a~aæAa^|oAa^&`\^|^Áæ*c\}^åÁæ{[`}åÁ[`ÈÁÁQæåç^\c^}o^{c}}o4([ç^{ ^} o4(A@A/\æ&q[\A] Q]|^{ ^} 04(æ á&e ^A^{{}}ia`*/43,b`|^A;\&a*@AA&;D`]

<u>- "CdYfUhjb['h\Y7cblfc``JUjYg'!`G]XY'Acibh</u>

ÚUÙQYQUÞÁÔUÞVÜUŠÁXOBŠXÒÁEÁV@ÁXæqç^ÁasÁ[&æær°åÁq[&æær°åÁq[Ác@Á⮿Á,≦Ác@Áq]^¦æq[¦Áæe∕Áæk[}ç^}ār}óA@⮿áq]}áæ }[}BiææàÁ;}ādEÁV@ÁXæqç^ÁasÁq[&æer°åÁa^@3}åÁc@Á^æåÅjå[,ÁsjÁæé&æàÁ;æ&q[¦EÁ4V@Áxæqç^Áq]^¦ææqĨ}Ág|æer^Áas |[&æer°åÁq;}ás@Á^}å^¦Áq[¦Áç]}BiææàÁ;}ãorÁæjåÁq;}ác@Áq,ãa&@a[¢Áq|¦Á&æàÁ;ãorÈ



ACK9F[·]J5[@]J9[·]CD9F5H-CB

Ù@ÒÁÜU VŒÜŸ

U]^¦æaāį}ÂÛ^&cāį}Á+ËGÍ

<u>ACK9F @= H</u>

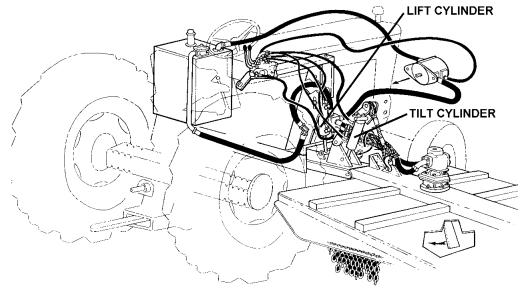
V@:Á@ea)å|^Á,^æ^•ók@:Á&^}c^¦Á;~Ác@:Át;æ&q[¦Ébee&c`æe^•Ác@:ÁŠãaÁÔ^|ā)å^¦ÁçQ;à[æåDÈ

$$\begin{split} & U^{*} ||\mathbf{\hat{g}} * \mathbf{\hat{A}} \otimes \mathbf{\hat{A}}_{\mathbf{c}} a_{\mathbf{c}}^{A} \mathbf{\hat{A}}_{\mathbf{c}} a_{\mathbf{c}}$$

$$\begin{split} & \dot{U} \cdot (\mathbf{a}) * \mathbf{A} \otimes \mathbf{A}_{\mathbf{a}} \\ & \dot{\mathbf{A}} \otimes \mathbf{A}_{\mathbf{A}} \\$$

<u>ACK9F`H⊫@</u>el

V@Á@aa)å|^Áૻ¦c@•oka[Ás@ÁsA}&^}๙¦Á[Ás@Áslæasd[¦Éasescੱæe^•Ás@Á/ājoAÔ^|ājå^¦ÁQU`cà[æå1DÈ Úٽ||āj*Ás@Áşæaç^Á@aa)å|^Áslæas\Éak[¸æååÁs@Á;]^¦æe[¦Éasesč•^•Ás@Á/ājoAÔ^|ājå^¦Ák[Áæaā^Ás@ÁT[¸^¦ÁP^æåÈ QAs@Áœaa)å|^ÁaēÁ^|^æe^åÉas@Áşæaçç^Á;ā|Ásečd[{æasasæa|^Á^č¦}Ák[ÁsA}&\As@Á/ājoAÔ^|ājå^¦Ás[Ák[Á[¸^¦Ás@ÁT[¸^¦ÁP^æåÈ Ú`•@aj*Ás@Áşæaçç^Á@aa)å|^Ák[¦¸æååÉaseçæ6Á+[{Ás@Á;]^¦æe[¦Éasesč•^•Ás@Á/ājoAÔ^|ājå^¦Ás[Ák[Á[¸^¦Ás@ÁT[¸^¦ÁP^æåÈ



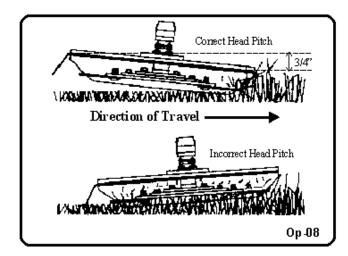
Op-206

<958[·]D+17<

Q&[¦¦^&oA@æåÅjã&@ÁæjåÐp¦Áæ¢ã}{ ^}oÁ&æjÁ&æě•^Áj[[¦Á&čœậ*Áj^¦+[¦{æ}}&^Á§jÁãã^A[œá^Á;[,^¦•È P^æåÁÚã&@Áæ∱Áa^-āj^åÁæeÁ∞Á^|ææãj}•@3jÁ;Á∞ÆÁ'[}oÁjÁ∞ÆÁ;[,^¦¢ÁæÁ{i,ko@Á^æáÅ;Á∞ÆÁ[[,^¦ÉæeÁşã,^åÁ4'[{Á∞ •ãå^ÈÁ/@Áå^•ā^åÁ@æåÁjã&@Á{¦Á∞ÂÚãå^ÁÜ[œá^Á;[,^¦•ÁæÁ{¦Á∞Æá]æå^ÁææÁœÁ4;[}oÁ;Á∞ÆÁ[]oÁ;Á∞ÆÁ[], à^ç ^^}ÁHĐÄæġåÆÄ{[,^¦Á∞æàÁ∞æåA]æå^ÁææÁœÁ^æÈ

Ù@ÒÁIJU VŒÜŸ

U]^¦æaā[}ÂÛ^&cā[}ÅHËGÎ



<u>A95GIF9A9BHC: <958 D+17<</u>

- FÈ ÔW ÁT UY ÒÜÁJ Ø ØÁ OÐ ÖÁ OÐ ŠUY Á ÓŠ OÐ ÒÙÁ /U Á ÙVU Ú Á ÜV OÐ /OÐ Ő

- IÈ Ù{[]Á*}*ā;^È
- ÍÈÚ[•ãā]}Áa¦æå^•Áq], æbåA;{]}óAæ)åÁ'^æbĚT^æ*`¦^Ác@Áåãææ)&^Á;[{Ác@Áa]æå^4Åa]æå^Ádā]•Áq[Ác@A *¦[`}åÊÅjã@Ác@Áa]æå^•Á@æ)*ā]*ÁçæA^•ODĚW•Ác;[Á,^[]}^Áţ[Á,^æ*`¦^ĚÞ[;{æ4Åa;ãe⁄[-Ác@Á&;[ā]a^!•Á;[ā] &æč•^Áājæ&&`;æ*Áţ^æ*`;^{ ^}o^ÉáAc@Á;[}óÆ)åÅ^æ/Å[]óÆ; *A`@ÉCUÁPUVÁOEŠŠUY OEPUVPÒÜÁUÒÜÙUÞÁ/UÁJÚÒÜOEVÒÁ/PÒÁÔUÞVÜUŠÙÁY POŠÒÁT ÒOEÙWÜÒT ÒÞVÙÁOEÜÒÁÓÒOÞÕÁ/OESÒÞÈ
- ÎÈ Ó^}ó/ái|æå^•É/áiæ•É/Áiæ}•É/Áiæ}•É/Ái¦Á/[[•^Á/ái[/orÁ;ā/lÁiæa^A/ái^æ•`¦^{ ^}orÁ`•^|^••È

5 @; BA9BH

P^æåÁæ¢ä}{ ^}o%a Áå^-aj^åÁæ•Á©Á^|ææ‡i}•@gjÁ;ÁœÁ&^}o*¦aj^Á;ÁœÁ&[__^!á@Á;[__^!Á§EÁ©Á&^}o*¦aj^Á;ÁœÁsæ4(;lÈV@ å^•ā^åÁæ¢ä}{ ^}o%a Áœæá∞Á∞Ás^}o*¦aj^•Á;ÁœÁsæ4(;lÁæ)åÁ;[__^!Áæ^A,ææ4/]Á{É Á?æ&@A;o@¦È

Tãædðā}{^}óKs[}dāðict+Átákud^æðiði+Háti^Átáku@iA\ãðiAi@tA\ãðiAi@tAjæðiði*ÁtæðiðiaðiAidðiðiAi+Át¦æe+ÁlædðiAiæcc}^å *¦æe+ÁtāÁt[{^cāti^+Át[c4]38\^åÁ]Áti^Ác@A([,^¦Át}Átiě+^i^})díae+^+ÈATãædði}{^}ofsetation ^¢&^+=ãç^Át][,^¦Ás[}+i{]cðti Áti^ÅtaiAimeAit[,^¦Áti à e^i ^})díae+AitiAimeAiti æðiðtiði *ÁtiætÁt[Áto@Átiæsud]¦È

CE##}{^}ơ∱![à|^{ • Á&æ) Á æ #î Ás^Á<?} Ás Á œ) å#; Ás Ás@Á'[}ơ∱!Á^æ4Á; Ás@Á'[}ơ∱!Á^æ4Á; Ás@Á', æ&@3) ^ ĚACE##}Ás@Á'[}óÆ) åÁ^æ [Ás@Á', æ&@3, ^ ĚACE##}Ás@Á'[}óÆ) åÁ^æ4Á***•Á; Ás@Á^æ4Á#A^Æ) åÁ&[{]æ^Átj Ás@Á*æA^A*\ao∱, Ás@Á'[], ^¦ Q; [, ^¦Á@æåÁ^•ø}*Á;}Ás@Á'|[`}åDÈ

Ŭ@ŎÁIJU VŒIJŸ

U]^¦æeaji}ÂÛ^&caji}ÂHËGÏ

à ĐĂÚ*{]ÁārÁ; æàāj*Á,[ãr^ÁEX&@r&\Á;¦Á;à•d*&cāj}Á5jÁ*&cāj}Á6Q;•^ÁsajåÁsæj\Á*&cāj}Ásæ•^{{à|^ÊX&@r&\Ásajä}}{?}{^}cA;~

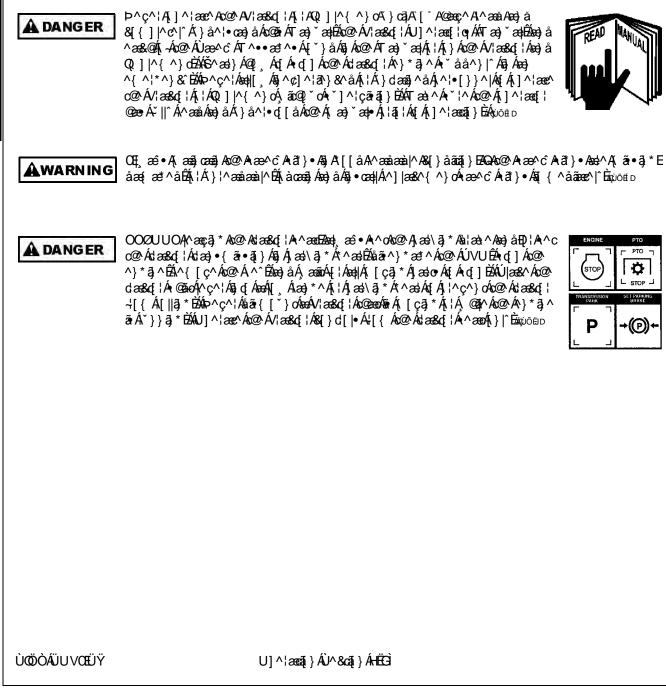
æbŽÒ|^&d;a8ækÁ[|^}[;aã,Áçækç^Á&[^•Á,[oÁ,[¦\ÁË&@&&Á,ã;ą] *ÊÅ,[••ãa|^Áæĕ|c`Á,ãa&@Ã,[••ãa|^Áæĕ|c`Á[|^}[;ãaÈ

& 220^|3jå^\+^ýäjlÁ,[cÁæaā^A22202;•^•Á\[{ Á&^|3jå^\/Ásj&[\\^&cf^á&[}}^&cc^åAt[Áşætç^Áaæ)\É5,`{]Á,[cÁ`]]|3j*Á;3‡È å 220^|3jå^\Aæaā^•Á+|[, |^A22202;•^•Á\[{ Á&^|3jå^\Asj&[\\^&cf^á&]}^&cc^åAt[Áşætç^Áaæ}\E5,[\\Á][\cá^|3*•Á;3}Áşætç^

^ÈÁØ∄@~¦Á^æå●Á§IÁ^å/Æk;ã*&{●ãĉÁ;-Á;ã¦Át;[Á@ã*@ÁÉ4;æãāÁ;}œãjÁ;ã‡Á@?æa®Á`]Ás\^-{¦^Á&@&&\ā;*Áã;dc/¦Á*æ**^ÈÁQÁ*æ**^

- "%6 Uq1WHfci V`Yq\ cchib['; i 1XY'Zcf': 1fqhiGhUfHi d"

¦^æå●Á§iÁ^åÁ^ç^}Áæec^¦Á`}ãxÁsiÁ@idÉko@}}Áãjc^¦Áič•óAsi^Á^]|æ&^åÈ



CD9F5HCB

] `{] Áå¦ãç^∙@æedÈ

àæ)\Á\^oÁ{[[Á{[, ÁËÁ^]|æ&^Áæ•Á^˘˘ã^åÈ

- "& 7 cb/fc``@cWUhjcb`UbX`: i bWhjcbg

V@Ááãa^Á;[,^¦Á@ãt@Á¥arÁ&[}d[||^åÁjão@Áæká;[Á;¦Á@^^Á][[|Áçæqç^ÁæjåÁ¥arÁ&[[¦åãjæeråÁæiA*a@A;}Áàa^(],ÈÁv@ []qāj}æµÁ@^^Á][[|Áçæqç^Áæy|[,●Á[¦Ás@A;]^¦ææāj}Á;ÁæáA^æbA[cæa^Á;[,^¦A;¦Áaãa^Áåãa&@¦ÈGA%o@Á}ãA#a`A``āj]^å jão@ÁæA@^^Á][[|Áçæqç^É&a[A;]c4;]^¦æerÁs@Ás@áaÁ][[|Á@æyå|^Á;}^+●ÁæA/>æbA[cæa^Á;¦Áåãa&@¦Á#a`Á;[`}c*åÈ



Ops-1246

V@ Á^ælÁ, [, ^¦Á@ ā @#a Á&[}d[||^åÁ,ão@ka@ ÁHË][ā,cÁ@aa&@&&[}d[|Á^ç^¦ÈAZ[||[, Ás@ Áaj•d`&caj}•Á{¦Ás@a Á&[}d[|Áaj c@ Ádæ&d[¦Á]^¦æa[¦qnÁ;æaj`ædEZV@ ÁajdA; Ás@ Á^ælÁ, [, ^¦ÁarÁ&[}d[||^åÁ,ão@ás@ Ás@a'åÁ][[|Á;Ás@ ÁãdAşædç^É&æajå &[[¦åājæas^åÁse Á@], }ÁajÁ][ifYCdg!%&{*"

V@:Áāå^Áæ)åÁ^æ4{, [, ^¦A;[•ãā‡;}•A;æ^A;]cā‡;}æ‡|^Áa^Á&[}d[||^åA;ão@ko@eAdæ&d;¦q=Á^{ [c^Á@a¦æĕ|a&A&2;}}^&cā‡}• [¦Áæ4&[{àā}ææ4];A;-Áão4çæ4ç^Áæ)åÁ^{ [c^Á@a¦æĕ|a&•ÈAQA*[Ê&a^c^¦{ā}^Á;@a&@4x]:•ãa‡}}A;A&c@A*ãa^A;¦Á^æ4A;[, ^¦Áæ q[Áa^Á&[}d[||^åAa*A*a&&@A^{ [c^A;c^']È

 $V @ \dot{A} \tilde{a}a^{A}_{i} [, ^{A}_{i} D D D O O \dot{A}_{i} \tilde{a} & @ \tilde{a} A \tilde{b}_{i} \dot{A} & A \tilde{b}_{i} \dot{$

V@ērÁ,æ&@g)^Á,æéÅa^Ár˘ča]]^åÁ,ão@ÁaojÁeč¢añaæá^Á,āļÁe?{]^¦æč¦^Áræč*^É&æjÁe4;]Áræč*^Á,¦Á,ājÁ,¦^••č¦^Áræč*^Ě&Q [ājÁe^{]^¦æč¦^Á^æ&@•ÁQ€€≫ÁQÊ4;4[]Á;[,^¦•Áæ)åÁr^^ÁHfciV`Yg\cch]b[`GYWH]cbÁ{[¦Á;[••ãa|^Á&æč•^•È&S^^] æ)åÁ^^^Á;}Áæ|Áræč*^•Á{[¦Ás]åã8ææāj}∱á,-Á;¦[à|^{{•È

Ŭ@̈́ÒÁ̈UVŒÜŸ

U]^¦æqā[}ÂÛ^&qā[}ÁHËGJ

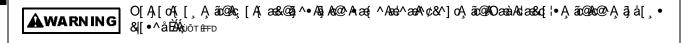
<u>-"`CdYfUh]b[`h\Y`AckYf</u>

U}|^Á{]^¦æe^Ás@A{[__^\A¦[{ Ás@Átæsd[¦Á]^¦æe[¦qnÁ^æeÁ,ão@Ás@Á^æeà^|oÁ^&č'¦^|^Áæe'c^}^åÈÁV@Átæsd[¦Á(`•c à^Áč``ā]]^åÁ,ão@ÁæŰUÚÙÁ§,ÁœÁæã^åÁj[•ãaāj}Át¦ÁæŰUÚÙÁ&æeÈ

 $V @ \dot{A}_{i} [, ^{A}_{i} \dot{A}_{i} A^{A} \bullet \dot{A}_{i} A^{A}_{i} A^$

W}å^¦Á&^¦œæjÁ&[}åãa‡] • ÉÅt¦æ&d; ¦Áaå^• Á; æ∂Á[||Á+[{ ^/t*|æ• • • 4Åt[, }Å; 'c, ^}caj* Á∞@{ Á+[{ /Å*/aj* Á&: c/see/Ac@ • æ; ^Á@?ä @o/see Áx@ Á*`¦|[`}åāj* Áse/æÉÁY @} Áx@ai Á; &&` ¦• ÉÅ\å` &^Áx@ Át¦æ&d; !Á*¦[`}åÁ] ^^åÅ; @≱^Á; ææj œæj āj* c@ Á;] ^¦ææj * Á] ^^åA; -Áx@ Á; [, ^¦ÉÁxDEA|[, ^¦Á+|[`}åÁ] ^^åÁ; äl/, ^\{ ãa/*¦æ• • • Át[Áse/Ac@ Át}æe o/sec ãed; A*] ^ åÅ; às ás å à^Ás: dÉÁ/æs āj* Áse/, æd ñæd/&: c/sej * Á:@ / så å* & cáj * Á:@ / så å* & cás ás á à ^Ás: dÉÁ/æs āj* Áse/, æd ñæd/&: c/sej * Á:@ / så å* & cáj * Á; -Át æ; /Á; æ? /Á; æ? A*; e Áse/*[Á@]] Á; [å

Cēç[ãā Á; [, 引 * Á5jÁc@·Á^ç^\•^Áå ā^&cā;}Á, @ }Á, [••āà|^ÈÁQ;Á āč ædā;}•Á, @ \^Ác@·Á; [, ^ \Á; `•oÁà^Áæ&&\^àÁq æ&&^••Áæ'^æ•Áq[Áà^Á&`dÊ4; æà^Á*`\^Ác@-\^Áæd^Á;[Áj^\•[}•Á;\Á;c@ \Á;[^ã;}Áå^à\ā*Áa^@3;åÁc@ Á;[, ^\Áà^-{\^ { [, 引 * Á5jÁ^ç^\•^ÈÁY @ }Á;[, 引 * Á5jÁ^ç^\•^Ê4;]^\æe^Ác@ Átæ&q[\Áæ);åÁ;[, ^\ÁæÁæÁ(^å`&^àÁ*\[`}åÁ]^^åÁq ^}•`\^Ádæ&q[\Áæ);åÁ;[, ^\Á&[}d[|Áa;Á;æn3jcæn3j^åÈÁ(OPS-R-211)



▲WARNING
T[, 4] / 4] AS[} åãā] > 4, @ | ^ A[` A@eç^AS|^ æ Aşçã ââ âāî A], As æ | â @A, | A, ã @Asså^` ` æ^ Assb cã aB âæ | a @a] * ÈAp ^ c, | Á[, Á] Ás æ | ^ A - ^ Áse As cã aB âæ | a @a] * ÈAp ^ c, | Á[, Á] Ás æ | ^ A - ^ Áse As cã aB âæ | a @a] * ÈAp ^ c, | Á[, Á] Ás æ | ^ A - ^ Áse As cã aB âæ | a @a] * ÈAp ^ c, | Á[, Á] Ás æ | ^ A - ^ Áse As cã aB âæ | a @a] * ÈAp ^ c, | Á[, Á] Ás æ | ^ A - ^ Áse As cã aB âæ | ^ A - ^ Áse a As câ aB âæ | a @a] * ÈAp ^ c, | Á[, Á] Ás æ | ^ A - ^ Áse As câ aB âæ | A - ^ Áse As câ aB âæ | A - ^ Áse As câ aB âæ | A - ^ Áse As câ aB âæ | A - ^ Áse As câ aB a a - A - ^ Áse As câ aB a a - A - ^ Áse As câ aB a a - A - ^ Áse As câ aB a - A - ^ Áse As câ aB a a - A - ^ Áse As câ aB a - A - ^ Áse As câ aB a - A - ^ Áse As câ aB a - A - ^ Áse As câ aB a - A - ^ Áse As câ aB a a - A - ^ Áse As câ aB a - A - ^ Áse As câ aB a - A - ^ Áse As câ As ca - A - ^ Áse As câ As a - A - ^ Áse As câ As a - A - ^ Áse As câ As a - A - ^ Áse As câ As a - A - ^ Áse As câ As a - A - ^ Áse As ca - A - ^ Áse As ca - A - ^ Áse As ca - A - ^ Áse As a - A - ^ Áse As ca - A - ^ Áse As a - ^ As ca - A - ^ Áse As a - ^ As ca - A - ^ Áse As a - ^ As ca - A - ^ Áse - ^ As a - ^ As a



ËÒ``ā] Ás@ Á/¦æ&a[¦Áj ão@ÁseÁāl^Ár¢cāj*`ãr@ ¦Áāj Áse} Áse&&∧•ãa |^Á[&ææāj[}È

ËÖ[Á¤[ơ¼]^¦æe^Áx@∘ÁT[, ^¦Áį}ÁæÁV¦æ&d[¦Á,ãc@Áæ)Á`}å^¦⊹¦æ{ ^Á∿¢@eĕ∙dÈ

ËÖ[ÁÞ[ơÁ{[\^Á¦¦Á@æç,^Áæ);Á[]^}Á¦æ{{^A};^æ}Ás@∘ÁT[, ^¦Áæ);åÁ/¦æ&d[¦È

ËÖ[Á¤[ơ‰:lãç^Á5jq[Áàĭ;l}āj*Áå^àlãrÁ;lÁ;l^•@(^Áàĭ;l}ơÁæ:l^æeÈ

ËÒ}•`¦^Á|ājÁ&|ĭc&@•Áæl^Á;¦[]^¦^Áæåbŏ•c^åÁ{[Á;¦^ç^}c^^}cÁv¢&^••ãç^Á|āj]æ*^Áæ)åÁ;|æe∿Á@ææãj*È

ËÐ^ç^¦Áæqh[[, Á&q]a]]āj*•Á(;¦Á&^à¦ãrÁt[Á&q[||^&cA,^aæi/å¦ãç^|āj^•ÉA;|āj Á&qĭ c&@•ÉAæajàÁ*,^aæià[¢^•È Ú^¦ājåã&æqh]^Á @ A&[[, }Ác@ Á/;æ&q[¦ÁæajåÁT[, ^¦Áæajå/&q]^äj*•Áæajå/&q]]āj*•Áæajå/&q[||^&c^å/&s^à¦ãrÁ;[{ c@ Á[[, ^¦Á&^&\ÈÁquõr⊯co

Ù@ÒÁÜU VŒÜŸ

U]^¦æqāį}ÂÛ^&cāj}ÅĹË€

Ŷ@}Â[œæā}*Ájæoráked^ÁşiÁ;[cāĮ}ÊA\data*^áşiϦ^Á;æâÁ,&&`lášÁ&æčaĮ}ÁşiÁ;[cÁ•^åÁ;lá&æ}*^ ãrÁ;[cÁ\^&[*}ã^åÈAÞ^ç^¦Áæd|[,Áa^•œa)å^¦•Á,ãc@a)Á\$\$*ZYYhi[-Ác@A(æ&@a)^Á;@}Áş []^¦ææā]}ÈAÒ¢d^{ ^A&æd^Ar@[`]åÅa^Áæa^}}Á;@}Á;]^¦ææā}*Áj^ædA[[•^Á;àb%&orÁĔA*`&@Áæ *¦æç^|ÊÅ[&\+Áæ)åÅ&^à!ãrÈAV@•^Á&[}åãaā[}•Á@2*|åÅa^Áæç[ãa^åÈ

V @ Á[cææ];*Ájæto Ájjác®á;Á;æ&@j, ^ Á@eç, Áà^^} Áå^• âl} ^ å Áæ); å Ác• oc å Á[¦Á`**^ å Á • ^ ÈÆP[, ^ ç^¦É&@^ Á&[` |å Áæ `][} Ájj]æ&oÁ;ãc@Á@æçî Á[|ãàÁjàb% &or Ė`&@Áæe Á c^^|Á` æ å Áæ)iþ É&[}&\^c^ Áæà` c(^} or ÉA & ÈÈ&e i * Ác@ { Áj c@[, } ÁæAæký^\^ Á@i @kç^|[&ãc`ÈÞ>ç^¦Áæ|[, Á&` cc`¦Á@æå Áj Á&[}æ&oÁ` & @Ajàb% or È&e i * Ác@ Á&` ccaj * Áæ^æÁ[¦ • `&@Ajàb% or Á;¦aj¦Á{j { Áj} ; Ásæ}Á@|]Á*|aj ajæc^Ác@•^Áj[c^} œædÁ@e æå•È

U}&^Á;}Á[&ææ‡i}ÊÁ[,^\¦Á©A([,^\¦Áå^&\A`|ði@)^Á;aæ\[á@)^Áæà[ç^A&@A(;aæ\¦ãæþÁ;á&^Á&`ŒA[Á©A(;[,^\¦Áå[^•Á;[oÁ@æç^Á; •ædóĭ}å^¦áæ4/[æåĚÓ¦ð]*Á©AÜÚTÁ;Á∞0^Á;æ&q[¦Á]]Á;[ÁFG€€Áæ}åÁ\}*æ*A∞Aá@Aíäå^Á;[,^\¦ĚGÁæÁ^æAí,[,^\¦Áå à^ð]*Á •^åÊæψ|[, Á@ÁÜÚTÁ;Á^č¦}Á(;ÁFG€€Áà^-{¦^Á}}*æ*ð]*Á@Á^æAí,[,^\È

V@Á[cæ¦^Á;[,^\Áå^&\Á:@,*|åÁæd, æ`•Áa^Á&æd;a∿áAæc@\Áxædy}åilæt*^åÁ;}Á@AA\ãaÁ@,^•Á,@}Á;[,ā;*Á;}Á@ *'[`}àÈÖ;æt*āj*Á@A[cæ;^Á;[,^\A@æå+Á&æd;a∿áAæc@\Áxæd;A*æd^{{ ^Arāa^A;}Á@Ad;ædA;ædA; cā^Á,^ædĚQÁæd+[Á&æ*•^Á*¢&^••ãç^Á@;!•^][,^\Á&[}•`{]cā;}Áæd;ååilærcã&æd;^Åa^&i^æ^Aáa`EÖ;æt*āj*Á@ \^ædA;[,^\A&æd;Áæd+[Á&æ*•^Ásæ{æ*^A£;Á@A[æå*ÊÚ]}&^Ac@Af,^&^••ãc`A`\ājAsiAæcæ3j^åAædA&[}dEÖ;æt*āj*Á@ að;åA;[•ãæ1;}A;~Áx@Arāa^A[cæ;^Á;[,^\EÉsoÁ;ājAáa^Aræ*^Á£;Á&æ;\^Áx@A([,^\A@ad;]^A@ad;]&ad;]AsiAædA;[Áæ4;]{d[||ā]*Áx@A@ad; æð;åA;[•ãæ1;}A;~Áx@Arāa^A[cæ;^Á;[,^\EÉsoÁ;ājAáa^Aræ*A£;Á&æ;\^Áx@A([,^\A@ad;G;DAæd;åAsi[Áæ4;]][~ã&a?}A4a;àA;~ &čcāj*È

Y @}Á • ā] * Ás@ Á[æł ^ Ásč œā] * Á@ æåÁ[¦Á:ā { ā] * Á:^^• Áæj åÁ @`à• ÉA/ As@ Á[[^ \'Áæ Á] d c@ { ÈCO[Á, [A[, ^ \ Á@ æå Å] [, ^ \ Á@ æå Å] [} Ååā^ &d^ Á; } d Áæát^^ Á; } d æ^ Aå^• ā } ^ åÁ[Asč of, ão@ Ác@ Á* } å ÉAæj åÁ (ã* •^ Á&æ) Á&æ* •^ Ååæ{ æ* ^ Á[Ác@ Áa|æå^ Áæj å Áæ @e æå[č• Á ãč æā] } Á[¦Ás@ Á;] ^ \æte !È

8 C `BC HÁ • ^ Á^ ¢&^ • āç^ Á{ ¦&^ Á @ } Á [• ãā] }ā] * Á&` cā] * Á@ æå ÁBj d[Á@ æç^ Áa ¦æ) &@ • Á ¦ Á { æ| Á č {] • ÁGG+ åãæ{ ^ c^ ¦DĚÖæ{ æ'^ Á[Á@ Á } ãÁ{ æ Á^• ` |dĚ4QÁas Áa^• cÁ[Á^ cÁc@ Á&` cc^ ¦ Á@ æå Á%bæacÁæç æ +Á |[, |^ ÁæaÁ@ æç^ Á&` ccā] * lý à• È

V@Á,[,^\Á,āļÁ,]^\ævÁ,[\^Á~a&a) d^Án,Át,Át,**@\Á&[}åãaā] • Ása) åÁ ão@Áv••Á,[, ^\ÁSAÁ©A Á) ãç^• Ásd-A A] oÁ @ed]È QÁv@Á,[, ^\ÁsA*ā]•Át[Áçãa|ævÆt[]Áv@Átlæ&d[!É2&@&&\Á[!Ájā^A,ja]]^å/50,Át@A]ājå|^Á,!Åsætæ*AÅ]ãç^• Ě Y@}Á^]|æ&ā]*Á}ãç^• ÉA^]|æ&vÁselA]ãç^• Áão@Á,^,Á}ãç^• Áãç^• Át[A'}*'\Aj![]^\Asaæa)&^A[[Ác@A[],^\Aj]A] çãa!ævĚU/ç^\^Áçãa!æaā]}Ájā[Á^• `|Æ56Å}ãç^• Áãc@Á}^~`æ4Á,^æ4Ásd^Á • ^åÈA2[||[, Ác@A5]•d`&aã}}AábA A UJbhYbUbWY GYWE bÁ&[[•^|^Á,@}Á^]]æ&ā*A}ãç^& Áão@Á*E

A WARNING QÁa^•cæ)å^\•Áæ]]¦[æ&@ý,ãc@a)ÁH∈€Á^^cý,@a^Át[[,^\ÁázAjÁt]^\ææa]}Éáč`\}Át[,^\Á,jã&@ UØØÁat{ { ^åãæev\ÂÆzAj};Êá,^ç^\Á^æç^ÁœÁtæ&dt['Át\Åæt|[, Áa^•cæ)å^\•Át[Áæ]]¦[æ&@ jãc@a)Á\$\$°ZYYhÁt,Ác@Á}ãóA}cajÁæt|Át[[cāt]}Át[])^c/\È

Ŭ@ÔÁÜU VŒÜŸ

U]^¦æaāį}ÂÛ^&cāį}ÁĤËF

CD9F5HCB

Y@}Á^}&[`}c^lāj*Áxxáç^l^Á^cç^l^Á&[}åãaā[}Á;@3&@4&æĕ•^•Áx@^Ád;æ&q[lÁx[Ácæa|É5&ãa^}*æ*^Á([,^lÉ4cæalóAd;æ&q[lÊ |æaā^Áx@^Á([,^lÁ+[{ Áx@:Á&`cEÁÜ@:cÁd;æ&q[lÁ;~Áxe}åÁ5j•]^&cÁx@eÁ([,^lÉ4a|æå^•Áxe)åÁ&ã\Áf[lÁaæ{ æ*^Áx^-{l^ ^}*æ*ā]*Á([,^lÁxe*æ5jÈ

 $\begin{aligned} & (A_{0} = A_{0} + A_{0} +$

5 ZhYf`h\Y`ZjfghXUmicZcdYfUhjcbžU``Vc`hg`g\ci`X'VY`W\YVV_YX`UbX`hj[\hYbYX`gYWifY`mi'V@&A`@``|åAå^Aå[}^]^¦ā[åã&æ‡|^Á{[Á\}•`¦^Áo@Áa[|orÁa[Á,[cÁa^&[{ ^Á[[•^Áæ}åÁ&æ*•^Áaæ{æ*^Á{[Áo@Ádæ4d[¦Á¦¦Á[[,^¦ÉA,Bb'|^Át[Áo@ []^¦æc[¦È

Y @}Â[`Á!^ók@(Á)åA[,Ák@A]åA[,Ákæ4],æ•ÊA|ã @|^Áæai^Ák@ { [, ^|ÁÇƏË +DÁa^-{ |^Áč |}ĝ*ĚÁÞ^ç^|Áæai^Ác@ { [, ^|Á'}cā^|^Á,@A^Ác@Ailæai^•Áke^Áč |}ĝ*ĚÁQÁ@ { [, ^|Á', `•Óka^Áæai^àÁ@ã@|Ác@ajAFG+Á'[{ { / k'[`}å |^ç^|Êbáāi^}*æ!^Ác@Á([, ^|Ákæ)åÁ;æaiA[|Ákæ|/Á[, ^| |[cæaā]}Ác[Á&[{ ^Ác[ÁæA&[{]|^c^Árd]Jáa^-{ |^] |[&^^å]; Át[Áæai^Ac@Á[], ^|ÈAÞOXOÜÁæai^Ác@ { [, ^|Á,@AA@Akalæai^•Áke^Áč |}ĝ*È



OPS-R-212

AWARNING

Ö[A][ơ4/ ơ kô@ AÓ|æå^• Áč¦} Á]@} Á c@ AT[, ^¦AÖ^&\ Á# Á ææ ^åA[¦Áæ}^ ¦^æ•[}ÊÁB&|čâ∄ * Á&|^æaæ) &^A[¦Á[¦Áč¦} ∄]*ÈÁÜæa# ∄]* Á c@ AT[, ^¦Áb^&\ ^¢][•^• Á c@ AÔč cc∄ * ÁÓ|æå^• Á]@38@A&\^æz^• ÁæA,[c*]; ā]*ÉÁÜæa# ∄]* Á c@ AT[, ^¦Áb^&\ æ)å Á&[č]å Á&æč • ^Á~¦ã[č • ÁB;bč¦^ Á;¦Á°ç^} Ába^æc@Á¦[{ Á;àb^&ce Ác@[, } Á¦[{ c@ ÁÓ|æå^• ÈÁçiüt ⊞ D

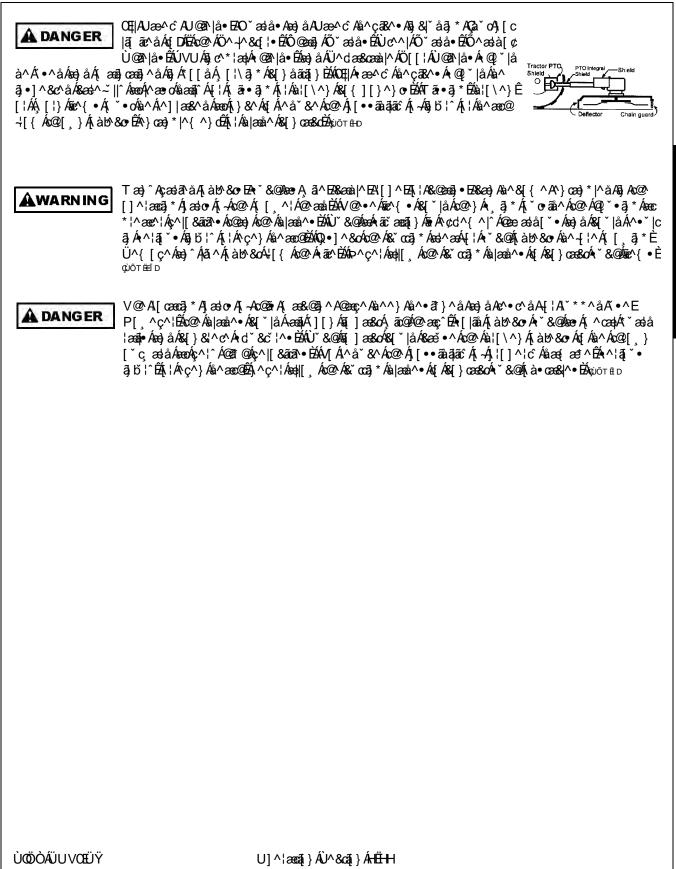


 $\begin{array}{l} \ddot{O}[\dot{A}_{1}[\dot{A}_{1}|\dot{A}_{2}|\dot{a}_{2},\dot{A}_{2}] & \dot{A}_{2}] & \dot{A}_$

Ŭ@ŎÁIJU VŒÜŸ

U]^¦æaāį}ÂÛ^&cāį}ÁĤËHG

CD9F5HCB



CD9F5HCB

<u>- "(`G\ihh]b[`8 ck b`h\Y`=a d`Ya Ybh</u>

 V[Á@ chái] } Ánaccas&@ å Ái [, ^ ¦ Á@ caái ÉÁ ai o chái à ji * Áo@ cháskai á kái á k

CD9F5HCB

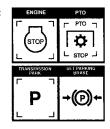
Úæl \ Ác@ Áclæ&c[¦Á[} ÁæÁ^ ç^|Á*`¦-æ&^ÉŹ] |æ&^Ác@ dæ) • { ã• • ā[} Áā] Á] æl \ Á[¦Á] ^`dæ{Áæ] à Áæ]] |^Ác@] æl \ ā] * Áslæa ^ÉÄ[[, ^¦Á@ Áæccæ&@ å Áā[] |^{ ^} ó Át[Ác@ * ![`} åÉA @ ó Ås[, } Á Ś@ ÁN * ā] ^ÉÁ^{ [ç^Ác@ Á ^ É&a] å ; æãó Á[¦Áæ] Á[[cā]} Át[Á&[{ ^ Át[ÁæA&[{] |^c ^ Ár d[] à^-{ ¦^Ár ¢ ánā] * Ás@ Átlæ&d; ¦ÉÁOPS-U-0016





A DANGER

OO2UUOA^æçāj * As@ Ad æ&d الم*معة عنه الم محفول الم*معة عنه الم محفول المحمد c@ Ad æ&d المراجع المراج Ad and Add and Add and Ad and Ad and Add and Ad Ad and Add and Add and Ad and Ad and Ad and Ad and Add Ad and Add and Ad



<u>%\$"8=G7CBB97H=B; H<9ACK9F:FCAH<9HF57HCF</u>

Ó^-{ ¦^Áåãr&{}}^&caj*ÁœÁ{ [, ^¦ÉkœÁ{ [, ^¦Á{ `•Óà^Áåãr^}*æ*^åÁæ)åÁa]æå^Á[cæaā[}ÁædÁœÁ{ [, ^¦Á¢ T [ç^Ác@Á{ [, ^¦Át[Áæ4A^ç^|Árd['æ*^Á[&æaā]}Áæ)åÁ]æ&^Ác@Á{ [, ^¦Á@æåÁt]}ác@Á*'[`}åÈÁkQÁc@Á{ [, ^¦ÁæjÁ[c ¦^•caj*Ár^&`¦^|^Át]}Ác@Á*'[`}åÉAa][&\Ác@Á{ [, ^¦Á`]Ár^&`¦^|^Áa^-{ ¦^Áæac^{ [}Aáar&[}}^&cadárÁ{ [, ^¦ÁæjÁ[{ Ác@ dæ&d{ !È

À DANGER ▷^ç^¦Á•cæ) åÁ[¦Áæ)[[c@¦Á]^¦•[}Áq[Á·cæ) åÁà^ç, ^^}ÁæÁ\`}}ā) *Ádæ&q[¦Áæ) åÁc@^Á([, ^¦ , @}Áåã &[}}^&cā) *Ás@á§ *Ás@Á§]]^{ { ^}c4] { Ás@Ádæ &q[¦È

Ŭ@ŎÁIJU VŒIJŸ

U]^¦æaāj}ÂÛ^&cāj}ÁHËH

MANGER OE, zé • A: @ cAc@ A/: zes.d: : AS([] |^c^|^ As[,] E], |zes.^ Ac@ Acize) • { ži • a]; AS, A; zes. E, as ^ Aci@ Aci@

 I zes.^ a]; As ^ A: zes.^ Asi.^ -[:^ A([` A(; : Asi; ^ [] ^ A*) • ^ Asize:^ {] c A(; Asi; } ^ Asi.^ Asi.^ -[:^ A(; : Asi; ^ [] ^ A*) • ^ Asize:^ {] c A(; Asi; } ^ Asi.^ Asi.^ Asi.^ Asi.^ -[:^ A([` A(; : Asi; ^ [] ^ A*) • ^ Asize:^ {] c A(; Asi; } ^ Asi.^ Asi.^

<u>%%"ACK9F"GHCF5;9</u>

ΦΑ̈́ΕĂ^&[{ { ^}å^åÁs@eecÁ@A´, [, ^¦AʿɛAʿqʿ¦^åÁ,ão@ÁœA´, [, ^¦Ač ||^Á[, ^¦^åÁqí A´',[`}åÁq^ç^|ÈÁQÁs@A´, [, ^¦Aʿɛ •qʿ¦^åÆjÁc@Áæā*^åÁj[•ãā‡}ÈĂ^|^&oÁsÁqŕç^|Áse'^æásejåÅ,jæ&^Åsi[&\•Á}å^¦Ás@A´,[, ^¦Áqí Å,¦^ç^}oÁs@Á´,[, ^¦Á'[{ حطاقًا *ÁÓÔZUÜÒÆsã&[}}^&caj *Ás@Á, [, ^¦Á'; { Ás@Ásiæseq〔¦È

Ú¦[]^¦|^Áj¦^]ælāj*Áæ)åÁv[¦āj*Á@A´,[, ^¦ÁæaÁ@A´}åÁ;ÁœA´æe[}ÆiA&lãa&e4Át[Á;æanjæanjāj*Áñe>Áænj]^ælænj&A æ)åÁt[Á@|]Á*}•`¦^Á^æl•Á;Á&a*]^}åæanj^Á^¦ça&^ÈÁV@Át[|[,āj*Áæl^Á`**^•c*åÁv[¦æt*A´,¦[&^å`¦^•K

- V@Į:[`*@ÇÁ&\^æ), Áæ\|Áå ^à:ã Á[~Áœ) Á([_ ^:Á[] \^ç^} cÁ åæ{ æ* ^Á -;[{ Á :[ccā] * Á * ¦æ• • Á æ) å • cæ) åā] * Á æe^:È
- Š`ála8æe^ÁædļÁ, [, ^lÁt¦^æ ^A, [ā]c Áæd åÁālļÁ, ā |^cc^|•Áæ Aå^a@ā/åÁājÁc@Á, æd c} æd &^Á^&aā]È
- ✓ Vất @c^} Á æ þĺ Ás[|œ Ásē) å Áj āj Át[Ás@ Á^ &[{ { ^} å^å di |``^È
- "
 Üdi !^Aá@ Aí [, ^!Aí Ászá& / ás Éás!^Aí læš Á ás@ á@
 { [, ^!A@ `• ā * Á! cā * Á * ^ & `!^|^Aí } ka |[& Aí !
 æAí ![`} å Árçr |È
- W ^ A;] ! æ Á[č & @ E] Á ? æ (^ | Á @ ! ^ A; ^ & ^ e æ ^ (A; ! ^ c ^) Á č • o æ å å (æ æ æ å & @ & æ] ^ æ æ & ^ (~ c@ Á [, ^ | E Å

ÍOPS-R-214



À DANGER ▷^ç^¦Aæhl[, A&@aåå!^} Ą ¦Ą c@ ¦Ą ^¦•[}•Aţ Aāâ^Ą;}As@ A/iæ&d[¦Ą ¦AQ] |^{ ^} Œ Øæhjā * Ą ~Ásæà Á^• č |o4sj Á ^¦āį č • Asj Ď ¦^ Ą ¦Ás^aæ@EAsiöte⊕



<u>%&"HF5BGDCFH=B; H<9HF57HCF5B8 = AD@A9BH</u>

Q,@;\^}cÁ@ee ætå•Á;-Á;]^¦ææji*Ás@ Átæsd[¦Áæ)åÁ§[]|^{ ^}oÁæ)åÁc@ Á;[••āaðjāc´A;-Áæs&&ãa^}orÁæ^Á;[oÁ^~ó&a@)å _@}Á[`Áðjāi@Á,[¦\ðj*ÁsjÁæ)Áæ^æbÁ\@;\^-{¦^Êx@(Á;]^¦æe[¦Á;`•oÁ{]|[^Á[[åÁŏå*^{ ^}oÁæ)åÁ;æe^Á;]^¦ææðj}]]¦æs&æ&^•Á;@}Åtæ)•][¦cðj*Ás@(Átæ&d[¦Áæ)åÁð[]|^{ ^}oÁa^c; ^^}Á[&ææðj})•ÈÁÓ^Á•ðj*Á[[åÅŏå*^{ ^}oÁæ)å -{||[_jðj*Á;æe^Átæ)•][¦cðj;'[&^å`¦^•Êx@(Á;[••āaðjāc´Á;~Áæs&ãå^}orÁ;@ap^Á;[çðj*Áa^c;^^}Á[&ææðj})•Á&æðjÁa •`à•æð;œæa)íáæ][¦á];a^åÈÁOPS-U-0017

Ù@ÒÁÜU VŒÜŸ

U]^¦æaā[}ÂÛ^&cā[}ÅHËHÍ



<u>%&'%HfUbgdcfhjb[`AckYf</u>

HF5BGDCFHB; IB89FH<9IB+HBGCKBDCK9F

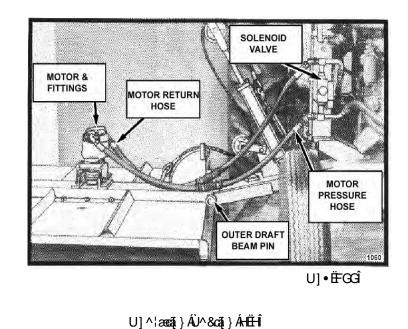
Y@}Átæ)•][¦æ]*Áa^ç^^}ÁqiàÁaź∿•Á;¦Áa^ç^^}Á&`œ3]*Á,æ*•^•Éa@A[||[¸3]*Á;[&^å`¦^Á;@Q`|åÁa^Á[||[¸^åK FÈ Ù@oA;~Ác@Á;[¸^¦ÁqiÁc@Á&`œ3]*Á@æå@;DÁæ)åÁæ||[¸Áæ|Á;[œ4;}ÁqiÁ&[{^ÁqiÁæ4&[{]|^c^Á;qi]ĔA CÈ Üæa*^Ác@Áa¦æcAa^æ;ÁqiÁarÁ@i@•oA;[•ãa4;}È HÈ Üæa*^Ác@Áaa^Á;[、^¦Á;daÁc@Áa^&\Á;qi]•Áæ*æa3]•oAc@Áa¦æcAa^æ;È

 $\label{eq:linear_line$

HF5BGDCFH=B; ïIB=Hï6Mï:@5H698 ¨HF5=@9F

T [• cÁt'æ&d[¦• Á, ão@ÁceÁ ãå^Á{ [`} c^åÁ{ [, ^¦ Á@ æåÁeecæ&@ åÁ, āļ|Áà^Á; ç^¦ Á/* æþÁt'æ}•] [¦cāj* Á, ãå c@ÁÇF€G+Á, ãå^DĎAØ[¦ c@ã Á^æe [} ĔÁ;}^Á; Áœ Á{ ||[, āj* Á; |[&^å` ¦^• Á; `• cÁa^Á[||[, ^åK

- CÈ <u>Viaj•][id]*Á ão@kāa^Á;[,^\A^{{ [c^å!KÚæ}} kó@ kiæ&q[ikæ]åkči} kó@ ki* = 3^Á;~EÜ^{{ [c^kx@ A^^ k[kæq]ãa æ&&ãa^} cæk4* cædd]* EKÔ[[•^kiæa|Áçæqc^•Á]} kó@ kiæä [a&Ai^•^ic]ãEM[Áæq[ãaÁ&] ; cæq[ãaÁ&] * Ác@ A@ åiæ [a& •^•c^{EX[æ^A*i^keµÁãcd]*•Á;} kó@ kiãa^A[[,^ik4[[d]ikæjåk[]^][ãaÁ&]; d[|Áçæqc^Áæd^A&]^æ]EÖãa[}}^&c c@ A[[d]iA;!^••`i^A@[•^kæk6@ A[]^][ãaÁ&]; d[|Áçæqc^Áæd^A&]^æ]EÖãa&[}}^&c k@[*Ci]A@[*^é][*Ci]A@[*^k@A]] i fYCdg!%&&*"</u>



Ù@ÒÁÜU VŒÜŸ

$$\begin{split} & | h^{2} + h^{2}$$

$$\begin{split} & \mathsf{M} \wedge \mathsf{A}\mathsf{ed}_{\mathsf{A}} = \mathsf{A}\mathsf{a}_{\mathsf{A}} = \mathsf{A}\mathsf{a}_{\mathsf{A}} = \mathsf{A}\mathsf{A} \wedge \mathsf{A}\mathsf{A} = \mathsf{A}\mathsf{A} \wedge \mathsf{A}\mathsf{A} = \mathsf{A}\mathsf{A} \wedge \mathsf{A} = \mathsf{A} \wedge \mathsf{A} = \mathsf{A}$$

<u>%&"&"Hiubgdcfhib[cb`Di V`]WFcUXk Umg</u>

$$\begin{split} \hat{O}_{cd}^{A} & \hat{A}_{cd}^{A} & \hat{A}_{cd}$$

AWARNING

Tæ\^Á&^¦ææ‡jÁc@æe¢k@ ÁÙ|[, ÁT[çā]*ÁX^@&k|^ÁÇÙT XDÁ*ā?}Á&iÁ§j•æ‡||^åÁ§j •`&@Áæ4jæ Á¢iáka^Á&|^æ#|^Áçãrãa|^Áæ)åÁ{^*ãa|^ÈÁY @}}Áta)•][¦cā]*Ác@ Ò``ā]{ ^}c^*•^Ác@ ÁV¦æ&c[¦Á|æe @3]*Ájæ}}ā]*Ájā*@e^Áæ)åÁ{[||[, Áæ‡|Á[&æ‡ dæ-&&Á^*`|ææ‡]}•ĒAuö#)



Ŭ@ÔÁÜU VŒÜŸ

U]^¦æaā[}ÂÛ^&cā[}ÅHËHÏ



 $T a h^{A} | h^{A} = h^{A} =$



Y @\} A[] ^ | ææð] * A[} A] ` à | â&A'[æå • EA@æç ^ &[] • ãå^ | ææð] ` Á[¦ Á[c@ ¦ Á[æå Á • ^ ! • EÁÚ` || Á[Á:@ Á ãå ^ [~Á:@ Á[æå Á[&&æ ð] } æ] ` Á[Áæ] [, Áæ] Á[||[, ð] * Á!æ-æ (Á] æ• EÁÖ[Á, [cÁ* ¢&^ å Á:@ Á* æÁ] ^ å Áð] ^ å Áð] ` [` | Á&[` } d ` Á[| Áæ* | ã&` | c` ! æ4 Á! æ&d[! • EÁOE, æ` • Á cæ æ† \ cÁ, @} Á! æð •] [| cð] * Á:@ Á!æ&d[! • EÁOE, æ` • Á cæ æ† \ cÁ, @} Á!æð •] [| cð] * Á:@ Á!æ&d[! • EÁOE, æ` • Á:œ æ† \ cÁ, @} Á!æð •] [| cð] * Á:@ Á!æ&d[! Aæ] å Áð]] |^{ ^ } c [} Á, ` à | ã&A[æå• EÁW • Á&æč cð] > Áæ} å Á* å` & A*] ^ à Å&-[c@ ¦ Áç ^ @&] ^ • Á; ! Á] ^ å^ • d ãæ) • Áæ^ Á§ Á:@ Áæ^ æÈOPS-U- 0022





Þ^ç^¦&aa|[, &&@aaäl^}A,\{A, katorige (} + A, katorige (} + A, katorige () + A, katorige ()



Ù@ÒÁÜU VŒÜŸ

U]^¦æcaji}ÂÛ^&caji}ÁHËĤ

 T æ\^/&x\:cæaj. Ác@eeck\@ ÁÙ|[_, ÁT [çā] * ÁX^@B&|^ÁÇÙT X DÁ:ā] / Ázi Ázi, • cæ||^å/Ázi

 • `&@éeckj. æ` Áze Ázi / Áz\^ A&|^æ|^ Ázi æ` âzi |^ Ázi æ]

 • `&@éeckj. æ` Áze Ázi / Áz\^ A&|^æ]

 • `&@éeckj. æ` Áze Ázi / Áz\^ A&|^æ]

 • `&@éeckj. æ` Áze Ázi / Áz\^ A&|^æ]

 • `&@éeckj. æ` Áze Ázi / Áz\^ & æ]

 • `&@éeckj. æ` Áze Ázi / Áz\^ & æ]

 • `&@éeckj. æ` Áze Ázi / Áz

 • `` &@éeckj. æ` Áze Ázi / Áze

 • `` &@éeckj. æ` Áze

 • `` A

 <



CD9F5HCB

Ü^å`&^Á]^^åAa^-{¦^Ás`¦}āj*Á;¦Áae]]^āj*Ás@Aa¦æa^•È Ò}•`¦^Ás@aanAa[c@áa¦æa^Áj^åæq!•Áae^Áf[&\^åAf[*^c@}¦ , @}Áj]^¦æaaj*Á;}Áj`à|a&Af[æå•È OPS-U-0023



<u>%&" '< Ui `]b['h\ Y'HfUWfcf'UbX'=a d`Ya Ybh</u>

Ó^-{ ¦^Átæ}•] [¦cậ * Áœ́ [æå^åÁtæ£(¦Áæ) å /át] |^{ ^} Ê { ^æ ` ¦^Át@ Á@ ∄ @Áæ) å Å ãà c@Áä ã ^} •ãt }• Áæ) å /t '[•• ^∄ @Át Áw Á&[{] |^c^ /t [æå^å Å } ãť ŽÁČ) •` ¦^Át@æó h@ [[æå Å ā] /ka^Á\$j Á&[{] |ãæ) &^Å ã @A@ /t^* æ/Áāt ã• /t ^o/{t | c@ Áæ' ~æ Ás@æ¢ Å ā] /ka^Át æç^|^å å @C = ~ 0024



Ŭ@ŎÁIJU VŒÜŸ

U]^¦æaāį}ÂÛ^&caį́}ÅHËU



CE | æ) * ^ Ác@ Á& @ææi} • Ár [Ác@ææÁ, @ } Át↠@c^ } ^ å ÊŔc@ & @ææi] • Áæd ^ Áj ` ||āj * Áå[, } , æl å Áæa} å Áæt* ææi] • c c@ { •^|ç^• ÈÁÓæa^~` ||^ Áæit @c^} Ác@ Á ^ & ` |āj * Á& @ææi] • Át [c@ ¦ Áæe c^ } ^ !• Á * āj * Áæ[[{ ^ !• Át [Áæa] å ^ !• Át[Áæa] = | ^ { æ¢ā[` { Ác^ } • ā] } ĚÁW• ^ Ár ¢ d ~ { ^ Á&æah ^ A @ } ææææ&@j * Áæ) å Át { [çāj * Ác@ Át ^ &` !āj * Á& ^ çã& • Áæ Ác@ ^ ¢ d ^ { ^ Acr } • ā] } ÁB; ç[|ç^ å Á, @} Át |^ æ ^ å Á@æe Ác@] [c^} cãætÁt[ÁB; -JæcÁt ^ !āt ` • ÁB; b' |^ È

Y @4^Á@eĕ |3] * Ác@ Ád æ&d ¦ Áæ) å Áā[] |^{ ^} dÉ(æ) ^ [&&æ• ã] } æ Ár d] • Át Á&@ &\ Ác@æcÁc@ Ád æ&d ¦ Áæ) å ā[] |^{ ^} of@æç^ Á, [of([ç^å Á, ¦ Á @ãe^å /æ) å Ác@æcÁc@ • ^& '] å * Á&@æç ^ Á, [of([ç^å Á, ¦ Á @ãe^å /æ) å Ác@æcÁc@ • ^& '] å * Á&@æç ^ Á, [of([ç^å á, '] Å @ãe^å /æ] å Ác@æcÁc@ • ^& '] å * Á&@æç ^ Á, [of([ç^å á, '] Å @ãe^å /æ] å Ác@æcÁc@ • ^& '] å * Á&@æcå /æ] a * ÉÅ @æ] /å '} å Å (aæ) •] [| ofwef@ebå /æ] a * ÉÅ @æ] /å '} å # dæ) •] [| ofwef@ebå /æ] a * ÉÅ @æ] /å '} å # dæ) •] [| ofwef@ebå /æ] a * ÉÅ @æ] /å '} å # dæ Æ] } Å æ A, ^] -{ } { ^ & ÊÅ (] ÁæcÁc@ Á, ^ ¢ o A æ^ Å[&aæã] } d / Åg •] ^ &or Á ^ & '; ä A / - Ác@ A[æå ÉÅ(OPS-U- 0026



Ù@ÒÁÜU VŒÜŸ

U]^¦æcāį}ÂÛ^&cāį}ÁHË€

CD9F5HCB

<u>% "HFCI6@9G<CCH=B; ; I=89</u>

NOTE: Refer to repair parts section on valve bank settings on individual relief cartridges.

< MBF5I@27`ACHCF`BCH`KCF?=B; ÁËZÔ@&\Á3j^•Á[¦Á3j\•Á;¦Á5áÁc@^Ásek^Á;3j&@aĚÁQÁc@Á;[d;¦Á5áÁc@^Á;] å[,}+Á}å^¦Á[æåÉÅ^&@&\Áo@Á^]aʰ-Áçæqc^Á^cœ3j*Á;}Ác@Á&`cơ\¦Áçæqc^È

<MBF51@7 J5@19ÁEÁZæa‡i \^•ÁşiÁ@Á@å\æi|&&Á * c^{ Áed^Áeq} [•óÁeq, æi•Á&æi * ^åÅa ^Á; c@\!Á`|^{ ^} o ÆşiÁœ * * c^{ Á; c@\!Ác@eşiÁc@eşiAc@Açæqç^LA[Ác@Á?] cā^Á* * c^{ Áeq} & @` |åÅa^Á&@&\^åÁa^-{ \^Ác@Açæqç^ÁsiÁ&@eşi* ^åÉÓE { æ}~} & cā] ÅQ;Áæj ^Á@å\æi|æ&Açæqç^Á* & ca] } Á ä|Á^`` ā^Á^] |æ&^{ ^} cf, * Ac@esi* ^&cā] } Áçã` cf, [cfc@A^] |æ&^{ ^} cf, * c@Áçæqç^Ásiæ] \DÁ ā] &^Ác@Æşi * aā^• Áed^Aq] } ^åÁt[ÁaÆşi åāçāā` æ|^ÉÓCEccæ&@ ^} o Æ`&@ése Ác@Á^|a*-Áçæqç^* Æs} åÆs^c} c { æiÁa^Á^!çæA^átaj åãçãa` æ|^È

GHFI7HIF5@A9A69FG

Øæajĭ ¦^ÁşiÁd č & č ¦æk/i, ^{ à ^ ¦•Á*, } ^ !æl/ ^• ĭ |or Á! [{ Á[* * @ ku¹ ^æe(^ } Œ A ^ Á @ ^ Á & @ ^ Á & A d [}* A*] [* A *] [* @ ku¹ / 2 * & ku¹ / 2

Ŭ@ŎÁIJU VŒÜŸ

U]^¦æaāį}ÂÛ^&cāį}ÁHËF

Ù@ÒÁIJU VŒÜŸ

U]^¦æaāį}ÂÛ^&cāį}ÅHËG

A 5 = BH9 B5 B7 9 G97 H=C B

Tæn∄c^}æ)&^ÁÛ^&ca[}}ÁÉË

;9B9F5@=BGHFI7H=CBG

Vāt^¦ÁT[,^¦•Áæd^Áå^•āt}^åÁ[¦Á@at@Aj^¦-{¦{ æj &^Áæj åÁ`***^åÁå`¦ææiājāĉ ÉŔ^óA, ão@Arāt,]|ãæð åÁ(æaj)c*}æj &^ÉA/@]`¦][•^Á[Áo@arÁe^&aqi}}Á[Áo@A[æj`æahÆi Át[Á@]]Áo@A[]^¦ææ[¦ÁājÁo@Á/**`|æeÅ*^¦çæ3āj*Á[Áo@Á([,^¦ÉÜ/**'|æ {æaj:c*}æj &^ÁæeAv@Ásj:c*¦çæaþÁ(^}caj}^åÁ,ājlÁ^•`|cAsj Ás@A(æetāj`{Á^~æ8að}}&^Áæj åÁ[}*Áā^Á(Ás@Á/ð*^¦ÁT[,^¦È

Y@}Á`[`Áj`¦&@ee^ÁæÁVã*^¦ÁT[,^¦Á[`Áæq+[Áæ&``ã^Áæ)[c@¦Áçæqĭæà|^Áæe+^dÊAVã*^¦qAjæ⊰oA[¦*æ)ãææāj}ÈÉU`¦ ¦æjãa Áæ)åÁ^~æ&ð}c4^¦ç&&^Á@ee Á*`æ}æ)c^^åÁc@A&`+q[{^¦Árææāræ&cāj}Á[¦Á[æ)^Á^æ+ĚVã*^¦Ájæ⊰oÁ^^]Á]Ájã@ c@Áå^{æ}å+Á[¦Ár~æ&ð}&îÉræ^c´Áæ)åÁ*}å`¦æ)&^Á*¢]^&c0°åÁrÁœÁ/ã*^¦ÁT[,^\È

A∲5=BH9B5B79[°]DF9751 H=CBG

- ´`Ó^Á`¦^Á`}åAį.-Át¦^æ•^Á`}Aæ)åÁ^¦\•Áæ\^Á&|^æ)Áa^¦{'^Á •ãj*ÈÖ^à¦ãrÁ5,b^&c^åA5,q`Áa^æãj*•ÊAc&ÈĂ,ão@4t¦^æ•^ _ āļÁ&æ*•^Á5,{ { ^åãæc^Áåæ; æ*^È
- ÖUÁÞUVÁ ^ÁæÁj[^ \ Áť | ^æ• ^ Áť ` } Áť[Áĭ à | ã8æe* Áà ^æðj * ÈÁV@• ^Á\^ ` ða ^Áç^ | ^ Á{ æl|Áæj å Ár ¢æ8zókæ{ [` } Á[~ |` à | ã8æeðj } ÈÉÜ^^ kár cæðj^ å Á{ æðj c'} æ) &^ Ár ^ & cðj } Á[| Ár] ^ &ãã8cÁj` à | ã8æeðj } Áðj • d` & cðj } • ÈÉÖUÁÞUVÁ; ç^ ! Ë * | ^æ ^Áa ^æðj * • È
- Š^¢æ) Á, ∄, å å[`, •Á @``|åÁà^Á, æ @åÁ, ãœÁ{ ãœÁ{ ãæÁ{ āæÁ{ æ}/ äåÁ [æ] Á; ¦Áå^๙'!*^} óÁæ) åÁ` \^Á, æ{ Á; æ*\ÊX •∄ * ÁæÁ [~oÁ&|^æ) Á •] [} * ^Á; ¦Á[حÁ&[o@ŽÖUÁ>UVÁ • ^Áæà !æ ãç^Á; lÁæ{ æ] ^Á&|^æ} ^k] ^a] • Å; ¦Á; ^œ4Á & æ] ^!• Á; } Á\ ¢æ) Á ∄ å[, •Â
- ´´Ó^Áæ¦^¦ÓÁ[Á(æā);ơ}æ)&^Áājåa&æaa[!•Á*`&@Áæe Ác@ ÁājЁæa)\Áā¦ơ'¦Á]¦^••`¦^Á*æ`*^ÉÁ@ 妿`|&&Á'^•^¦ç[āiÁ+ā*@c *æ`*^ÉA\&EÁ\æ\^Á@Á^``ā^åÁæ&cāj}Á{i {&[¦¦^&o&æ}^Â,![à]^{{•Áāj{{^âæe^}|^È
- [∞] <u>Ü^|^æ•^Á[-Á*} ^ !* ^Á+[{ Á] !^•• ` ¦ã ^å/• ^ c^{ Á' æô Á&æč ^Á∄ æåç^ ! c^} ó/æ&č ææi } Á[-Á& [ã å^!•Ē4[!/• ` åå^} <u>!^|^æ•^Á[-Á&[{] !^•• ^å/•] !ā * •</u>ÈÓ^ -{ !^ Áåã &[} } ^ && cd * Áæ) ^ Á@ • ^ • Á^ |ã ç^ Á] !^•• ` !^ Áà ^ A @ ccd * Áctæ&q ! Á[-Ê • ^ ccd * Á& cc !Á] } Å ![` } å Áæ} å Áæ&č ææd * ÁãoÁçæ¢ç^ Á@eð å |^• È</u>

6F95? = B D9F=C8

Q Ásceláããa[}Á4[ÁF||[, ā] * Ás@ Ásl^æd ÁsjÁsj•d`&cā[}•ÁF¦Á[`¦Á]ædca&`|æd Áslæ&dE¦Éás@ ÁsjÉcæ) \Á@ 妿ĕ|a&A4jc^¦Á(@[`|å à^Á/^]|æ&^å Áææ¢¦Ác@ Áa]•oÆ[€Á@[`¦•Á];~Ái^¦ça&^ÈÁ/@`¦^æe^¦Ác@ Áajec¦Á+@[`|å Áa^Á,^]|æ&^åÁ^ç^¦^Á퀀Á@[`¦•É4]; ^^ælĵÉĂ;@a&@ç^¦Á&[{ ^•Áa]•oÈ

Ü^ËĘ ¦˘`^Á @^|Á;*•Áæơ\¦Áã•oÁãç^Á@;`¦•Á[-Á[]^\!æã[}Áæ)åÁ]^¦ã[åã&æ|îÁœ}!^æơ\'ÈÈÙ^^Á[¦č`^Á;]^&ãã&æã[}• |ãrơ\åÁ]Ác@Ádæ&q[¦qÁ*^\çã&Á(æ)`æ¦Á[¦Á`[`¦Á]ædã&`|æ¦Á{[å^|È¥K \YY```i[g`a igh'Ưk Umg`VY`fY!hcfeiYX k \YbYjYf'Ưk \YY``]g`fYa cjYX`UbX`fY]bghU`YX"

> Þ^ç^¦Á, [¦\Á`}å^¦Ác@ÁQ,]|^{ ^}dÃc@Á', æ{ ^, [¦\ЁA[¦Áæ)^Áã-c∿å &[{][}^}cÁ}cÁ`}|^••Ác@ÁQ,]|^{ ^}cÁ<u>ë</u>Á^&č'!^|^Á*`]][¦c°åÁ;¦Áè|[&\^åÁ`] q[Á]¦^ç^}cÁ`čå^}Á[¦Áā)æåç^!c^}cÁæ|jā*Á, @3&@Á&[č'|åÁ&æč•^Á^¦ājč• ā)ぢ¦^Á;¦Áç^}Áå^æc@Áçiö音।□

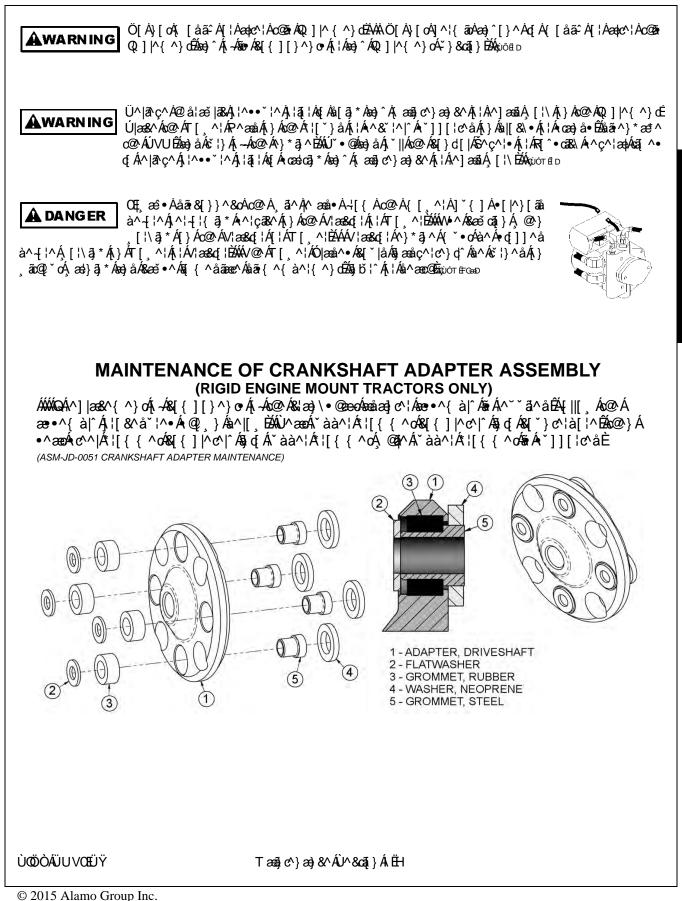


Ŭ@ŎÁIJU VŒÜŸ

ADANGER

Tæn∄o^}æ)&^ÁÛ^&ca‡i}Á.ËG

MAINTENANCE



F9; I @5F⁻A5=BH9B5B79

V@^Á§jc^¦ç懕ÁæcÁ,@3&@Á^*č|æ∂Á^¦ç3&3j*Ár@[č|åÁa^Áa[}^Áæd^Áaæ=^åÁ[}Á@[č|•Á@[č|•Á[^Å[]^¦æaā]}ÈÁ∿•^Áa@Ada&d[i•Á@[č| {^c^¦Áq[Áa^c^¦{3]^Á_@}}Á^*č|æÁ^¦ç3&3j*ÁarÁ^ččā^åÈ

8 Uj`micf`9 jYfmi, '< cifg						
+ +19 A [∙]	G9FJ <i>⊒</i> 9	7 CAA9BHG				
Ö¦ãç^ÁÙ@eeeŸ[∖^ÊÂWËR[ậ]c BÁÛc`àÂÛ@eec ———————————————————————————————————	Õ¦^æ^	Õ¦^æe-^Áæe-Á§j∙d`&c∿åÁ§j å^cæa‡/^åÁTæajic^}æ)&^ÁÙ^&ca‡j}				
Úč {] ÁÖ¦ãç^ÁÙ@æc	Ô@&\Áæ)åÆš`à^	Q•`¦^Áå¦ãç^Á@eeoÁ\}åÁ∖ æî				
Ô¦æ}∖∙@æca ⁄Qā æ‡c^¦Á	Ô@&\Á`àà^\Á' [{{ ^o	Ü^] æ&^∕≮¦[{{ ^œ/≦Áåæ{æ*^å [¦Á(ã•ā)*				
Úã;[OÁÚ[ậ o	Šĭà¦a&æ^	Qlb^&oÁt¦^æ∙^Á}cāļ∕āoÁagi]^æ∔•ÁaæÁ4}å				
P^妿č ã&Á2ãαα}*∙	Ô@&\Á{¦Á^æ•	Va*i@c^}Á;@c}Á,^^å^åÈ Ö[ÁÞ[cĂ•^Á;@aa)å•Ád[Á&@c &\Á-{¦Á ^aa\•È Ù^^ÁTaaajc?}aa)&^Áú¦^&aačoa[}•				
S} ãç^∙∙Á	Ô@&	Ó∰k•]^&oÁ{{¦Á;ã•ā;*Á;¦Ásæ;æ*^åÁ \}ãç^•Ê&@ee)*^Á;¦Á;@ee;]^}Áee-Á,^^å^å				
Ù] ājå ^Á([č}œ) *Áå[œ Ģ] ājå ^Á([Áå^&\D ────	Ô@&	HĐ+Á¢ÁG-Áţ¦˘`^∕áįÁ++F-cèÈà•È				
S}ã^Á([č}αậ*Áå[o• Ç}ã^Á(fÁåã\D	Ô@&	Ú¦^Ë;`à¦ä&æe^Áx@^æå∙Êxc@}}Á q[¦˘`^Áx[Á €€ÁdĚ à•È				
Öãr∖Á;[`}cāj*Áà[o• Çåãr∖Á[Á]ājå ^Ł	Ô@&	ÍÐ) +ÁÝÁFËHÐ +Áà[cÁq:¦˘˘^Áq:Á G€IÁå¦^Á;¦ÁFÌI Á;ã/^åÁcÈAjà∙È				
Ó^ c	Ô@?&\-1007ābĭ∙c	Ô@~&&\Á\$aÁà¦[\^}Ê&a≇@e^}Áve=Á^~``ā!^å				
Tæn∯ÁØlæ∢^Áæ)åÖ^&∖	Ô@&AÁ	Ü^d[¦˘˘^Á\$i[orÁt[Át[¦˘˘^ ●]^&ãã&acaāti}}●Á\$jÁs@ärÁ^&caāti}				
P^妿ĭ∣ ã&ÁØ∣ĭã áÁŠ^ç^∣	Ô@&	ŒaåÁ5aÁ^č`ăl^àÁj.^¦ ⊣ĭãâÁ^&[{{^}åæaãj}}●				
ŬŎŎ Ĺ IJŲŒIJŸ	Tæn∯c^}æ)&^ÁÛ^&aaį́}Á	Ë				

K99?@MCF'9J9FM(\$' <cifg< th=""></cifg<>						
+ 19 A	G9FJ <i>⊒</i> 79	7 C A A 9 BHG				
Ü[œel [^] ÂÛ] ðjå ^	Š" à¦a&æ^	Òç^¦^Á€Á@ૄ`¦∙Á҉¦Á҉^^\ ^				
	K99?@MTCF'9J9FN	ſ)\$ [:] <ci fg<="" td=""></ci>				
=H 9 A	G9FJ <i>=</i> 79	7 CAA9BHG				
QìÁ/æ)\Á?°å¦æĕ 834⁄Ø ĭãå Øã¦d^¦Á11 /\$`a]Wicb`Z]`hYfŁ	Ô@#)*^	Ô@ea)*^Áæer\¦Áã•oÁi€Á@[`¦•Ái} ` c@}Árç^\^Ái€€Á@[`¦•Ái¦Á^æ î				
Q,ËŠã,^Á?? â* @ÁÚ¦^••``¦^ Øã¦ơ`¦Á¶%\$`a]Wcb`Z]`hYfŁ	Ô@#)*^	Ô@ea)*^Áæeơ\¦Áā∙oÃi€Á@[覕Á;} ´ c@?}Aîç^\^Ái€€Á@[č •Á;¦Á^æ ^				
	ACBH<@MICF [.] 9J9FN	ſ%)\$ [:] <ci fg<="" td=""></ci>				
±1 9 A	G9FJ <i>=</i> 79	7 C A A 9 BHG				
P^妿ĭ a&ÁØ ĭããÁŠ∕ç^ Á	Ô@&	ŒaåÁæÁ,^^å^å				
P^妿ĭ ã&Á⁄æ}∖ÁÓ¦^æc@o¦	Ô ^æ) ĐÔ@& ĐÜ^] æ&^	Ô ^æ),Á[¦Á^] æ&^Á Á% ^{ ^} ơ‱ Á^č ă^å				
FYUF HifY HmdY	AUI 'D'G'É					
/////////////////////////////////////	GJ Ĝ Ĝ					
Ŭ@Ŏ Ĺ IJVŒIJŸ	Tæn≣jc^}æ)&^ÂÛ^&ca[i}	ÁĔ				

A 5 -BH9 B5 B7 9

A5=BH9B5B79

M95F@M⊺CF [™] 9J9FM [™])\$\$ [™] <cifg< th=""></cifg<>							
+1 9 A	G9FJ=79 7CAA9BHG						
Ù] ậ å ^ ÆC¦^æ^	Ô@;)*^						
T[d[¦Áq[ÁÙ]ậ]å ^ÁÙ] ậ]^Á	Ô@;)*^						
P^妿č a&Á/æ}∖Á⊘ ĭãa	Ô@;)*^						
0),Á/æ),∖Á??^妿` 834ÁØ ĭãåÁØ4¢C^¦ ff/\$f`a]Wicb`Z]`hYfŁ	Ô@;)*^						
Q,ËŠāj,^Á?-ÚÁØäjc∿¦ ff/\$f`a]Wicb`Z]`hYfŁ	Ô@;)*^////////////////////////////////////	Ô@aa)*^Á,@^}Á5jå&3aæet^å à^Á^•da&caaį}Á5jåa&aæet[¦È					
P^妿ĭ a&Á/æ}∖ÁÓ¦^æc@\¦	Ô@;*^						

A 5 - BH9 B 5 B 7 9

Ŭ@ŎŔIJU VŒÜŸ

Tænājc^}æa)&^ÁÛ^&ca≨i}Á.ÉÎ

HFCI6@9G <cch=b;< th=""><th></th><th></th></cch=b;<>		
GMA DHC A G	751G9	F9A98M
Xãa¦æeāji}	Š[[•^ <i>Á</i> Ú[œ	Ô@^&\Áad Áa[orÁad)åÁaãt@c^}Áa[^&[{ { ^}å^åÁa[˘`^Ár]^&ããã&aaaā[}●ÁāJÁa@ãa •^&aā[}
	Ô˘œ^¦Áæ•^{ à ˆ	æ ÉÓ@&\Á{¦Áåæ; æ*^åÁå æå^•Éååã&&Ê `}àæ†æ}&^åÆ{¦Á&čœ^\+•@eedÉA
		àĐŨ^] æ&^Á‱Á,^^å^åÈ
		& EÁÔ@&&\Á-[¦Ájā^ÊÁ'[]^ÉÁ^&& EÁ*}æa)* ^åÁāj c@:Á&čœ^¦Áæe•^{{à ^
T[,^¦Á, ä∥Á,[oÁãc	P^妿ĕ ã&ÁØ ĭãåÁŠ[Š^æè∙Á§iÁð]^ Øæĕ c°Á^ ã∿Áçæqç^	Ô@&\Áaa)åÁ^-a∥Á@åÁ2 ĭãå Vãr@c^}Á[!Á^] æ&^Áãca3]*•Áaa)åÁ@[•^• Ô@&\Á]!^••ĭ!^Áa3,Áa3,^ÈãSa3,^Á]¦^••ĭ!^Áa3,Á&[}d[Áçaa¢ç^Á•@[ĭ åÁà^Áaac ^æ•cÁGÍ€€ÁÚÈÙEDÈ
	Sąl∖^å/į́¦Áà∥[&\^å	Ô ^æ) Á[¦Á^] æ&^Á] ^•
	Øæĕ ĉÁ&î ājå∧¦	Q•]^&dÊÅ^]æãiÁį¦Á^] æ&∧Á&î ãjå^¦
UậÁ^{]^¦æč¦^Áã^•	Š[,Á(ā)Á(^ç^ Áseà[ç^ÁGE€>>Ø Sā;\^åBa][&\^åÁQ(●^● Y[¦}Á,`{]E?[d[¦	Ó¦āj*Áįā,Áų[Áj¦[]^¦Á/ç^ È Q∙]^&oÁAÜ^]æaā,ÁAÜ/] æ&∧ Öãræà ^Áæ)åÁ^]æaā
T[,^¦Á,ā∥Á,[oÁ-cæelo4,¦Áĭ}	Ó[[, } Á*•^	Ô@~&\Á*•^Áa^ç^^}Á([,^¦Á;ãa&@Á æ)åÁt}}äaa[}ÁaÁ^] æ&^
	Óæ∦Áçæqç^∙Á&∥(•^å Š[, Á,āÅ^ç^ Šāj^Á^æ	Tæà^Ár`¦^Áçæqç^∙Áæò^Áţ]^} Ô@&&Á@åÉ&æa}∖Áæ}åÁã Ô@&&Áæ Áãcā}*∙Áæ}åÁã}^•Ê ¦^Écā*@c}}Áţ¦Á^] æ&∧
	Ò ^&d[}ã&Á{[^}[ãåÁæĕ ĉ	adžív ãu@`oku@ ki aasu[!Á`}}ā] * Ékči} ku@ Á { [, ^!Á, ãns@ku[A] } ĚtOE/[, Áeč å ãa ^ Ási asi, Áfa } [OÁ@ ad à Áā Áo@ Á• [^} [ãa Áā Á^} * ad ā] * Áo@ • [^} [ãa Á•] [[ÉXQÁS asi, Ára Á} [OÁ@ ad à ÉA/ arg,^ • , ãns@Á ā] Á [] Á] [• ãnā] } Á ag å Á , ão@ Á • & A, å ! ão,~ ! A i [• ãnā] } Á ag å Á , ão@ Á ac • & A, å ! ão,~ ! A i [• ãnā] } Á ag å Á , ão@ Á ac • & A, å ! ão,~ ! A i () A i [• ãnā] } Á ag å Á , ão@ Á • { ad A, `of, } Áo@ A} å A, Asœ A [[/ } [ãa ÉAO Kœ { ^ cad asA[à h & OKA] å A, Asœ A [/ ^] [ãa ÉAO Kœ { ^ cad asA[à h & OKA] å A, afa = A [! A ag A] ` dÊ & @ & A co@ A ~ • ^ A ag à Á, ãā] * A [! Á ag A [] ^} & ãa & ãtÉAO k@ A [] ab & Ac A & A & A ` A] %& asi = Á@ ad à ÉA] asA^ A & A & A [] ^] [ãa È
ŬŎŎÁIJVŒIJŸ	Tæn∯c^}æ)&^ÁÙ^&ca≬}Á.ÉÏ	

HFCI6@9G <cch4< th=""><th>B; [·]fl7CBH=BI98Ł</th><th></th></cch4<>	B; [·] fl7CBH=BI98Ł	
		à È Ü^{ [ç^Ác@ Á[ǐ¦Áà[orÁ@ åā]*Ác@ Á{ æ à [&\Á[Ác@^Á{ æ3] Áà [&\ÈŠãa Áæ] å Á\^{ [ç^ •{ æ Áà [&\Áà^ā]*Á&æ^~~ Á][Aá[Ááæ{ æ*^Á∪Ë ¦ā]*•Đājo?\È
		&∄2Ô ^æ) Áa‡c^¦Áæ) åÁ^Ë≱∙æa È
		å È ÄÜ^{ [ç^Á¦æ*^Á; ớt,}Á ≋ã^Á; Á¦æ*^Á;æ;ç^ à [[& È ÄÜ^{ [ç^Á•]¦ā; *Ê Aæ)å Á`•^Á}^^å ^ }[•^Áçã ^Á*¦ā]Ád;Á] ` Á•][[Á+[{ Áà [& Ê & @ & Áà [& Áæ)åÁ•][[Á-{¦Á&[}œ; ā;æ)o æ)å Á•&¦æ&&@•È AÔ ^æ)Á]æoá[¦Á\^] æ&^Áã- •&¦æ&@ å È A
T[q[¦Áĭ}∙Ásĭc ,ālļÁ,[c≪sĭc	Ó^ œ	Q,●]^&oAa^ orÁæ)åÁ,` ^^●ÈÄÜ^] æ&^ à^ orÁæ)åÁ^]æãiÁæeÁ,^^åÅÈ
	V^}●ąį}^¦	Cđảbੱ•o4c^}•ā[}^¦Á,`o4↓æo4,`æ@¦ ,`æ@¦AásÁ∤ĭ•@Á,`ão@Aq[]Á,-Á*`ãâ^È
T[,^¦Áč¦}●Á([, ^ [¦Á,[cÁœaÁca)	Ô[}cæ{ājæ)o•Á^•da&cāj* •][[Á{[ç^{ ^} ^}o45j çæ¢ç^Áa[å	Ü^{ [ç^Áæe*^Á, ˘ớ{\}Á ãã^Á, Ăæ*^ çæşç^Ási[&\ÈÜ^{ [ç^Á]¦ā]*Ê&eş åÁ•^ }^^å ^Á,[•^Áçã*^Á;lā]Á[Á]`[IÁ][[] -{[{ Áà [&\ÈÁÔ@&\Áà][&\Áæ)åÁ•][[Á-{¦ &[}œa;ā)æ)orÁæ)åÁ&!æ&&@•È
		Ô ^æ)ÁjætorÁį¦Á^] æ&^ÁáÁ&¦æ&@åÈ
	Ù*&cāį}Ájā,^∙Áįà∙d*&c^å	Ô@\&\Áu;¦Á;ā,\•Á;¦Á;à•d`&cā;}Á§; •`&cā;}Á@;•^È
	Š[, Á;āÁ^ç^	Ô@^&\Á@`åÈkæa)\Á^ç^ Áæ);åÁajlÈ
Ú {] Á ̧ āļÁ [ơÁ [¦\	Ò¢&^••ãç^Á ^æ∕Á } ∄ c^¦}æ¢A æo	Öãræ∙•^{à ^Áæ)åÁ^]æãÈ
T[d[¦Á,a] Á,[dÁ,[¦\	Ò¢&^••ãç^Á,^æ⁄Ą} ∄ c^¦}æ⁄j æ⁄o	Öãræ∙•^{à ^Áæ)åÁ^]æãi

NOTE: If flow meter is available, check pressure and flow volume for all suspected hydraulic problems.

QÁx@Á[|čqā]}Á[Á[č¦Á,¦[à|^{Á&aa}}[ơ\a^Á[č}å/ājÁx@áÁ^&qā]}Ê&aa|Áx@Á^&@;3&aa|Á\/¦ç3&^Á^]¦^•^}cæaā;^ÁæaÁv@ }č{à^¦Á@_,}Á_{}Áx@A'[}ơ&[ç^¦Á,Ax@áA[č]aa)čaa)čaa)č

Ŭ@ŎÁIJU VŒIJŸ

Tæn∄c^}æ)&^ÂÛ^&ca[i}ÁİË

		18	1)		K	e for St	anda	F	>		-21	6	1
Nominal Dia	threads	6	1	2.00	Grade :		/	Grade	5 2	/		Grade 8		/
Dia.	per inch		Tight	ening Tor	que	T	ightening To			ightenir				Tightening To
(in.)		Luber K=0.1		ry Plated K = 0.17	Dry plain		Dry Plated 5 K = 0.17				D.17	Dry plain K = 0.20	Lubed K=0.1	
(0.0)	-	114-0.1	511	- 0. II	11-0120		ified Coa				0.17]	N= 0.20	1 1 - 0.1	0 1 10 - 0.11
1/4	20	49 in-1	bs	59 lin-lbs	66 In-Ibs					_	in-lbs	143 in-lbs	126 in-l	bs 143 in-1b
5/16	18	101		122	135	157	178	209	221		51	295	259	294
3/8	16	15 ft-1	s		20 ft-lbs		and the second second	31 ft-lb				44 ft-lbs		
7/16	14	24	+	29	32	37	42	49	52		9	70	61	70
9/16	13	37	+	44 63	49 70	57	64 92	75	80		10 30	106	94	106
5/8	11	73	+	87	97	113	128	150	159		30	212	196	211
3/4	10	129	+	155	172	200	227	267	282		20	376	331	375
7/8	9	125		150	167	322	365	429	455		15	606	533	604
1	8	187		225	250	483	547	644	681		72	909	799	905
1 1/8	7	266	-	319	354	596	675	794	966		195	1288	1132	1283
1 1/4	7	375	-	450	500	840	952	1121	1363		45	1817	1597	1810
11/2	6	652		783	869	1462	1657	1950	2371	28	688	3162	2779	3150
							Fine T	hread S	eries					
1/4	28	56 in-	hell	68 lin-Ibs	75 in-lbs	B7 lin-lb				139	in-lhs	164 in-lhs	144 lin-1	bs 163 in-lb
5/16	24	112		135	150	174	197	231	245		78	327	287	325
3/8	24	17 8-1	os :	20 ft-lbs		26 ft-lb					ft-lbs	49 A-Ibs		
7/16	20	27		32	36	41	47	55	58		6	78	68	78
1/2	20	41		49	55	64	72	85	90		02	120	105	120
9/16	18	59	-	71	78	91	103	121	128		46	171	151	171
5/8	18	B2 144	+	99 173	110	127	144 253	170	180		57	240	211	239
7/8	14	138	+	165	192	355	403	474	315		58	420	369	666
1	14	210	+	252	280	542	614	722	765		67	1020	896	1016
1 1/8	12	298	1	357	397	668	757	890	1083	12		1444	1269	1439
1 1/4	12	415		498	553	930	1055	1241	1509		10	2012	1768	2004
11/2	12	734		880	978	1645	1000	0:04	0000	00	124	OFFE	24.27	OFIL
	les for 1/4	4 and 5/16		ries are in i	nch-pounds.	1	1865 orque values a	2194 re in foot-po			ubricate	3557 of conditions ad and dry co		3544 D = N F = C
Torque valu	les for 1/4	4 and 5/16		ries are in i la T=KDF, s	nch-pounds. where Torque	All other to	ion Rela	re in foat-po tionshi	unds. K= K= K=	1.15 for 1 1.17 for 2 1.20 for 0 etric F	ubricate inc plate lain and aste	d" conditions ad and dry co dry condition ners	s onditions ná	D=N F=C
Torque valu	les for 1/4	4 and 5/16		ries are in i la T=KDF, s	nch-pounds. where Torque Class 4.6	All other to	ion Rela	tionshi	unds. K= K= K=	1.15 for 1 1.17 for 2 1.20 for 0 etric F	ubricate inc plate lain and aste ass 10.1	d" conditions ad and dry co dry condition ners	s onditions ns Clas	D=N F=C
Torque valu	les for 1/4	4 and 5/16		ries are in i la T=KDF, s	nch-pounds. where Torque	All other to	ion Rela	re in foat-po tionshi	unds. K= K= K=	1.15 for 1 1.17 for 2 1.20 for 0 etric F	ubricate inc plate lain and aste	d" conditions ad and dry co dry condition ners	s onditions ns Clas	D=N F=C
Torque valu	ues for 1/4 ues calcul	4 and 5/16 ated from		ries are in i la T=KDF, s	nch-pounds. where Torque Class 4.6	All other to	ion Rela	tionshi ss 8.8 8.8 ning Torque	unds: K = K = K = p for M (0.15 for "1 0.17 for 2 0.20 for o etric F Cla Cla Tighte	ubricate inc plate lain and aste tiss 10.1 10.9 10.9	of conditions of and dry co dry condition ners 9) y rque	s onditions ns Clas Clas Tighteni	D=N F=C
Torque valu	ues for 1/4 ues calcul	4 and 5/16 ated from	ormu	ries are in i lia T=KDF, s Tigh Lubed	Torque Class 4,6 (4,6) tening Toro Dry Plated	All other to -Tens	ion Rela Cla Cla Tighter Lubed Dry	tionshi ss 8.8 8.8 ning Torque Plated Dr	ends. K=1 K=1 p for M	0.15 for "1 0.17 for 2 0.20 for o etric F Cla Cla Tighte bed Dr	ubricate inc plate lain and aste iss 10.1 10.9 10.9 ning To pPlated	ed and dry co dry condition rers 9) rque Dry plain	Clas	D=N F=C
Torque valu	ues for 1/4 ues calcul	4 and S/16 lated from Nominal P Dia.	ormu	ries are in i lia T=KDF, v Tigh Lubed K = 0.15	Torque Class 4.6 (4.6) tening Toro Drg Plated 1 K = 0.17	All other to -Tensional -Ten	ion Rela Cla Tighter Lubed Dry K = 0.15 K	tionshi ss 8.8 8.8 Plated Dr = 0.17 K	ands. K = 1 K = 1	1.15 for " 1.17 for 2 1.20 for o etric F Cla Cla Tighte bed Dr. 0.15 K	ubricate inc plate lain and aste ass 10,1 10,9 10,9 ning To Plated = 0,17	rque Dry plain K = 0.20	s onditions hs Clas Tighteni Lubed K = 0.15	D=N F=C ms 12.9 ng Torque Dry plain K=0.20
Torque valu	ues for 1/4 ues calcul	4 and S/16 lated from Nominal F Dia. (mm)	ormu Pitch	ries are in i lia T=KDF, s Tigh Lubed K = 0.15 (ft-lbs)	nch-pounds where Class 4.6 4.6 trening Torc Bry Plated K = 0.17 (ft-lbs)	All other to -Tensi ave Dry plain K = 0.20 (ft-lbs)	Tighter Lubed Dry K=0.15 K (ft-lbs) (j	tionshi ss 8.8 8.8 bing Torque Plated Dr = 0.17 K t-lbs) ()	ands. K = 1 K = K = p for M p for M p for M t p for M t t t .bs) (ft.	1.15 for "1 1.17 for 2 1.20 for o etric F Cla Cla Tighte bed Dr. 0.15 K lbs) (1	ubricate inc plate lain and aste ass 10,1 10,9 10,9 Plated = 0,17 ft-lbs)	d" conditions d and dry co dry condition mers 9 Dry plain K = 0.20 (ft-libs)	Clas	$\begin{array}{c} D=N\\ F=C\\ \hline \\ 12.9\\ \hline 1$
Torque valu	ues for 1/4 ues calcul	4 and 5/16 ated from Nominal A Dia. (mm) 3	itch	ries are in i lia T=KDF, v Tigb Lubed K = 0.15 (ft-lbs) 0.28	nch-pounds, where Class 4.6 4.6 1000 retaining Toro Dry Plated K = 0.17 K = 0.17 0.32	All other to e-Tensi aue Dry plain, K = 0.20 (ft-lbs) 0.38	Tighter Lubed Dry K=0.15 K (ft-lbs) (tionshi ss 8.8 8.8 Plated Dr = 0.17 K t.los) (0.82	e () () () () () () () () () ()	0.15 for 10 0.17 for 2 0.20 for of tric F Cla Cla Cla Cla Cla Cla Dighte bed Dig 0.15 K lbs) (0 0	ubricate inc plate lain and aste ass 10,1 10,9 10,9 Plated = 0,17 ft-lbs) 1,2	d" conditions id and dry condition in ers 9 0 0 rque 0 ry plain K = 0.20 (ft-libs) 1.4	Class Class Class Tighteni Lubed K = 0.15 (ft-lbs) 1.2	D=N F=C 12.9 12.9 12.9 12.9 12.9 12.9 12.9 12.9
Torque valu	ues for 1/4 ues calcul	4 and 5/16 lated from Nominal R Dia. (mm) 3.5	ormu Pitch	ries are in i lia T=KDF, s Tigh Lubed K = 0.15 (ft-lbs)	nch-pounds where Class 4.6 4.6 trening Torc Bry Plated K = 0.17 (ft-lbs)	All other to -Tensi ave Dry plain K = 0.20 (ft-lbs)	Tighter Lubed Dry K=0.15 K (ft-lbs) (1 0.73	tionshi ss 8.8 8.8 Plated Dr = 0.17 K t-lbs) (1 0.82 1.3	e (1) (1) (1) (1) (1) (1) (1) (1)	1.15 for "1 1.17 for 2 1.20 for o etric F Cla Cla Tighte bed Dr. 0.15 K lbs) (1	ubricate inc plate lain and aste ass 10,1 10,9 10,9 Plated = 0,17 ft-lbs)	d" conditions d and dry co dry condition mers 9 Dry plain K = 0.20 (ft-libs)	Clas	$\begin{array}{c} D=N\\ F=C\\ \hline \\ 12.9\\ \hline 1$
Torque valu	ues for 1/4 ues calcul	4 and 5/16 ated from Nominal F Dia. (mm) 3 3,5 4	ormu Pitch 0.5 0.6	ries are in i ita T=KDF, v Tigh Lubed K = 0.15 (ft-lbs) 0.28 0.44	nch-pounds. where Torque Class 4,6 4,6 0 rtening Toro Dry Flated K = 0.17 (ft-lbp) 0.32 0.50	All other to -Tens ave Dry plain K = 0.20 (ft-lbs) 0.38 0.59	Tighter Lubed Dry K=0.15 K (ft-lbs) (1 0.73	tionshi ss 8.8 8.8 Plated Dr = 0.17 K t-lbs) (1 0.82 1.3 1.9	ends: K = K = F =	0.15 for 10 0.17 for 2 0.20 for of tric F Cla Cla Cla Cla Cla Dighte bed Dig 0.15 K lbs) (0 .0 .6	ubricate inc plate lain and aste ass 10,1 10,9 10,9 Plated = 0,17 ft-lbs) 1,2 1,9	d ^a conditions d and dry co dry condition mers	Class Class Class Tighteni Lubed K = 0.15 (ft-lbs) 1.2 1.9	D=N F=C 12.9 12.9 Dry plain K = 0.20 (ft-lbs) 1.8 2.5
Torque valu	ues for 1/4 ues calcul	4 and 5/16 ated from Dia. (mm) 3.5 4 5 6	ritch 0.5 0.6 0.7 1	ries are in i is T=kDF, v Tigt Lubed K = 0.15 0.28 0.44 0.66 1.3 2.3	nch-pounds. where Torque Class 4.6 4.6 1.6 1.7 (1-102) 0.32 0.50 0.74 1.5 2.6	All other to -Tensi -Tensi -Ty plain K = 0.20 (11-lbs) 0.38 0.59 0.87 1.8 3.0	tion Relat Cla Cla Tighter Lubed Dry K = 0.15 (1 0.73 1.1 1.7 3.4 5.8	tionshi ss 8.8 8.8 8.8 8.8 9 Jated Dr Plated Dr 9 Jated Dr 9 Jated Dr 9 Jated Jates	ends. K = 1 K = 1 K = 1 F for Me p for Me s = 0.20 K = 0.20 (ft 0.97 1 1.5 1 2.3 2 4.5 4 7.7 6	1.15 for 10 1.17 for 20 220 for o 220 for o 220 for o 20 for	10.9 ning To Plated = 0.17 ft-lbs) 1.2 1.9 2.7 5.5 9.4	a" conditions d and dry co dry condition mers 9 Dry plain K = 0.20 (ft-libs) 1.4 2.2 3.2 6.5 11	Class Class	D=N F=C ps 12.9 pg Torque Dry plain K=0.20 (tt-lbs) 1.8 2.5 3.8 7.6 13
Torque valu	ues for 1/4 ues calcul	4 and 5/16 ated from Nominal P Dia. (mm) 3.5 4 5 6 8	ormu itch 0.5 0.6 0.7 0.8 1 1.25	Tigy Tigy Lubed K = 0.15 (ft-lbs) 0.28 0.44 0.66 1.3 2.3 2.1	nch-pounds. where Torque Class 4.6 4.6 4.6 1.6 0.7 (ft-liss) 0.50 0.74 1.5 2.3	All other to -Tensi -Tensi -Tensi -Tensi -Tensi 	Tighter Lubed Dry (ft-lbs) (0.73 1.1 1.7 3.4 5.8 5.3	tionshi ss 8.8 8.8 Plated Dr = 0.17 K H.lbs) (0.82 1.3 1.9 3.9 6.6 6.0	ands. K = K = F =	0.15 for 10 1.17 for 2 1.20 for of etric F Cla Cla Cla Detric F Cla Cla Detric F Cla Cla Detric F Cla Detric F Detric F	ubricate inc plete lain and aste iss 10.1 10.9 10.9 Plated = 0.17 ft-lbs) 1.9 2.7 5.5 9.4 8.6	d* conditions d and dry co dry condition mers 9 0 rque 0 ry plain K = 0.20 (ft-libs) 1.4 2.2 3.2 6.5 11 10	Class Class Tighteni Lubed K = 0.15 (ft-lbs) 1.2 1.9 2.8 5.7 9.7 8.8	D=N F=C mg Torque Dry plain K = 0.20 (tt-lbs) 1.6 2.5 3.8 7.6 13 12
Torque valu	ues for 1/4 ues calcul	4 and 5/16 ated from Nominal F Dia. (mm) 3 3.5 4 5 6 8 7	ormu itch 0.5 0.6 0.7 0.8 1 1.25 1	ries are in 1 ia T=KDF, v Tigh Lubed K = 0.15 (ft-lbs) 0.28 0.44 0.66 1.3 2.3 2.1 3.8	nch-pounds. where Class 4.6 4.6 0.7 (ft-lbs) 0.32 0.50 0.74 1.5 2.6 2.3 4.3	All other to -Tens -Tens Dry plein K = 0.20 (ft-lixs) 0.59 0.59 0.87 1.8 3.0 2.7 5.0	Tighter Lubed Dry K=0.15 K (ft-lbs) (f 0.73 1.1 1.7 3.4 5.3 9.7	tionshi ss 8.8 8.8 bing Torque = 0.17 K t-tlos) (0.82 1.3 1.9 3.9 6.6 6.0 11	onds: K = 1 K = 1 K = 1 F for Me p for Me = 0.20 K = ft-bbs) (ft 0.97 1 1.5 1 2.3 2 4.5 4 7.7 6 7.7 7 13	1.15 for T 1.17 for 2 20 for o etric F Cla Cla Tighte bed Dm 0.15 K (bs) (0. 6 4 3 6 4	ubricate inc plate ain and aste iss 10, 10,9 10,9 10,9 10,9 10,9 10,9 10,9 1	d" conditions d and dry co dry condition mers 9 0 0 0 1 4 2 2 3 2 6 5 11 10 19	Class Class Tighteni Lubed K = 0.15 (ff-lbs) 1.2 2.8 5.7 9.7 8.8 16	D=N F=C mg Torque Dry plain K=0.20 (ft-lbs) 1.8 2.5 3.8 7.6 13 12 22
Torque valu	ues for 1/4 ues calcul	4 and 5/16 ated from Nominal F Dia (mm) 3.5 4 5 6 7 8	ormu 0.5 0.6 0.7 0.8 1 .25 1	Tigh Tigh Lubed K = 0.15 (ft-lbs) 0.28 0.44 0.66 1.3 2.3 2.1 3.8 5.9	nch-pounds. where Class 4.6 (4.6) tening Toro Dry Plated (ft-lba) 0.32 0.50 0.74 1.5 2.6 2.3 4.3 6.6	All other to -Tensi -Tensi -Tensi -Tensi -Xve	Tighter Lubed Dry K = 0.15 K (ft-lbs) (f 0.73 1.1 1.7 3.4 5.8 5.3 9.7 15	tionshi ss 8.8 8.8 Plated Dr = 0.17 K t-lbs) (0 0.82 1.3 1.9 3.9 6.6 6.0 11 17	e y plein 1.5 4.5 4.5 20 0 mds. K = K = K = K = K = K = K = K =	0.15 for 1 1.17 for 2 1.20 for o etric F Cla Cla Cla Director F Cla Cla Director F Cla Cla Director F Cla Director F Director F Cla Director	ubricate lain and aste iss 10,1 10.9 10.9 10.9 10.9 10.9 10.9 10.9 11.2 1.9 2.7 5.5 9.4 8.6 16 24	d* conditions d and dry cc dry condition mers 9 Dry plain (ft-libs) 1.4 2.2 6.5 11 10 19 29	Class Class Tighteni Lubed K = 0.15 (ft-lbs) 1.2 1.9 2.8 5.7 9.7 8.8 16 25	$\begin{array}{c} D=N\\ F=C\\ \\ \hline \\ 12.9\\ \hline \\ 1.6\\ \hline \\ 2.5\\ \hline \\ 3.8\\ \hline \\ 7.6\\ \hline \\ 13\\ \hline \\ 12\\ \hline \\ 22\\ \hline \\ 34\\ \end{array}$
Torque valu	ues for 1/4 ues calcul	4 and 5/16 ated from Nominal F Dia. (mm) 3. 5. 6 5. 7 7 8 8 8 8	ermu itch 0.5 0.6 0.7 0.8 1 1.25 1 1.25	Tigh Tigh Lubed K = 0.15 (ft-lbs) 0.28 0.44 0.66 1.3 2.3 2.1 3.8 5.5	nch-pounds. where Class 4.6 (4.6) tening Torr Dry Plated K = 0.17 (ft-lbs) 0.32 0.50 0.74 1.5 2.6 2.3 4.3 6.8 6.2	All other to -Tensi -Tensi -Tensi -Tensi - - - - - - - - - - - - -	Tighter Lubed Dry (ft-lbs) (0.73 1.1 1.7 3.4 5.8 5.3 3.7 15 14	tionshi ss 8.8 8.8 8.8 8.8 8.8 8.8 91sted Dr 91sted Dr 9	ends. K = K = F = F for Me F = p for Me E = p plain LU = 0.20 (R 0.97 1 1.5 1 2.3 2 4.5 4 7.7 6 7.0 7 13 20 1 19	1.15 for T 1.17 for 2 1.20 for o etric F Cla Cla Cla Cla Cla Cla Cla Cla	ubricate lain and aste lain and aste lass 10; 10.9 10.9 10.9 10.9 10.9 10.9 10.9 10.9	d* conditions d and dry cc dry condition mers 9)) (ft-libs) 1.4 2.2 6.5 11 10 19 29 27	Class Class Tighteni Lubed K = 0.15 (ft-lbs) 1.2 1.9 2.8 5.7 9.7 8.8 16 5.7 25 24	$\begin{array}{c} D=N\\ F=C\\ \\ \hline \\ \\ \hline \\ \\ \hline \\ \\ \hline \\ \\ \\ \\ \\ \\ \\ \\$
Torque valu	ues for 1/4 ues calcul	4 and 5/16 ated from Nominal R Dia. (mm) 3.5 4 5 6 8 7 8 8 7 8 8 10	ormu itch 0.5 0.6 0.7 0.8 1 .25 1 1 .25 .25	Tigy Tigy Lubed K = 0.15 0.28 0.44 0.66 1.3 2.3 2.1 3.8 5.5 11	nch-pounds. where Class 4.6 4.6 4.6 0.7 (ft-lbs) 0.30 0.74 1.5 2.3 4.3 6.6 6.2 13	All other to -Tensi -Tensi -Ty plain K = 0.20 0.38 0.59 0.38 0.59 0.38 0.59 0.38 0.59 0.38 0.59 0.38 0.59 0.38 1.8 3.0 2.7 5.0 7.3 15	Tighter Lubed Dry K = 0.15 K 0.73 1.1 1.7 5.8 5.3 9.7 15 14 29	tionshi ss 8.8 8.8 8.8 8.8 8.8 9 June Torque Plated Dr = 0.17 K 1.3 1.9 1.3 1.9 3.9 6.0 6.0 11 17 16 33	ands. K = K = F = F for Me F = 0.20 K = 1.5 1 (2.3 2) 4.5 4 (7.7 6) 7.0 7 13 20 2) 19 39	1.15 for 17 1/20 for 0 20 for 0 btric F Cla bed Can bed Can be	ubricate lain and aste ass 10.7 10.9 10.9 10.9 11.2 1.9 2.7 5.5 9.4 8.6 16 12 24 23 48	d* conditions d and dry cc dry condition mers 9 0 0 0 0 0 0 0 0 0 0 0 0 0 0 0 0 0 0	Class Class Tighteni Lubed K = 0.15 (ft-lbs) 1.2 1.9 2.8 5.7 9.7 8.8 16 25 24 49	D=N F=C provide the second sec
Torque valu	ues for 1/4 ues calcul	4 and 5/16 ated from lominal F Dia. (mm) 3.5 4 5 6 7 8 8 7 8 8 10 10	ormu itch 0.5 0.6 0.7 0.8 1 1.25 1 1.25 1.25 1.5	ries are in 1 ia T=KDF, v Tigb Lubed K = 0.15 (ft-lbs) 0.28 0.44 0.66 1.3 2.3 0.44 0.66 1.3 2.1 3.8 5.9 5.5 11 11	nch-pounds, where Class 4.6 4.6 000 Ptening Torc Dup Ptated K = 0.17 (ft-lbs) 0.32 0.50 0.74 1.5 2.6 2.3 4.3 6.6 6.2 13 12	All other to -Tensi -Tensi -Tensi -Tensi - - - - - - - - - - - - -	Tighter Lubed Dry K=0.15 K (ft-lbs) (0.73 1.1 1.7 3.4 5.3 9.7 15 14 29 28	tionshi ss 8.8 8.8 8.8 8.8 8.8 8.8 91sted Dr 91sted Dr 9	onds: K = 1 K = 1 K = 1 F or Me F or M	1.15 for T 1.17 for 2 1.20 for o etric F Cla Cla Cla Cla Cla Cla Cla Cla	ubricate lain and aste lain and aste lass 10; 10.9 10.9 10.9 10.9 10.9 10.9 10.9 10.9	a" conditions d and dry co dry condition mers 9 0 0 0 0 0 0 0 0 0 0 0 0 0 0 0 0 0 0	Class Class Tighteni Lubed K = 0.15 (ft-lbs) 1.2 1.9 2.8 5.7 9.7 8.8 16 5.7 25 24	$\begin{array}{c} D=N\\ F=C\\ \\ \hline \\ \\ \hline \\ \\ \hline \\ \\ \hline \\ \\ \\ \\ \\ \\ \\ \\$
Torque valu	ues for 1/4 ues calcul	4 and 5/16 ated from Nominal F Dia (mm) 3.5 4 5 6 7 8 8 8 7 8 8 10 10 12	ormu itch 0.5 0.6 0.7 0.8 1 .25 1 1 .25 .25	Tigy Tigy Lubed K = 0.15 0.28 0.44 0.66 1.3 2.3 2.1 3.8 5.5 11	nch-pounds. where Class 4.6 4.6 4.6 0.7 (ft-lbs) 0.30 0.74 1.5 2.3 4.3 6.6 6.2 13	All other to -Tens -Tens Dry plein K = 0.20 (ft-lixs) 0.38 0.59 0.87 1.8 3.0 2.7 5.0 7.8 7.3 15 14	Tighter Lubed Dry K = 0.15 K 0.73 1.1 1.7 5.8 5.3 9.7 15 14 29	tionshi ss 8.8 8.8 8.8 8.8 8.8 8.8 8.8 8.8 8.8 8.8	onds. K = 1 K = 1 K = 1 F or Me p for Me = 0.20 K = ft-lbs) (ft. 0.97 1 1.5 1 2.3 2 4.5 4 7.7 6 7.0 7 13 20 1 20 7 19 39 7 71	1.15 for "1 / 17 for 2 / 120 for 0 / 17 for 2 / 120 for 0 / 0 / 0 / 0 / 0 / 0 / 0 / 0 / 0 / 0	ubricate lain and aste ass 10, 10,9 10,9 10,9 10,9 10,9 10,9 10,9 1	d* conditions d and dry cc dry condition mers 9 0 0 0 0 0 0 0 0 0 0 0 0 0 0 0 0 0 0	Class Class Tighteni Lubed K = 0.15 (ft-lbs) 1.2 1.9 2.8 5.7 9.7 8.8 16 25 24 49 47	$\begin{array}{c} D=N\\ F=C\\ \\ \hline \\ mg Torque\\ \hline $
Torque valu	ues for 1/4 ues calcul	4 and 5/16 ated from Dia. (mm) 3.5 4 5 6 8 7 8 8 7 8 8 10 12 12	ermu atch 0.5 0.6 0.7 0.8 1 .25 1 .25 1.5 .25 1.5 .75	Tigs are in i lie T=KDF, v Lubed K = 0.15 (ft-lbs) 0.28 0.44 0.666 1.3 2.3 2.1 3.8 5.9 5.5 5.5 11 11 20 19	nch-pounds, where Class 4.6 4.6 4.6 0.7 (ft.lbs) 0.30 0.74 1.5 2.3 4.3 6.6 8.2 3 12 12 23 22 21	All other to -Tensi -Tensi -Tensi -Tensi -Tensi -Tensi 	Tighter Lubed Dry K = 0.15 K (ft-lbs) (1 0.73 1.1 1.7 3.4 5.3 9.7 15 14 14 29 28 53 51 49	Itionshi ss 8.8 8.8 9.8 Plated Dr Plated Dr 0.82 1.3 1.9 3.9 6.8 6.0 11 17 16 33 32 60 58 55	onds: K = 1 K = 1 K = 1 F for Me = 0.20 K = 1.5 1 2.3 2 4.5 4 7.7 6 7.7 7 6 7.7 6 7.7 6 7.7 6 7.7 6 7.7 7 6 7.7 6 7.7 6 7.7 6 7.7 7 7.0 6 7.7 7 7.0 7.0 7 7.0 7.0 7.0 7.0 7.0 7.0 7.0 7.0 7.0 7.0	1.35 for 71 /17 for 2 2.20 for 0 o betric F C Cli bed on 0.15 K 0.0 6 6 6 6 6 6 6 6 6 6 6 6 6 6 6 6 6 6	ubricate inc plated lain and aste iss 10,9 10.9 10.9 10.9 10.9 10.9 10.9 10.9 10.	d* conditions d and dry cc dry condition mers 9 0 0 0 0 0 0 0 0 0 0 0 0 0 0 0 0 0 0	Class Class Tighteni Lubed K = 0.15 (ft-lbs) 1.2 1.9 2.8 5.7 9.7 8.8 16 25 24 49 47 89	$\begin{array}{c} D=N\\ F=C\\ \\ \hline \\ \\ \\ \\ \\ \\ \\ \\ \\ \\ \\ \\ \\ \\ \\ \\ \\$
Torque valu	ues for 1/4 ues calcul	4 and 5/16 ated from lominal F Dia. (mm) 3.5 4 5 6 7 8 8 7 8 8 7 10 10 12 12 12 14	ermu atch 0.5 0.6 0.7 0.8 1 .25 1.5 .25 1.5 .25 .25	Tigo Tigo Lubed K = 0.15 (ft-lbs) 0.28 0.44 0.66 1.3 2.3 2.1 3.8 5.9 5.5 11 11 21 21 20 19 26	nch-pounds, where Class 4.6 4.6 000 Ptated K = 0.17 (ft-lbs) 0.32 0.50 0.74 1.5 2.6 2.3 4.3 6.6 6.2 13 12 23 22 21 29	All other to -Tens -T	Tighter Lubed Dry K=0.15 K (ft-lbs) (0.73 1.1 1.7 3.4 5.3 9.7 15 14 15 15 14 29 28 53 51 49 66	tionshi ss 8.8 8.8 8.8 8.8 8.8 8.8 8.8 8.8 8.8 8.8	onds: K = 1 K = 1 K = 1 F or Me F or M	1.15 for "1 / 17 for 2 / 120 for 0 of 0 / 17 for 2 / 120 for 0 of 0 / 120 for 0 of 0 / 120 for 0 / 0 / 120 / 0 / 0 / 0 / 0 / 0 / 0 / 0 / 0 / 0 /	ubricate inc plate lain and asst 10. 10.9 10.9 10.9 10.9 11.2 1.9 1.2 2.7 5.5 9.4 8.6 16 24 45 86 16 23 48 85 16 23 48 85 10 10 9.4 10 10 10 10 10 10 10 10 10 10 10 10 10	a" conditions d and dry co dry condition mers 9 0 0 0 0 0 0 0 0 0 0 0 0 0 0 0 0 0 0	Class Class Tighteni Lubed K = 0.15 (ft-lbs) 1.2 2.8 5.7 9.7 8.8 16 25 24 49 47 89 81 111	D=N F=C mg Torque Dry plain K=0.20 (tt-lbs) 1.8 2.5 3.8 7.6 13 12 22 34 31 66 62 119 113 100 148
Torque valu	ues for 1/4 ues calcul	4 and 5/16 ated from Nominal F Dia (mm) 3.5 4 5 6 7 8 8 8 7 8 8 8 7 10 12 12 12 12 14 14	ormul tch 0.5 0.6 0.7 0.8 1 1.25 1.25 1.25 1.5 1.5 1.5 1.5 1.5 1.5 1.5 1.	Tigh Is T=KDF, v Tigh Lubed K = 0.15 (ft-lbs) 0.28 0.44 0.66 1.3 2.3 2.1 2.1 2.1 2.1 2.1 2.1 2.1 2.1 2.1 2.1	nch-pounds, where Class 4.6 (4.6) tering Torc Dry Flated (1.15) 0.32 0.50 0.74 1.5 2.6 2.3 6.6 6.2 13 12 23 22 21 23 22 21 23 32	All other to -Tensi -Tensi -Tensi -Tensi -Tensi 	Tighter Lubed Dry K=0.15 K (ft-lbs) (j 0.73 1.1 1.7 3.4 5.8 5.3 9.7 15 14 29 28 53 51 14 29 28 53 51 49 66 72	tionshi ss 8.8 8.8 8.8 8.8 8.8 8.8 8.8 8.8 8.8 8.8	onds. K = K = F =	1.15 for "1 / 17 for 2 / 120 for o o o otric F C / 120 for o o o otric F C / 120 for o o o otric F C / 120 for o o o otric F / 120 for o otr	ubricate inc plate lain and to.9 10.9 10.9 10.9 10.9 10.9 10.9 10.9 10	a" conditions d and dry co dry condition mers 9 Dry plain (ft-lbs) 1.4 2.2 6.5 11 10 19 29 27 56 53 101 97 93 127 138	Class Class Tighteni Lubed K = 0.15 (ft-lbs) 1.2 1.9 2.8 5.7 9.7 8.8 16 25 24 49 85 81 111 121	$\begin{array}{c} D=N\\ F=C\\ \\ \hline \\ \\ \\ \\ \\ \\ \\ \\ \\ \\ \\ \\ \\ \\ \\ \\ \\$
Torque valu	ues for 1/4 ues calcul	4 and 5/16 ated from Vominal F Dia (mm) 3 3 5 4 5 6 6 6 7 7 8 8 8 7 7 8 8 8 7 10 10 12 12 12 12 14 14 14	ormul tch 0.5 0.6 0.7 0.8 1 .25 1.25 1.25 1.5 .25 1.5 .25 1.5 .25 1.5 .25 1.5 .25 1.5 .25 1.5 .25 .25 .25 .25 .25 .25 .25	Tigh Tigh Lubed K = 0.15 (ft-lbs) 0.28 0.44 0.66 1.3 2.3 2.1 3.8 5.9 5.5 11 11 11 20 19 26 28 30	nch-pounds. where Class 4.6 (4.6) tening Toro Dry Plated (ff-lbs) 0.32 0.50 0.74 1.5 2.6 2.3 4.3 6.6 6.2 13 12 23 22 21 29 22 21 29 23 34	All other to -Tensi -Tensi -Tensi -Tensi -Tensi 	Tighter Lubed Dry 0.73 1.1 1.7 3.4 5.8 5.3 9.7 15 14 29 28 53 51 49 66 72 72 78	tionshi ss 8.8 8.8 Plated Dr = 0.17 K t-libs) (0.82 1.3 1.9 3.9 6.8 6.0 11 17 16 33 32 60 58 55 75 82 88	unds. K = 1 K = 1 K = 1 F F p for Me Image: Comparison of the com	1.15 for "1 / 17 for 2 / 120 for o btric F C Cle Cle Cle Tighte bed Do (15 K K) 0.015 K K) 0.015 K K / 10 / 10 / 10 / 10 / 10 / 10 / 10	ubricate inc plate lain and 10.9 10.9 10.9 10.9 10.9 10.9 10.9 11.2 1.9 1.2 2.7 5.5 9.4 45 86 82 79 108 82 79 108 117 128	d* conditions d and dry cc dry condition mers 9 0 0 0 0 0 0 0 0 0 0 0 0 0 0 0 0 0 0	Class Class Tighteni Lubed K = 0.15 (ft-lbs) 1.2 1.9 2.8 5.7 9.7 8.8 16 25 24 49 47 49 49 49 49 49 49 85 81 1121 130	$\begin{array}{c} D=N\\ F=C\\ \\ \hline \\ mg Torque\\ \hline \\ \hline \\ Dry plain\\ \hline \\ K=0.20\\ (ft-lbs)\\ \hline \\ 1.6\\ \hline \\ 2.5\\ \hline \\ 3.8\\ \hline \\ 7.6\\ \hline \\ 13\\ \hline \\ 12\\ \hline \\ 22\\ \hline \\ 34\\ \hline \\ 31\\ \hline \\ 66\\ \hline \\ 62\\ \hline \\ 119\\ \hline \\ 113\\ \hline \\ 106\\ \hline \\ 148\\ \hline \\ 161\\ \hline \\ 173\\ \hline \end{array}$
Torque valu	ues for 1/4 ues calcul	4 and 5/16 ated from Dia. (mm) 3.5 4 5 6 8 7 7 8 8 7 10 12 12 12 14 14 14 14 16	ormul atch 0.5 0.6 0.7 0.8 1 .25 1 .25 1.5 .25 1.5 2 1.5 1.5 2 1.5 1.5 1.5 1.5 1.5 1.5 1.5 1.5	Tigs are in i is T=KDF, v Lubed K = 0.15 (ft-lbs) 0.28 0.44 0.666 1.3 2.3 2.1 3.8 5.9 5.5 5.5 11 11 11 21 20 20 20 20 20 30 50	nch-pounds, where Class 4.6 4.6 4.6 10,50 0,74 1,5 2,6 6,6 6,2 3 4,3 6,6 6,2 3 4,3 6,6 6,2 3 4,3 6,6 6,2 3 4,3 6,6 6,2 3 4,3 4,3 6,6 6,2 3 4,3 4,3 6,5 6,5 7 12 23 22 23 22 24 29 32 34 57	All other to -Tensi -Tensi -Tensi -Tensi -Tensi 	Tighter Lubed Dry K = 0.15 K (ft-lbs) (0.73 1.1 1.7 3.4 5.3 9.7 15 14 29 28 53 51 14 29 28 53 51 14 29 28 53 51 14 29 28 53 51 14 29 28 53 51 14 29 28 53 51 28 53 51 28 53 51 51 51 51 51 51 51 51 51 51 51 51 51	B.8 B.8 Plated Dr Dr 1.13 1.9 1.3 1.9 3.9 6.8 6.0 11 17 16 33 32 60 55 55 75 82 88 146 146	onds: K = 1 K = 1 F = 1 F for Me F = 1 F for Me F = 1 F =	1.15 for 71 1.20 for 0 betric F Cic bed on 0.15 K 0 0.15 K 0 0.15 K 0 0.15 K 0 0.15 K 0 0 0.15 K 0 0 0 15 K 0 0 0 0 0 0 0 0 0 0 0 0 0	ubricate inic plate lain and asste iss 10,1 10.9 10.9 11.2 1.9 1.2 1.9 1.2 5.5 5.5 8.6 16 24 23 8.6 8.6 117 10.9 2.7 5.5 8.6 8.6 117 10.9 2.7 5.5 8.6 8.6 117 10.9 2.7 5.5 8.6 117 10.9 2.7 5.5 8.6 117 10.9 2.7 5.5 8.6 8.6 117 10.9 10.9 10.9 10.9 10.9 10.9 10.9 10.9	d* conditions d and dry cc dry condition mers 9 0 0 0 0 0 0 0 0 0 0 0 0 0 0 0 0 0 0	Class Class Tighteni Lubed K = 0.15 (ft-lbs) 1.2 2.8 5.7 9.7 9.7 8.8 16 25 24 49 47 89 81 1111 121 23 24 24 25 81 111 1300 215	$\begin{array}{c} D=N\\ F=C\\ \\ \hline \\ \\ \\ \\ \\ \\ \\ \\ \\ \\ \\ \\ \\ \\ \\ \\ \\$
Torque valu	ues for 1/4 ues calcul	4 and 5/16 ated from lominal F Dia. (mm) 3.5 4 5 6 7 8 8 7 8 8 7 8 8 7 10 12 12 12 12 12 12 14 14 14 14 16 16	ormul atch 0.5 0.6 0.7 0.8 1 .25 1.5 .25 1.5 2 1.5 1.5 2 1.5 1.5 1.5 1.5 1.5 1.5 1.5 1.5	rites are in 1 ia T=KDF, v Tigb Lubed K = 0.15 (ft-lbs) 0.28 0.44 0.66 1.3 2.3 0.44 0.66 1.3 2.1 3.8 5.9 5.5 11 11 21 20 19 26 28 30 50 47	nch-pounds, where Class 4.6 4.6 0.7 (ft-lbs) 0.32 0.50 0.74 1.5 2.6 2.3 4.3 6.6 6.2 13 12 23 22 21 29 32 24 29 32 34 57 53	All other to -Tens	Tighter Lubed Dry K=0.15 K (ft-lbs) (0.73 1.1 1.7 3.4 5.3 9.7 15 14 15 15 14 29 28 53 51 14 29 28 53 51 14 29 28 53 51 14 29 28 53 51 14 29 28 53 51 129 121	tionshi ss 8.8 8.8 8.8 8.8 8.8 8.8 8.8 8.8	onds: K = 1 K = 1 K = 1 F or Me F or M	1.15 for "1 / 17 for 2 / 120 for o o o o o o o o o o o o o o o o o o	ubricate inc plate lain and asst 0.1 10.9 10.9 10.9 10.9 10.9 11.2 1.9 1.2 1.9 1.2 2.7 5.5 9.4 8.6 16 24 45 86 16 22 48 85 10 108 117 128 128 117 128 128 117 128 128 117 128 128 117 128 128 117 128 128 117 128 128 117 128 128 117 128 128 117 128 128 117 128 128 117 128 128 117 128 128 128 128 128 128 128 128 128 128	a" conditions d and dry co dry condition mers 9 0 0 1.4 2.2 3.2 6.5 11 10 19 29 27 56 53 101 19 29 27 56 53 101 19 29 27 56 53 101 19 29 27 27 58 53 101 19 29 27 27 28 23 20	Class Class Tighteni Lubed K = 0.15 (ft-lbs) 1.2 2.8 5.7 9.7 8.8 16 25 24 49 47 89 81 111 121 121 121 120 25 202	D=N F=C mg Torque Dry plain K=0.20 (tt-lbs) 1.8 2.5 3.8 7.6 13 12 22 34 31 66 62 119 113 100 148 161 173 287 269
Torque valu	ues for 1/4 ues calcul	4 and 5/16 ated from Nominal F Dia (mm) 3 3.5 4 5 6 7 8 8 5 6 7 8 8 7 8 8 7 10 12 12 12 12 12 12 12 14 14 14 14 16 18	ormu atch 0.5 0.6 0.7 0.8 1 .25 1.5 .25 1.5 2 1.5 1.5 2 1.5 1.5 1.5 1.5 1.5 1.5 1.5 1.5	rites are in 1 is T=kOF, v Tigh Lubed K = 0.15 (ft-lbs) 0.28 0.44 0.66 1.3 2.3 2.1 3.8 5.5 11 11 21 20 19 26 28 30 50 50 47 73	nch-pounds, where Class 4.6 (4.6) tening Toro Dry Flated (ft-lbs) 0.32 0.50 0.74 1.5 2.6 2.3 4.3 6.6 6.2 13 12 23 22 21 23 22 21 23 32 34 57 53 53 53 53 53	All other to -Tens -T	Tighter Lubed Dry K=0.15 K (ft-lbs) (1 0.73 1.1 1.7 3.4 5.8 5.3 9.7 15 14 29 28 53 51 14 29 28 53 51 49 66 72 78 121 187	tionshi ss 8.8 8.8 8.8 8.8 8.8 8.8 8.8 8.8 8.8 8.8	onds. K = 1 K = 1 K = 1 F for Me F 9 for Me 0.97 10.20 K = 6 1.5 1.5 4 2.3 2.3 2.3 2.3 2.3 2.3 2.3 2.3 2.3 2.3 2.0 7.1 39 -7 7.1 66 65 -65 996 1 104 1 171 1 161 1 24.9 2	1.15 for "1 / 17 for 2 / 120 for o o o otric F C / 120 for o o o otric F C / 120 for o o o otric F C / 120 for o o o otric F / 120 for o o o otric F / 120 for o o o o o o o o o o o o o o o o o o	ubricate inc plate lain and aste lais 10.0 10.9 10.9 10.9 10.9 10.9 10.9 10.9	a" conditions d and dry co dry condition mers 9 Dry plain (ft-lbs) 1.4 2.2 6.5 11 10 19 29 27 56 53 101 97 93 27 58 53 101 97 93 27 58 53 101 97 93 27 58 53 53 101 97 93 27 58 53 53 101 97 93 27 58 53 53 53 53 53 53 53 53 53 53 53 53 53	Class Class Tighteni Lubed K = 0.15 (ft-lbs) 1.2 1.9 2.8 5.7 9.7 8.8 16 25 24 49 85 81 111 121 130 215 202 313	$\begin{array}{c} D=N\\ F=C\\ \\ \hline \\ \\ \\ \\ \\ \\ \\ \\ \\ \\ \\ \\ \\ \\ \\ \\ \\$
Torque valu	ues for 1/4 ues calcul	4 and 5/16 ated from Nominal F Dia (mm) 3 3.5 4 5 6 8 7 7 8 8 5 6 7 7 8 8 7 10 10 12 12 12 12 12 12 14 14 14 14 16 18 18	ormul 0.5 0.6 0.7 0.8 1 .25 1.5 .25 1.5 2 5 1.5 2 1.5 1.5 1.5 1.5 1.5 1.5 1.5 1.5	Tigh Tigh Lubed K = 0.15 (ft-lbs) 0.28 0.44 0.66 1.3 2.3 2.1 0.28 0.45 (ft-lbs) 0.28 0.28 0.45 (ft-lbs) 0.28 0.45 1.3 2.3 2.1 1.1 21 20 19 26 28 30 50 47 73 65	nch-pounds. where Class 4.6 (4.6) tening Toro Dry Plated (ft-lba) 0.32 0.50 0.74 1.5 2.6 2.3 4.3 6.6 6.2 13 12 23 22 24 23 22 21 29 32 34 57 53 82 73	All other to ave Dry plein k = 0.20 (ft-lbs) 0.38 0.59 0.38 0.59 1.8 3.0 2.7 5.0 7.3 15 14 28 26 25 34 0 67 62 97 86	Tighter Lubed Dry K = 0.15 K (ft-lbs) (1 0.73 1.1 1.7 3.4 5.8 5.3 9.7 1.5 14 29 28 53 51 14 29 28 53 51 14 29 28 53 51 14 29 28 53 51 14 29 28 53 51 14 29 28 53 51 14 129 129 121 187 167	tionshi ss 8.8 8.8 Plated Dr = 0.17 K t-lbs) (0 0.82 1.3 1.9 3.9 6.6 6.0 11 17 16 33 32 60 58 55 75 82 88 146 137 212 189	onds. K = K = F =	1.15 for "1 / 17 for 2 / 120 for o betric F C / 120 for o trighten bed Dotd / 120 for o 0.15 K (10 / 10 / 10 / 10 / 10 / 10 / 10 / 10	ubricate inc plate lain and 10.9 10.9 10.9 10.9 10.9 10.9 11.2 1.9 2.7 5.5 9.4 48 8.6 16 24 23 48 86 82 79 108 117 126 803 270	d* conditions d and dry cc dry condition mers 9 0 0 0 0 0 0 0 0 0 0 0 0 0 0 0 0 0 0	Class Class Tightenii Lubed K = 0.15 (ft-lbs) 1.2 1.9 1.2 1.9 2.8 5.7 9.7 8.8 5.7 9.7 8.8 5.7 9.7 8.8 16 25 24 49 85 81 11 121 130 215 209 313 279	$\begin{array}{c} D=N\\ F=C\\ \\ \hline \\ p=0\\ \hline p=0\\ \hline \\ p=0\\ \hline $
Torque valu	ues for 1/4 ues calcul	A and S/16 ated from Dia. (mm) 3.5 4 5 6 8 7 7 8 8 7 10 12 12 12 12 12 12 14 14 14 14 14 16 16 18 20	ormu atch 0.5 0.6 0.7 0.8 1 .25 1.5 .25 1.5 2 1.5 1.5 2 1.5 1.5 1.5 1.5 1.5 1.5 1.5 1.5	rites are in 1 is T=kOF, v Tigh Lubed K = 0.15 (ft-lbs) 0.28 0.44 0.66 1.3 2.3 2.1 3.8 5.5 11 11 21 20 19 26 28 30 50 50 47 73	nch-pounds, where Class 4.6 (4.6) tening Torc Dry Flated (ft-lbs) 0.32 0.50 0.74 1.5 2.6 2.3 4.3 6.6 6.2 13 4.3 6.6 6.2 13 12 23 22 21 23 22 21 23 34 57 53 53 53 53 53	All other to -Tens -T	Tighter Lubed Dry K = 0.15 K (ft-lbs) (0.73 1.1 1.7 3.4 5.3 9.7 15 14 14 29 28 53 53 51 14 29 28 53 53 51 14 29 28 53 51 14 29 28 53 51 14 29 28 53 51 14 29 28 53 51 14 29 28 53 51 14 29 28 53 51 51 51 51 51 51 51 51 51 51 51 51 51	Itionshi ss 8.8 8.8 9.8 Plated Dr Plated Dr 0.82 1.3 1.9 3.9 6.8 6.0 11 17 16 33 55 75 82 88 146 137 212 163 306	onds: K = 1 K = 1 K = 1 F or Me = 0.20 K = t-tbs) (ft- 0.97 1 1.5 1 2.3 2 4.5 4 7.7 6 7.7 6 7.1 6 8 9 9 9 1 104 104 1 104 104 104 104 104 104 104 104 104 104	1.15 for "1 / 17 for 2 1.20 for 0 / 17 for 2 2.20 for 0 / 17 for 2 1.20 for 0 / 17 for 2	ubricate inc plate lain and aste lais 10.0 10.9 10.9 10.9 10.9 10.9 10.9 10.9	a" conditions d and dry co dry condition mers 9 Dry plain (ft-lbs) 1.4 2.2 6.5 11 10 19 29 27 56 53 101 97 93 27 58 53 101 97 93 27 58 53 101 97 93 27 58 53 53 101 97 93 27 58 53 53 101 97 93 27 58 53 53 53 53 53 53 53 53 53 53 53 53 53	Class Class Tighteni Lubed K = 0.15 (ft-lbs) 1.2 1.9 2.8 5.7 9.7 8.8 16 25 24 49 85 81 111 121 130 215 202 313	$\begin{array}{c} D=N\\ F=C\\ \\ \hline \\ \\ \\ \\ \\ \\ \\ \\ \\ \\ \\ \\ \\ \\ \\ \\ \\$
Torque valu		4 and 5/16 ated from lominal F Dia. (mm) 3.5 4 5 6 8 7 8 8 7 8 8 7 10 12 12 12 12 12 12 12 14 14 14 14 14 14 14 16 16 16 18 20 20	ormul atch 0.5 0.6 0.7 0.8 1 .25 1.5 .25 1.5 2 1.5 2 1.5 2 1.5 2 1.5 2 1.5 2 1.5 2 1.5 2 1.5 2 1.5 2 1.5 2 1.5 2 1.5 2 5 5 2 5 5 2 5 5 2 5 5 2 5 5 5 5 5 5 5 5 5 5 5 5 5	Tigs are in 1 Itigs are in 1 Itigs are in 1 Lubed K = 0.15 (ff-lbs) 0.28 0.44 0.66 1.3 2.3 5.5 11 11 21 20 5.5 11 11 21 20 5.5 11 11 21 20 50 47 73 65 1011 91	nch-pounds, where Class 4.6 4.6 0.7 (ft-lbs) 0.32 0.50 0.74 1.5 2.6 6.6 6.2 13 12 23 22 23 4.3 6.6 6.6 6.2 13 12 23 22 21 29 32 22 34 34 57 53 82 73 3 82 73 115 104	All other to -Tens -	Tighter Lubed Dry K = 0.15 K (ft-lbs) (0.73 1.1 1.7 3.4 5.3 9.7 15 14 14 29 28 53 53 51 14 29 28 53 53 51 14 29 28 53 51 14 29 28 53 51 14 29 28 53 51 14 29 28 53 51 14 29 28 53 51 14 29 28 53 51 51 51 51 51 51 51 51 51 51 51 51 51	tionshi ss 8.8 8.8 8.8 8.8 8.8 8.8 8.8 8.8	onds: K = K = F = F for Me F = F	1,15 for "1 "1,17 for 2 2 1,20 for 0 of 1,17 for 2 2 1,20 for 0 of 1,17 for 2 2 1,20 for 0 of 1,12 0 of 1,	ubricate inc plate lain and asst 10.1 10.9 10.9 10.9 10.9 10.9 11.2 1.9 1.2 1.9 1.2 2.7 5.5 9.4 8.6 16 22 23 48 86 16 22 23 48 85 100 108 110 126 23 270 126 126 126 126 126 126 126 126 126 126	a" conditions d and dry co dry condition mers 9 0 0 14 14 2.2 3.2 6.5 11 10 19 29 27 56 53 101 19 29 27 56 53 101 19 29 27 56 53 101 19 29 27 56 53 101 19 29 27 56 53 101 19 29 27 56 53 101 19 29 27 56 53 101 19 29 27 56 53 101 19 29 27 56 53 101 101 29 29 27 56 53 101 101 29 29 27 27 56 53 101 101 29 29 27 27 56 53 101 101 29 29 27 56 53 101 101 29 29 27 56 53 101 101 29 29 27 56 53 101 101 29 29 27 56 53 101 101 29 29 27 56 53 101 101 29 29 27 56 53 101 101 29 27 56 53 101 101 29 27 56 53 101 101 29 27 56 53 101 101 29 27 56 53 101 101 29 27 56 53 101 101 29 27 56 53 101 101 27 56 53 101 101 27 27 56 53 101 101 27 27 56 53 101 101 27 27 56 53 101 101 29 27 57 56 53 101 101 27 27 56 53 101 102 27 56 53 101 102 27 27 56 53 101 102 27 56 53 101 102 27 57 56 53 101 102 27 57 56 53 101 102 27 57 56 53 101 102 27 57 56 53 101 102 27 57 56 53 101 102 27 57 56 53 101 102 57 102 57 102 102 102 102 102 102 102 102 102 102	Class Class Tighteni Lubed K = 0.15 (ft-lbs) 1.2 1.9 2.8 5.7 9.7 8.8 16 25 24 49 47 89 85 81 111 121 120 2313 275 202 313 275 202 313 275 202	$\begin{array}{c} D=N\\ F=C\\ \\ \hline \\ \\ \\ \\ \\ \\ \\ \\ \\ \\ \\ \\ \\ \\ \\ \\ \\$
Torque valu		4 and 5/16 ated from lominal F Dia. (mm) 3.5 4 5 6 7 8 8 7 7 8 8 7 7 8 8 7 10 10 12 12 12 12 12 12 12 12 12 12 12 12 12	ormul atch 0.5 0.6 0.7 0.8 1 25 1.5 25 1.5 2.5 1.5 1.5 1.5 1.5 1.5 1.5 1.5 1	Ties are in 1 Iie T=kOF, v Tigt Lubed K = 0.15 (ft-lbs) 0.28 0.44 0.66 1.3 2.1 3.8 5.9 5.5 11 21 20 19 26 28 30 50 47 73 65 101 91 vulated es	nch-pounds, where Class 4.6 4.6 0.7 (ft-lbs) 0.32 0.50 0.74 1.5 2.6 6.6 6.2 13 12 23 22 23 4.3 6.6 6.6 6.2 13 12 23 22 21 29 32 22 34 34 57 53 82 73 3 82 73 115 104	All other to -Tens -Tens -Tens -Tens -Tens -Tens - - - - - - - - - - - - -	rque values a ion Relat Cla Cla Cla Cla Cla Cla Cla Cla	tionshi ss 8.8 8.8 8.8 8.8 8.8 8.8 8.8 8.8 8.8 8.8	onds: K = K = F = F for Me F = F	1.15 for "1 / 17 for 2 / 17 for 2 / 17 for 2 / 12 / 17 for 2 / 12 / 17 for 2 / 12 / 12 / 17 for 2 / 12 / 12 / 12 / 12 / 12 / 12 / 12 /	ubrioate inc plate lain and aste lain and 10.9 10.9 10.9 10.9 10.9 10.9 11.2 1.2 1.2 1.2 2.7 5.5 9.4 48 8.6 116 22 23 48 8.6 116 24 23 48 8.6 110 120 8 110 120 8 110 10.9 2.7 5.5 7 9 110 2.7 5.5 7 9 110 2.7 7 5.5 7 9 110 2.7 7 5.5 7 9 110 2.7 7 5.5 7 9 110 2.7 7 5.5 7 9 110 2.7 7 5.5 7 9 110 2.7 7 5.5 7 9 110 2.7 7 5.5 7 9 110 2.7 7 7 10 2.7 7 7 10 2.7 7 7 10 2.7 7 7 10 2.7 7 7 7 10 2.7 7 7 7 10 2.7 7 7 7 9 4 4 8 .6 117 112 2.7 7 9 4 4 8 .6 117 112 2.0 7 7 112 2.7 7 7 10 8 .6 117 112 2.7 7 7 9 .4 8 .6 117 7 10 8 .6 117 112 2.7 7 9 .4 8 .6 117 112 2.0 7 7 9 .4 8 .6 117 112 2.0 7 7 9 .4 8 .6 117 112 2.0 7 7 9 .4 8 .6 117 112 2.0 7 7 9 .4 8 .6 117 112 2.0 7 7 9 .4 8 .6 117 112 2.0 7 7 9 .4 8 .6 117 112 2.0 7 7 9 .4 8 .6 117 112 2.0 7 9 .4 8 .6 117 112 2.0 7 9 .4 8 .6 117 112 2.0 8 .6 117 112 2.0 8 .6 117 10 8 .6 117 10 8 .6 117 10 8 .6 117 10 8 .6 117 10 8 .6 117 10 8 .6 117 10 8 .6 117 10 8 .6 117 10 8 .6 117 10 8 .6 117 10 8 .5 10 8 .5 10 8 .5 10 8 .5 10 8 .5 10 8 .5 10 8 .5 10 8 .5 10 8 .5 10 8 .5 10 8 .5 10 10 8 .5 10 10 10 8 .5 10 10 10 10 10 10 10 10 10 10 10 10 10	d* conditions d and dry co dry condition mers 9 0 0 1.4 2.2 6.5 11 10 19 29 27 56 53 101 19 29 27 55 53 101 97 93 3127 138 148 245 318 449 449 449 140ns	Class Class Tighteni Lubed K = 0.15 (ft-lbs) 1.2 1.9 2.8 5.7 9.7 8.8 16 25 24 49 85 81 111 121 130 215 81 111 121 130 215 24 47 89 85 81 111 121 130 215 24 47 89 85 81 111 121 130 215 24 47 89 85 81 111 121 130 215 24 47 89 85 81 111 121 130 215 24 47 89 85 81 111 121 130 215 24 47 89 85 81 111 121 130 215 24 47 89 85 81 111 121 130 215 24 47 89 85 81 111 121 130 215 24 47 89 85 81 111 121 130 215 24 81 111 121 130 215 202 313 279 437 394 D = Nomini	$\begin{array}{c} D=N\\ F=C\\ \\ \\ \\ \\ \\ \\ \\ \\ \\ \\ \\ \\ \\ \\ \\ \\ \\ \\ $

@ 6F=75H-CBF97CAA9B85H-CBG

89G7F=DH=CB	5 DD@7 5 H+C B	;9B9F5@GD97 = -75H=CB	F97CAA9B898 AC6 <i>=</i> @@t6F <i>=</i> 75BH
V¦æ&o[¦ÁR^妿ĕ∣&&∙	Ü^∙^¦ç[ã	RÖËG€Ô TØÁTFFHÍÊÄTFFIF ØÞPTGÔFHIÖÁØØÞPG€FD	T[àậh-)ĭãáíÁiGi
T[,^\AP^妿ĕ && Ô[åÁ/^{]^¦æĕ` ^^ Þ[¦{æ‡Á/^{]^¦æĕ`	● Á€»ØÁÙæċďÄV]	QùUÁ ÍÁO5,68ÉY^æ÷HÉŠ[,Á^{] RÖHG€Ô TØÁTFFHÍÉATFFIF ¢ÞÞÞÁT¢CÔF5HIÖÁ175Þ₽¢€FÞ	T[àậ4ÖVÒÁ≂ÍT T[àậ∔ĭãaÁiGi
Þ[¦{æ‡Á^{]^¦æež Pāt@ÁU]^¦æe3a]*Á⁄^	`¦^∙Áτĺ »ØÂĴæċdË\/] ·{]Ě40Ea[ç^ÁĴ€»Ø	ØÞPÁTGÔFHIÖÁ,ØÞPG€FD QùUÁIÍÁO5,68∄Y^æ¦ QùUÁ∓€€ÁO5,68∄Y^æ¦	T[àậÁÖVÒÁŒÍ T[àậÁÖVÒÁ∓ÌT
ئæijĨÁÜ^æŀÍÕ^æià[¢	Õ¦^æ^	ÚŒIJÂŨ^}c@@ca&AÔ¢d^{ ^ Ú¦^∙∙`¦^ÁÕ^ælÁŠ`à^	T[àậÁÙPÔÁÍÍYËD€ T[àậÁFÙ^}co@ca&ÁÕ^ad-
Ô`cc^¦ÂÙ@eeơÆAÕ¦[`}å Ü[^¦ÂÙ@eeơ4Ç21 æaa]D	Õ¦^æ•^ Ã Õ`}	Šão@ã{ËÔ[{] ^ơ^ Ò¢d^{^ÁÚ¦^••`¦^ ÞŠÕQÄÄÄQÙUÁHG€	T[àậ*¦^æ•^ÁÔTËÙ
Ö¦ãç^ÁÙ@eedÓ[č] ^¦ Ç2 aãa[Áe9)åÁÜ[cæl^D	Õ¦^æ^∕ÃÕ`}	Šãc@ã{ËÔ[{] ^¢ Ò¢d^{ ^ÁÚ¦^••`¦^ ÞŠÕCÁGÁÉÁQÙUÁHG€	T[àậ*¦^æ•^AỐTËÙ
Ö¦ãç^ÁÙ@eeoÁŸ[∖^Ê Wëbjājo∕BAÛc`àÁÙ@eec	Õ¦^æ^∕ÃÕ`}	Šãc@ã{ËÔ[{] ^¢ Ò¢d^{ ^ÁÚ¦^••`¦^ ÞŠÕCÁGÁÉÓQÙUÁHG€	T[àậ*¦^æ•^AÔTËÙ
Ö^&∖ÂĴ]∄,å ^ÁÇÜ[œel^D	Õ¦^æ^Æ`}	Vãt^¦ÁÚæloÁÙ]jājå ^ÁŠčà¦a&æa);c ÚæloÁ⊃č{à^¦Á€ÎÍ €€€€	T[à‡ña@ÁÙPÔÁGG€
ŮŎŎÁIJU VŒIJŸ	Tæĝ	c^}æ)&^ÁÙ^&cą[}ÁË∓€	

A 5 = BH9 B 5 B 7 9

DC @M75F6CB5H9'75F9'/ 'A5=BH9B5B79

V@:Á] ¦[] ¦āt cæ¦^Á/MX.Áæ) åÁOEa ¦æe ā[} ÁÜ^+ã cæ) c⁄+*` ¦-æ&^Á&[ææ]; * Á[} ÁÙPOÒŠÖÙÁÙWÚÒÜÔUO5VÒÖÁ] [|^&æà[}æ&^ • ãt } ãa3&æ) d^Áā[] ¦[ç^+Á]^ ¦-{ ¦{ æ} &^ÈÚ^¦ā[å ã&Á&|^æ] ā] * Á* • ā] * Á' i] ^¦Á] ¦[&^å*` ¦^+Áæ) åÁ&[{] ææâi|^Á&|^æ} ^¦+Áæ^ |^&[{ { ^} å^åÁa[Á, ¦[|[] * Á, ^¦çã&^Áã^ÈVã ^¦ÁÔ[¦] ÈÅ[| ^&æàà[} ææ^ÁáaÁWÚÒÜÔUO5VÒÖÁ[} Áa[c@Á*ãa^+È

7 @95 B=B; H<9 GI D9F7 C5H <5 F8!7 C5H

- CÈ W+ā] * ÁsaÁ [-oÁ&][o@á, ¦Á][} * ^Ê* ^} d^ Á, æ @ás@ Á @ ^oát[Á][^} Ásāoása) å Á* ¦ā[^Ása) å Áā] ^Á, ^||Á, ão@á&| ^æ) Á ; æ* \È
- HÈ V[Á,¦^ç^}ơ´, æe^\'Á][ccā,*Éás@;¦[`*@;Áå;¦^Á, ãc@á&@æe;[ã:Á,¦Á&^||`|[•^Á][}*^È
- IÈ Cīç[ãåÁv@Á•AÁ,-Áæà¦æ•ãçAÁk|^æ}^¦+Éá``^^*^^ Áæà;å⊕¦Á;c@¦Ák|^æ;ð;*Áð] |^{ { ^} } •Åæà;åæ; à∱^;Å{ & àÅ; à∱ c@/Á&[æā;*È

7 @95 B=B; `5; 9 BHG`K < =7 < `<5 J9`699 B`: CIB8`HC`69`7 CAD5 H=6 @9`IB89 F`@56 CF5 HCFM 7 CB8 =H=CBG.

″ CE`^[`•ÂÛ[|`cāį}•Áį-ÂÙ[æ]•Áæ)åÁÖ^♂\'*^}o•

	Yậiå^¢	V[]ÁR[à	R[^	T ¦ÈÉÔ ^æ)
	Øæ)ææetã	Ø[¦{ č æák€J	Ù`{æ¢ãt@¢∕ÖFG	Ó¦`&[å^&ãå
"	U¦*æ)æAÛ[ç^}o Óčc' ∕Ô^ [•[ç^ Þ^ ^&[ËÚ æA^¦	S^¦[•^} ^ V″ ¦&[Ấ €] G	P^¢^ Ê82ÈJÈÄÍÍI	Þæ}@o@ækýXTBÚ/Ю́¦æå^D

″CE48[@2|• T^c@29)[| @[]¦[]^|

CE|Á^•ãã ǎa‡Á;¦*æ) ã&Á[lç^} o•Á @[ǎlàà^Á^{ [ç^åÅ ão@áæÁ^&[}åæ}^Áð] •^È

; F5::**+**=F9ACJ5@

Ó č |Á&^||[•[|ç^ÁG;|¦Á^{ [çæ‡Á;|Á,æā]orÉ4,æd\ā]*Á,^}ÁB;\•É4a]•ca3&,É4xc&ÈDÁ/@:Á•^Á;-Á;æ•\ā]*Áæa]^É5æå@•ãç^Áæa]^ [¦Áā]\Á^{ [çæ‡Á;[]•Á,[¦\Á,^||Á;¦Áãcā]*Á,~Á;|åÁ,^æc@;\^åÁ,æa3;orÈ

A المعلم محلم المعلم ا المعلم ال محلم المعلم ال المعلم المحلم محلم المعلم المعل محلم المعلم الم ممالم

ŬØÖÁÜU VOEÜŸ


Tæn∄ c^}æ)&^ÁÛ^&ca[}}ÁÉF


A 5 - B H9 B 5 B 7 9

F97CAA9B898': =@@=B; '=BGHFI7H=CBG': CF'<M8F5I @=7' F9G9FJC=FG

Y @}Áậ|ā) * Á; ¦Á&@ & ā) * Á;@ Á; āļÁ(^ ç^ |Ê&@ Á`}āñÁ @ţ` |å à^Á] æ\^åA[} AæÁ|^ç^|Á•`¦-æ&^ÊÆ•@ c**C::** ÉAæ) å æ|[____Á`~æ&a} Aæá|^ç^|Á•`¦-æ&\ÊÆ•@ c**C::** ÉAæ) å æ|[____Á`~æ&a} Aæá] Aæí A&[_A&[_[ká[Áæ[a`a`} o de^{^{}}]^!æč`|^È W•^Á & æč aā] A´__ @}A !^{ [[çā] * Á c@ Á] !^••``¦ã ^ å à!^æc@ !ÉÅÖ[Á, [cÁ] |æ&^Á-æ&^Á[, ç^!Á[]^}ā] * Á, @} !^{ [cā] * Ás!^æc@ !ÉÅ

GÁ`[`¦Á!^•^¦ç[ālÁ@œeÁ[}^A¢rā®Aá"|æ•₽D^{{]^}æč¦^ *æ*^KÁÁ/@Á!^•^¦ç[ãlÁ:@`|åÁà^Áā||^åÁ[ÁœA&^}c'¦ [ÁœÁā®Á*]æ•Á[}ÁœÁãà^Á[Áœ^Áæ}\ĚÁÖ[Á][c [ç^¦Ëā]|ĔÁGÁ@Ácæ}\ÁœeÁ[[Á[`&@Á]āÊÁœÁ*¢&^•• { æÂà^Á*¢]^||^åÁœ[`*®bœÁ;¦^•••`¦ã^åÁa¦^朦





F9D@57=B; `=B!H5B?`<M8F5I@=7`:=@+19F

Š[[•^}Åc@A{[`¦Aà[|orA[}Åc@A{[]A&[ç^¦A[_Ac@Aā]c'] @[`•ā]*ÈÁ/`¦}A&[ç^¦A&[`}c^¦Ë&|[&\,ã*^A`}cāA&[ç^¦Aa ⊣^^ÈÜ^{ [ç^Aaa}àA'^]|a&A^Aā]c'!ÈÜ^]|a&AA[]A&[ç^¦ aa)åA&[ç^¦Aà[|orAa]A[]][•ãc^A[¦å^¦AaeA^{[]c^aÈ




ÙØÔÁÜU VŒÜŸ

Tæn∄ c^}æ) &^ÂÙ^&ca‡} } Á ËFG

F9D@57=B; '<=; < DF9GGIF9'<M8F5I@=7':=@H9F'9@9A9BH

ÁQ) • ` !^Á • ^ • c*{ Á @æ Á à^^} Á • @ cÁ å[, } Á æ) å å^] !^••` ¦ã^àÈĂ Š[&æc^Á P∄ @Á Ú!^••` ¦^Á Øặc'! @` • ȝ * ÈÔ[} -ȝ { Ác@æć@ Á^|^{ ^} choœc⁄æ Áæà[` c⁄c[à^Áȝ • cæh^åÁ (æc&@• Ác@ Á^|^{ ^} choœc⁄æ Áæà[` c⁄c[à^Áȝ • cæh^åÁ (æc&@• Ác@ Á^|^{ ^} choœc⁄æ Áæà] ` feêê AÇ [!¦åÁឿ ^ ÁF€€Ê PÖ€ JÁ{ [å^|DÁŠ[&æc^Ác@ Áà[cd[{ Á[-Ác@ ÁP∄ @ Ú!^••` ¦^ÁÓ[, |Ĕ₩• ȝ * Ác@ Áæ]] ![] ;ãæc^Á•] æ) }^! , '^} &@á! !Áæc&@ choġ åÁč !} ȝ * Á§ Áæó&[`] c*!&[&\ ,ā^ ![cæcậ] } ÊÛ[[\ ȝ * Áœc⁄æ A@ Aà] [dí [* ác@ Áæ]] ![] ; '* &@á! !Áæc&@ choġ åÁč !} ȝ * Á§ Áæó&[`] c*!&[&\ ,ā^ ![cæcậ] } ÊÛ[[\ ȝ * Áœc⁄æ Aæ] #Á] * Ág Áæó&[`] lDÁ^{ [c,^ c@ Aà[, |Á+[{ Ác@ Á@ æå ÈW/@ Áā• cÁ&[`] lDÁ^{ [c,^ c@ Aà[, |Á+[{ Ác@ Á@ æå ÈW/@ Áā• cÁ&[`] l^Á[cæcậ] * ȝ |Á^^{ { Ac@ Á@ æå ÈW/@ Áā• cÁ&[`] l^Á[[cç^ c@ Aà[, |Á+[{ Ác@ Á@ æå ÈW/@ Áā• cÁ&[`] l^Á[[cœ à] , |Á @ ` |â´A] ȝ Á!^^| ÈVæ ȝ * Ásæ^ A[cól[Áh][] Áœ à[, |É4] ā @Á^{ { [cậ * Ác@ Aa] , |Á+[{ Ác@ Á@ æå È



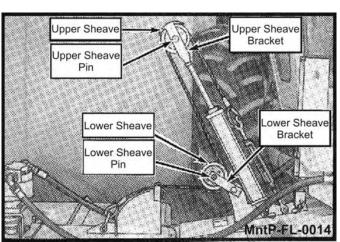
 $\begin{aligned} & \text{WARNING: Bowl will be full of oil! (AU[`|A@[A] [AU[{ A@[A] [A@[A] [A@[A] [ada @] | ada A@] + ada @] + ada AW[] + A

Ŭ@̈́ÒÁ̈́UVŒÜŸ

Tæn∄(c^}æ)&^ÁÙ^&ca[}}ÁÉFH

; F95G=B; 'H<9'I DD9F'5B8'@CK9F'G<95J9G

Š[&ææ^Ác@ Át¦^æ ^Á ^¦\•Á[}Ás@ Á^}å•Á[-Ás@ Át]]^¦ æ)åÁ|[,^¦Á•@æç^Á]ĝ=ÁæA;@(,}Áà^|[,ÈÁQb/&c Šãc@ã { ËD[{]|^¢Á O¢d^{ ^Á Ú¦^••`¦^Át¦^æ^ &[}-{!{ ĝ*Áq ÁÞŠÕOOEDUUÁHG€Á•]^&ãã&ææậ}}•Áĝq ^æ&@Á]ĝ,Áč}cājÁãaÁ]![dčå^•Á+]{{ Ác@ Á^}å•ÈÁV@•^ •@(čj&A^At¦^æ^åÅsæaậ`Áţ¦Áţ¦Á°ç^¦^ ÁQ°`¦•Áţ~ •^¦çã&AÈ




H=; < H9 B=B; `6 @5 8 9 `6 C @HG`5 B8 `8 =G? `6 C @HG

Œe^\¦Á^ç^\;^ÁÌÁ@Į`¦•ÁĮ,~Á;]^\æaāj}}Á[¦ÁåæājîÊko@∘Á}}ã^ à[|orÁæ);åÁåã`\Áa[|orÁ;@,`|åÁà^Áaã@e^}^åÁæiÁ[||[,•K

S}ã^ÁT[`}cāj*ÁÓ[|o•ÁÇHÁ^æÈEÁt[¦``^Át[Â`€€Á[ā/^åÁdÈ |à•È

Öãr∖ÁT[`}cā)*ÁÓ[|orÁÇÎÁræÈDÁ[¦``^Á{[ÁG€]Áå¦^Á¦ÁrÌ€ [ā/^åÁdÈDà•È




Ù@ÒÁIJU VŒÜŸ

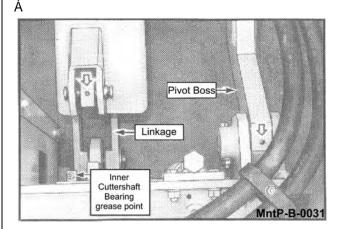
Tæn§jc^}æ)&^ÂÙ^&cã[}ÅËFI


; F95G=B; '=BB9F'5B8'CI H9F'8F5: H'695A'D=JCH'DC=BHG

Š[&ææ^Á@^Á¦^æ^ÁA'¦`•Á;}Á@^Á;}^iÁæ;åÁ;`⊄'¦Á妿æ à^æ{Á]ā¢[cÁà[••^•ÈĂQbb%aAŠãn@ã{ËÔ[{]|^¢ Ò¢d^{^Á¦^••`'|^Á'¦^æ^Á&]}-{!{};}ā;*ÁţÁ•ŠÕODEDUU HO€Á•]^&ãã&ææ‡]}•Á∄dţÁ^æ&A&(A`}dţÁ*¦^æ^]![d`å^•Á¦[{Ábj∄;o`EĂMÕ!^æ^Áæ‡|Á]āç[o•Á忇î`Á[¦ ^ç^\î^Â Á@;`!•Á;Á*^iç&A^È

Y ão@Ác@ Á&ĭ cc\¦Á@ æåÅ[] ^\^åÊÅ[[&ææ^Ác@ Á*¦^æ^ :^\\•Á[] Ác@ Á|ā] \æ*^Áæ}åÅ] ã;[cÁà[••^•ÈÅQ,b/8c Šão@ã { ËD[{]|^¢Á Ò¢d^{ ^Á Ú¦^••`¦^Át¦^æ^ &[] -{ !{ a}*Át[ÁÞŠÕ OĐËD)UÁHOEÁ*] ^&ãã&æatā] }•Á } cā/át] ![d`å^•Á![{ Ás@ Á} å•ÈÉY ão@á@ Á&` cc\¦Á@ æåÅaj Ás@å] [•ãtā] } Átivás Ást‡•[Á][••ãa|^Át[Át¦^æ^A&@ Á&]æóÅa^æ & î]aå^!Áæ}&@ !•Áæ}åÅ] āj•ĚÁÁÞ[, Áæå^Ác@ Á&` cc\ @ æåÁ^¢][•^Ác@ ÁA^{ æaj}ā*Á^!\•Á[} Ác@ Á&^& Acd [ā] \æ*^&Ásaj å{t}} Ás@ Á; cc\!Á?}åÅ, Ác@ Á&^ (āj å^!È








; F95G=B; DIAD8F=J9G<5:H7CID@9F

Y ãu@Áv}* āj ^ Áv ([]] ^ åÉv} • ` !^ Áå!ãç^ Áv @eeoÁœ‡ā } { ^} c à^ Á* ! æ9] āj * Á&[`] |^ ! Áæj åÁ• [ããāj * Áàæ&\ Áæj å Á-[! c@È Ô[`] |^ ! Á* @[` | å Á* | ã&^ Á+^^ | Á ãu@Áæj] ! [¢āj ææ^|^ ÁFD + [~ÁY} å Á] | æÈÉGÁ&[`] |^ ! Åå[^• Á [ó4 | ãå^Á+^^ |^ ɧj •] ^ &c - { ! Á[[• ^ Á] ` {] Á [[` } óÅa[| o• É[! Áåæξ æt ^ å Á[! Á[[• ^ &! æ) \ Á • @eeoÁ æåæj c^! EÁ Q b% & dEŠã@ã { Á Ô[{] |^¢ Ò¢d { ^ ÁU ! ^ • • ` !^ Á ! ^ æ ^ Á&[} - { { { [4] * Å[Á• ŠÕ @EEDU U HO€Á*] ^ &ãã&ææj } • Áj q Á&[`] |^! Á* ; æ ^ Áåæj ^ Á[! Án^* ā, * q Á] ! [d` å^ Á+! [{ Á^} å • EÁÕ!^ æ ^ Áåæaj ^ Á[! Á^ ç^! ^ Á] @ ` ! • EÖ[Á, [o∱, ç^! Á* ! ^æ ^ È





Ŭ@ŎÁIJU VŒÜŸ

Tæn∄ c^}æ) &^ÂÛ^&ca∦} Å Ë=Í

8F=J9'G<5:H'MC?9žI !>C=BH'/ 'GHI 6'G<5:H

Yão@Á^}*āj^Á•q[]]^åÉÁājb%&AŠão@ã{ËÔ[{]|^¢Á^¢d^{ ^Á]¦^••`\^Á*¦^æ^Á&[}_f'{āj*Áq[ÁÞŠÕODËDÙUÁHO€ •]^&ãã&eæāj}•Áajq[Á}āç^¦•æhÁnjājorÁæ)åÁr|ājÁ[\^Á}cāµÁ*¦^æ^Áæ]]^æ•ÁæaÁc@Á^憎Õ¦^æ^Ác@{ÁsæaậîÁr¦Árç^\^Â @[`¦•È



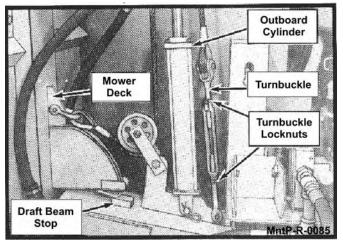


58>IGH+B; 'H<9'756@9'@+H

Ò¢ơ\åÁœÁ(``cà[æååÁ&`|ā]å^\Á`}ظهٰمُوْهُمْ إِنَّا مَالَمُوْهُمُ أَلَى اللَّهُمُ اللَّهُمُ اللَّهُمُ ﴿ `&@•ÁārÁ (إَ] ﴿ الْمُعَالِمُوَاللَّهُ الصَّحَةُ مُعَالِمُهُمُ اللَّهُ الْمُعَالِمُ اللَّهُ الْمُعَالِمُ الْم

NOTE: Make sure the cable turnbuckle is loose enough to allow the cylinder to reach full extension before the head reaches the stop.

Þ[, Á@; |åÁc@ Á@ æåÁæt æð], • Ók@ Á(t]] Áæ), å Átðt @c^} Ác@ c` !} à` &\ |^ Á` } dðjÁc@ Á&æå|^ Á&t @EŽŠ[, ^! Áæ), å Átæða c@ Á@ æå Át[Á&@ & Ác@ Áæå b` • ct ^} dĚV @ Á@ æå Á @t` |å d[` & @\$er Á(t] Åæn Ác@ Átæt ^ Átæt ^ Átæt ^ Åc@ Á&` |ð å ^! Á^ æ&@ • ~ || Át¢ c^} • at } EV at @c^} Át` !} à` &\ |^ Á[&\ Á,` o• Á ^ &` !^|` æc* ! Átæå b` • ct ^} cf `} ef `] /^ c^ È




Ù@ÒÁÜU VŒÜŸ

Tæn∄ c^}æ) &^ÂÙ^&cã[} }Á ËÊÎ

A5 = BH9B5B79


65 @@J5 @J9G

V@Aàæ|Açæqç^•AœAx@A@a¦æ`|&&A^•^¦ç[ãA{ æ Á,^^a d[Áà^Á&][●^åÁå`¦ā]*Á&^¦œæajÁ(æaj,c^}æaj,&^Á[¦Á^]æaa] | [&^å` |^• ĔH< 9 6 5 @@J5 @ 9 G AI GH 6 9 CD9 B fl UbX`Y`dUfU`Y`k]h\ j Uj YŁK <9B`HF57 HCF`=G F9!GH5FH98 CFK<9BH<9DAD=G 7 CID@98 HC A CHCF CF DHC Å 2000 Å , ã|Á^∙ĭ|oÁ§) Á&[{][}^} oÁæãµĭ¦^Â




; F95G=B; GD=B8 @

Š[&æe^Á*¦^æ•^Á~ãcāj*Áį}Áāj•ãå^Á[~Áå^&\Á@{č•āj*È Qb/8xxÁ Vãt^¦Á Ù]ā;å|^Á Šĩà¦a&æa;dÉA]æbxÁ } { à^| ÉÎÍI€€€€Á∄jq[Á[°]] Ĵajå|^Á@Q`• ∄,* ĎÁØã∥Åjão@Á|[°]à¦ã&æa); c `}cāļÁ|`à¦a&æa)oÁ,^^]∙Á[`oÁ[~Á§[]Á•]ājå|^Á•^æaÈ Š`à¦a&ææ^Á]ājå|^Á;^^\|^Á;¦Áç^¦^Á.€Á@Į`¦•Á;-Á•^È



H=; < H9 B=B; GD=B8 @9 6 C @HG

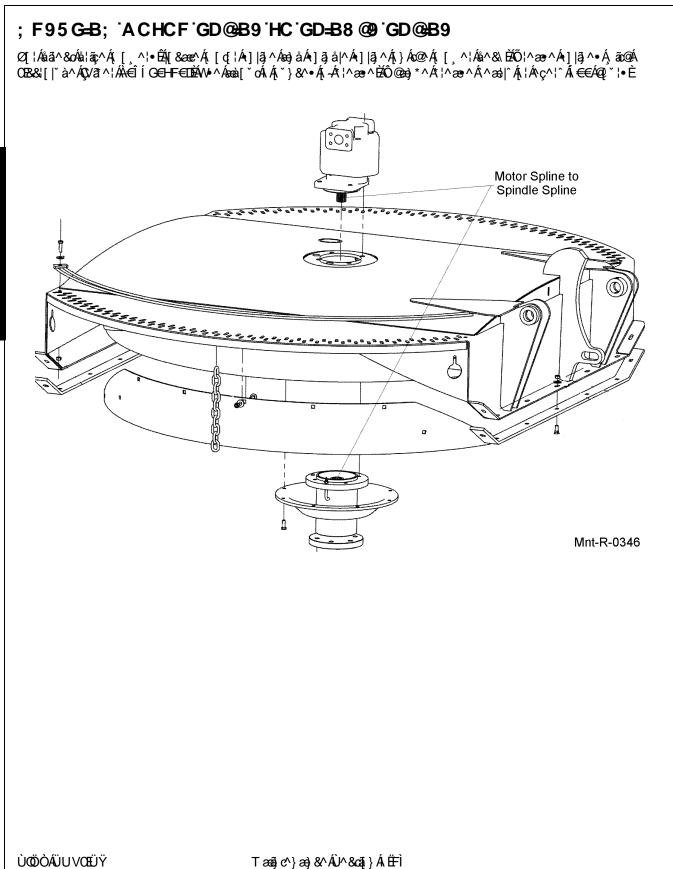
V@^Á1] ðjå|^Á([`}; cðj*Áà[|o•Á;@;`|åÁà^Á&@&\^åÁæ)å ¦^d; ¦``^åÅsæajî^Á; ¦Á^ç^\;^ÁF€ÁQ?` ¦•Á; ~Á^\çã&ÈM; |```^ c@ÁÇÎDÁà[| œÁ @ , } Áà^|[, ÁŢ ÁH Ï Áå¦^ ÁĽ ¦ Á+FÍ ÁŢ ā^å ~dĚ́là•È



ÙØÖÒÁÜU∨ŒÜŸ

Tæn∄ c^}æ) &^ÂÛ^&ca[i} Å ËËÏ

A 5 - B H 9 B 5 B 7 9



A 5 = BH9 B 5 B 7 9

6`UXYg

Ô@&& Áo@ ÁÓ|æå^• Á[¦Á&¦æ&] • Áæ) åÁ; ^ælÁæ) åÁÓ|æå^ÁÓ[|œ Á[¦Áæ] @}^•• É4åæajî ĚÓ|æå^• Á @``|åÁà^Á^] |æ&^åÁ; @}} c@^^&ad^^A, [| } A^¢&^••ãç^|^B&a^} dBa^^ { | { ^åBa^A, [| { ^åBA, | A, `oA, ~&aaaa} &^`E $\begin{array}{c} \acute{O}[aa^{a} \wedge \dot{A} \ @^{-}] |a \dot{A} a \dot{A} \ a \dot{A} \ \dot{A} \ \dot{A}] |a \dot{A} a \dot{A} \ \dot$ A CAUTION ¦^]|æ&∧Ác@Aà|æå^Áa[|o•ÉA,`o•Éaa)åÁ, æi@¦•È Tæ\^Á+v`¦^Ác@eÁ{[,_^¦Áà|æaå^•Áæb^Ác`¦}āj*Á&|[&\, ãr^Á, @}}Á|[[\āj* Important å[,} } Á+|[{ Ác@ Áq͡] Ì Á[-Ácoİz Á([, ^ HÈAQ[Í ||[, Ácoİz Á&[|| HÁ&[åā] * Á[] Áco@ @ å læi ja&Aqû • ^ • Áæj å Á,āīcā] * • Áq͡ Aj͡ æd ^ Á+ ` H^Áco@ Áy͡ [q͡ HÁæj å Á@ å æj Ja&= $@ \bullet^{\bullet} A_{abc}^{abc} A_{abc$ q[Á¦^å,Áãcāj*ĚÁÔ[}}^&cÁc@;Áà]`^Á@;•^Á&[}}^&cāj`,Á(]}^Áq[Ác@;Áå|`^ ~ãcā) * ĐĂV @`,Áà|æå^ Á![cæaā]; } Á[; } Ás@`,Á^æåj3 * Á^å*^ Á[, Ás@`,Á{[, ^¦Á*]@`,`|Å*]@`,`|å åãr&@æel*^Áo@Á&ĭơA(āæe^lãæelÁse;æêÁ+[{Áo@Átlæ&o[lÁse)åÁ[]^ĺæe[lĚÁ $\begin{array}{c} \mathbf{A}_{\mathbf{A}} & \mathbf{A}_{\mathbf{$ AWARNING &[`|`|^&q^ Áāj •,œe|jāj * Ác@`Á{ [dī '|Á] |^• •,` \^Áæj åÁ'^č '} Ă@ •,^• ĔŐ[}`c æ&c ^ [` | Áå^,æþ^ | Á|, | ÁOEpæ{ [ÁQ;å`•d´ãæþÁ{ | Á] ^ &ãáãAáp, -{ | { áæap, } Á; } Áo@`ÁQ;•^ ¦[čqāł*Ė A WARNING A ADVERTENCIA TO AVOID SERIOUS INJURY PARA EVITAR LESION SERIA AND DEATH FROM THROWN O MUERTE POR OBJETOS OBJECTS: LANZADOS: MAKE CERTAIN blades ASEGURE que las cuchillas giran rotate the correct direction en la dirección correcta. BLADE ROTATION ROTACIÓN DE CUCHILLAS Return Pressure Presión UÓÖ Retorno ÓŠWÒ ŮØÔÁIJU VOEÜŸ

FCH5FM?B≓9°F9D@579A9BH

 $\label{eq:FE_field} FE_{fi} = \int d^{A} \hat{A} + \int d^$

HÈ Š`à^Áo@^æå•Á,ão@éæj6ãë^ã^Ê4,[d;¦Á;ã4Á;¦Á*¦^æ•^È4Q,•œeļÁa[[o•Áo@][`*@Á}ã^ÁæjåÁå;ã·Á+[{Áá[od[{Áãâ^A, A åã\È4Q,•œeļÁ,^,Á^|-Ё[&\ã]*Á,`o•ÁæjåÁq;¦``^Áo@{Á;€€É4dĚ|à•È

IÈ V@AÁ}ãç^•Á@[č|åÁ,ā]*Á¦^^|^Á{[Áseà•[¦àÁ́@[&\•Á+[{Áã[]a&BoÁ;@}}Ádãā]*Á;àb%&o•ÈÁ

ÀWARNING Y PÒÞÁÔWWVQ ÕÆÒŒXŸÁÓÜWÙPĔSÞŒÒÁÓUŠVÙÂJPUWŠÖÁÓÒÁQ ÙÚÒÔVÒÖÆUWÜŠŸÁŒÖ ÜÒVUÜÛWÒÖÁ∕UÆ€Ĩ€ÆÖÜŸÁJÜ€€ÁJŒŠÒÖÁØVÈŠÓÙÈ

F9D@579A9BHC: FCH5FM8=G?

لاَ مَعْظَمُ اللَّهُ مَعْلَمُ اللَّهِ اللَّهِ مَعْلَمُ اللَّهُ مَعْلَمُ مَعْلَمُ مَعْلَمُ مَعْلَمُ مَعْلَمُ مُ مُعْزِعَ مُعْرِمُ مُعَامَ مُعَامَ مَعْلَمُ اللَّهُ مَعْلَمُ مَعْلَمُ مَعْلَمُ مَعْلَمُ مَعْلَمُ مَعْلَمُ مَعْلَمُ

 $V @ \dot{A}_{1} [o \dot{A}_{0} & \dot{A}_{1} \\ \dot{A}_{1} & \dot{A}_{2} \\ \dot{A}_{1} & \dot{A}_{2} \\ \dot{A}_{1} & \dot{A}_{2} \\ \dot{A}_{1} & \dot{A}_{2} \\ \dot{A}_{2} & \dot{A}_{2} \\ \dot{$

CEÁc@^æåÁ[&\ā]*Ásē*^}c4(æ`Ás^Ásē]]aðåÁt[Ás@^æå•Á;Áse|A([`}c3;*Ás[|o=Ás^-{;^Ase|A([`}c4;+Ase])aðaAt[Ase]^åÈÁ

8]g_gʻa i ghʻVY`]bgdYWNYX`XU]`miZcf`\Ujf`]bY`WUW_gʻVYhkYYbʻgd]bX`Y`a ci bhjb[`Vc`hgʻcf`Ufci bX`h\Y`_b]ZY a ci bhjb[`Vc`hg"H\YgY`WUW_gʻ]bX]WUhY`a YhU`ZUhj[i Y`WUi gYX`VmigYj YfY`UVi gY"=ZWUW_gʻUfY`dfYgYbh"h\Y X]g_ʻa i gh'VY`fYd`UWYX"

Q•]^&o&o&@&äā∖Á;[`}cā)*Áa[|orÁazaa‡^Á;@}Á&@&&ā]*Áa∄@⊘^••Á;~Áa|aæå^Á;[`}cā)*Áa[|orÈkāAakaáäā·\Á;[`}cā)*Áa[|oÆa |[[●^ÊaboÁ;`•oAa^Á^{ [Ç^åÊb@^>æå•Á&|^æ}^åÊ4;^•@Ác@^æåÁ[&&ā]*Áæ*^}oÁæ]]|ā∿åÊ&æ}åÁaã@e^}^åÁaã@e^}^Åá[]^¦Á;[]^¦Á;['`^ çaaj`^È

ĢÁæÁ}ã^Á;[`}@3*Áà[|oÆa`Á{[•^Êba@Ai^|-Á[&\ā]*Á;`oÁ;`•oÁa^Á^]|æ&AåÁæe Áæá æ^ćÂ,¦^&æčoã;}ÈŠŠ`à¦a&æe^Áo@^æå• ,ã@Áæ)aãi=^ã^Ê4;¦^æ•^Á;¦Á;[d;¦Á;ã)ÈÁ∪|æ&^Áa[|o•Ác@[`*@Á}}ã^Áæ)åÁåã\Á¦[{ Áà[cq[{Árãa^A,{~Áåã\ÈČQ•cæ||Ár^|~ |[&\ā]*Á,`orÁæ)åÁt[¦``^Áo@{ Át[€€ÁdĚÅà•È

- FÈ K5FB=B; .ÁH Y'X]g_'UcbY'k Y][\g'cjYf'%\$\$``Vg"ÁÓ^Á` \^Áão Á ^ â @Á&a) Áà^Á`]][\c^âÁà^-{ \^Áæcc^{] } (a) * q[Á^] |a&^ÈÀ/@Á • ^Á; ^&@a) ã { Á ậ|Á æ ^ Á^] |a&^{ { A ad}} ã { ^ A â} @A
- QÈ Ü^{ [ç^Ás@A´açAåãA`A`[č}cā)*Áå[|orÁsa)åÁs@Aåãã\Á¦[{Ás@A´]ājå|^È
- HÈ Q,∙cæ|Á,^, Ásáā ∖Áse) åÁse†a Ĩ}Á, ãc@Á, [`}cā) *Ás[|cÁ@|/•È
- IÈ CE,] | ^ ÁzeÁ@^æåÁ[&\]; * Ázē ^} ók[ÁzeļÁ, Áz@Á[[` } c]; * Azē ^ ka[| o Áze] åÁ]; cæļÁz@Aa[| o Áze] ` * @k@Aaā\È NOTE: Disk bolts must be Grade 8.
- ÍÈ Vãt@c^}Áa[|orÁa[,}Áæ);åAq[¦˘˘^Áq[Áçaqĭ^•Á,[c^åÈ
- ÎÈÙ^^Á}ã^Á^]|æ&^{ ^}ơ\$\$;•d`&qā;}•Á{¦Á^]|æ&ā;*Á@A}ãç^•Á;}q[Ás@A,^_Á&ã*\È

Ŭ@ÔÁÜU VŒÜŸ

Tæn∄ c^}æ)&^ÁÙ^&ca[}}Á Ë⊖€

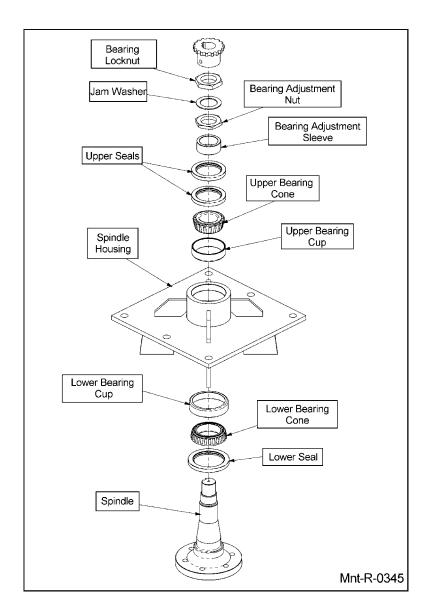
<95 J M 181 HM 1GD = B8 @9 15 GG9 A 6 @M = BGH5 @@5 H=C B 15 B8 16 95 F = B; 58 >1 GHA 9 BH

NOTE: The grease zerk and gussets are located on the top side of the spindle housing. Be sure the spindle is assembled correctly.

6 Y`gifY`hc`k YUf`YmY`dfchYWN]cb`UbX`ch\Yf`dfchYWN]jY`Yei]daYbh`Ug`bYYXYX`k \Yb`k cf_]b[`cb`gd]bX`Y UggYaV`m'

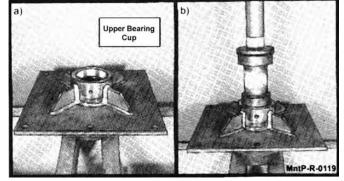
H<9 GD=B8 @ 5 GG9 A 6 @M

Ù^^Ás@e/Åsãeet'¦æ{Ás^|[,Á[¦Ásså^}cãa8ææaā[}Á[,Á]]]ajå|^ÁjætorÉÄ;@ah^Á^¦ça8a];*È



695F=B; =BGH5@@5H=CB

- FÈ Ú¦^••Á`]]^¦Áà^æjā *Á&`]Áã ([ÁœA•]ã å|^ @[`•ã *Á
- CÈ \\" \} Ác@ Át] āj å |^ Á@ ` āj * Ái ç^ \ Áæj å Áj \ ^•• Áāj Ác@ \ [[^ \ Áa^æiāj * Ás`] È
- HÈ Ú Jæ& Á G@ Á [^ \ Á à ^ æð a * Á & [} ^ Á a j Á G@ Á à ^ æð a * á &] È Á Þ ^ ¢ o Á] '^ • Á G@ Á ^ æd Á a d f a ' A G@ Á] a a | ^ @ ` a * È A V @ Á a } ^ \ Á [a A (Á c@ Á ^ æd Á { ` o Á à ^ Ö U Y Þ Ê Á (_ æd å Á c@ Á à ^ æd a * É A [Á ` à \ å & æd o f a * a * A c@ Á a * a * È
- IÈ Q.• cæl/Á@ Á] āj å |^ Áðj Á@ Á@ Ý• āj * ÉKŠāt @dî Áj ¦^•• c@ Á^} å Á[-Ác@ Á•] āj å |^ Ádţ Á• ^æcAc@ Ár] āj å |^ æt æðj • cÁ@ Áå^ædāj * Áðj } ^ ¦ Áæ&^ È




- ÍÈ V[°]¦À Ác@ Á[]ā;å|^Á@,[°]•ā;*Á;ç^¦ÁÇ]Á;[•ãā;}DÁæ;åÁā;|Á;ãc@Á/ã*^¦ÁÙ]ā;å|^Áаà¦ã&æ;óÁ;C;æċó,š`{à\â&;íI €€€€DÁ; c@ Á{[]Á\å*^Á; Ác@ Á]]^¦Ásà^æ}ā;*Á&"]È
- ĵÈÙ`]][¦XÁ@Aà[cq[{Á[-Ác@A`]3]å|^Áæ}åA;l^+•A´@A`]]^¦Aà^æ43]*Á&[}^Aæ}åAà^æ43]*Áæåb*4e^A;]3]å|^È

NOTE: The spindle housing must turn freely when seating the bearing cone and sleeve.

- Î È Ú¦^•• Áx@ Á; [Á]] ^¦Á^ 懕 Á§ q[Áx@ Á] āj å|^Á@ * āj * ĚV @ Á§ } ^¦Áāj Á; Áx@ Á* ^懕 Á; * óhà^ ÁNÚÉæç æ Â+[{ Áx@ Á* ^æ‡} Å; * å\ææj * ÉÅ [Á*¢&^•• Á; à l ææj ókæj Á* &æ] ^ È
- ÌÈQ•cæl/Á@Áa^ælaj*Áæåbš•q'^}cÁç@ajÁ, čdQ
 Á
 Á
 Á
 Á
 Á
 Á
 Á
 Á
 Á
 Á
 Á
 Á
 Á
 Á
 Á
 Á
 Á
 Á
 Á
 Á
 Á
 Á
 Á
 Á
 Á
 Á
 Á
 Á
 Á
 Á
 Á
 Á
 Á
 Á
 Á
 Á
 Á
 Á
 Á
 Á
 Á
 Á
 Á
 Á
 Á
 Á
 Á
 Á
 Á
 Á
 Á
 Á
 Á
 Á
 Á
 Á
 Á
 Á
 Á
 Á
 Á
 Á
 Á
 Á
 Á
 Á
 Á
 Á
 Á
 Á
 Á
 Á
 Á
 Á
 Á
 Á
 Á
 Á
 Á
 Á
 Á
 Á
 Á
 Á
 Á
 Á
 Á
 Á
 Á
 Á
 Á
 Á
 Á
 Á
 Á
 Á
 Á
 Á
 Á
 Á
 Á
 Á
 Á
 Á
 Á
 Á
 Á
 Á
 Á
 Á
 Á
 Á
 Á
 Á
 Á
 Á
 Á
 Á
 Á
 Á
 Á
 Á
 Á
 Á
 Á
 Á
 Á
 Á
 Á
 Á
 Á
 Á
 Á
 Á
 Á
 Á
 Á
 Á
 Á
 Á
 Á
 Á
 Á
 Á
 Á
 Á
 Á
 Á
 Á
 Á
 Á
 Á
 Á
 Á
 Á
 Á
 Á
 Á
 Á
 Á
 Á
 Á
 Á
 Á
 Á
 Á
 Á
 Á
 Á
 Á
 Á
 Á
 Á
 Á
 Á
 Á
 Á
 Á
 Á
 Á
 Á
 Á
 Á
 Á
 Á
 Á
 Á
 Á
 Á
 Á
 Á
 Á
 Á
 Á
 Á
 Á
 Á
 Á
 Á
 Á
 Á
 Á
 Á
 Á
 Á
 Á
 Á
 Á
 Á
 Á
 Á
 Á
 Á
 Á
 Á
 Á
 Á
 Á
 Á
 Á
 Á
 Á

695F=B; ⁵8>I GHA9BH

- FÈ Ô|æ{] Á@ Áa[cd[{ Á} à Å[Á@ Á] ā å |^Á^&` |^ Áa] æáşã^Á[Á@ Á] ā å |^Á@ ` • ā * Ás` |} • Á\^^|`È
- CÈ Ú[•ãā] } Áœ4(æť] ^ C38A Åàæe ^ Aåãæ 4/43 å å&æe[¦A[} Áœ [čc! Áåãæq(^c' ¦A[~Ác@ A•] ∄ å |^A@ č•∄ * ÈÅŠ[&æe^ c@ A*} å A[~Ác@ Aåãæ 4/5] å å&æe[¦Aæt æi] • cAc@ A|æeA*} å [~Ác@ Ai] ∄ å |^A•@eedÈA/@ Aåãæ 4/5] å å&æe[¦A; ∄|A, [, { ^æ č |^Aæs& č |æe^| ^Áa^æd ∄ * Á*} å Aj |æê È
- HÈ Vã @c^}Ás@Aá^ædā}*Áseåb*•q{^}cÁ;čÁ;dáÁs@;\^Áā €ÈEFGÁ5;&@á{[ç^{ ^}cá;@c}ás@áA]ā;å|^Á@;*•ā;* ã:Á;lã∿åÁ];ædåÁse;æ:Á¦[{Ás@:Áşã~Áseç•È
- IÈY@}Âv@¦^Ása ÁEÈEFCÁS3 &@Á\^^Á, |æê Ásà^ç,^^}Áv@ •]3]å|^Ása)åÁ@[`•3]*ÉÉS9 • cæa|Áv@ Ásà^æð3]*Á[&\Á`c Çc@3&\Á;`dDĚAP[|åÁv@ Ásaåb`•c3]*Á;`oÁ+^&`¦^|^Ása)å c3*@^}Áv@ Á[&\Á;`óAtÁtáà•ÉA, -Át[¦``^È



ÍÈ CE-cr¦Ás@A[&\Á`ó5a Ásat@cr}^åÉs@cl^Á;`•o5a^Á€ÈE€FA53,&@át[Á∈ÈE€HA53,&@át[Á∈ÈE€HA53,&@át[Ác]èA;Å@?}Áat@ch^Á;^ā;*Á]Á; c@A[]ā]å|^Á@;`•ā;*ĚÅ

ĢÁc@ Á*}åÁ; |æʿÁā; Á&[¦¦^&dÊÆEFÁB; &@Át[ÁEÌÈEFÁB; &@ÉÈà^}åÁæà•Á*]Á; }Áæa; Á; æ•@¦Át[Á; ¦^ç^}cÁc@Á[&\Á; ´cÁ+[{ |[[•^}]ā]*È

ĢÁc@ Á*}åÁ;|æ Á¥i Á¤ U VÁ&[¦¦^&dÊ4;[[•^} Á@ Á;[&\Á,čoÁæ)åÁč;¦}Ác@ Áæåbŏ•q{^}ơÁ;čoÁæ•Á^ččā^åÁæ)åÁ^Ёæã@^}Á@ |[&\Á,čdĚÜ^]^æeÁā•oÁ;ædó[,-Á;c*]Á ÈĂ

Ù@ÒÁIJU VŒÜŸ

Tæn (c^) æ) & ÁÙ^ & ca () Á ËGG

A 5 = B H9 B 5 B 7 9

85=@MTA5=BH9B5B79[·]G7<981 @9

V@^Á-{||[]] 3] * Á•^¦ça&^•Á•@[`|åÁà^Á]^¦-{|{ ^åÁåæanî^{;| Á^ç^\^ÂÌÁ@[`¦•Á[-Á•^¦ça&^ÊA-{||[]] 3] * Áo@ Áå^cæaan}^å { æanj c^}ænj &^Ænj •d`&aanj }•Ænj Áo@ Ánj ^¦æang ¦•Á; ænj `ænjÈ

- ´´´´´´´´ Ú`{] ÁÖ¦ãç^ÁÙ@eedxÁÔ@^&\Á[¦Á*}åÁj|æêÁ5jÁå¦ãç^•@eeoÁ5ak[ĭ]|^¦ÁeejåÁj`à¦ã&æe^ÁæeÁ.^¦\•È
- ´´´´´´Ô¦æə)\•@eeoÁscáæ)c^¦KÁQÁ^``ā]]^åÁ,ão@Á`àà^¦Á*¦[{{ ^orÁ&@ &\Á&[}åããā]}ÊÁ^]|æ&^ÁáA(ã•ā)*Á[¦Á åæ{æ*^åÈ
- ´´´´´´´ Úãç[oÁ][ð];o•KáQ);b∿&oÁ'¦^æ•^Á}}aā,ÀiāÁa‡j]^æ}•ÁæaÁ}å•È
- P^妿`|a&Á~āncāj*•KứÔ@&&\Á-{¦Á|^æ\•Á,ãnc@A]æ}^¦Á[¦Á&ædåà[ædåĚAVãt@z^}Á-āncāj*•Á[¦Á¦^]|æ&AÁ@{•^• ā[{ ^åãanez^|^
- ´´´´´´´ S}ãç^•k4Q•]^&cA{[¦A{ã•]}*A{¦A\$aa{æ*^åA}ãç^•Ê&@aa}*^AQ[}^A&[{]|^c^A^oD&eeA^^å^åÈ
- ´´´´´´´`Ó^|o= K4Ô@^&\ÐV&T@?^}ÐÜ^]|æ&^Áa^|o= Áæ= Á,^^å^åÈ
- بِهَهُ (AA ٽٽا) AA ھُھَ AA وَ اَعْلَى AA ھُھُ وَ اَعْلَى AA ھُھَ ھُھُ اَلَّٰهُ AA ھُھَ AA ھُھُ AA ھُھ AA و دوھ AA ھھ کُل الحمل AA ھُھ AA ھے) كُ
- ´´´´´´`P^妿ĕ|a&Á⁄2|ĭãaÁŠô^ç^|Kx0EáaÊÉãaÁ^`ĭāl^åÊÁj,^¦Á|ĭãaÁ^&[{{ ^}åæaãa[}●È
- َنَنَنَنَ لَكَمْ هُمَا مَعْهَا اللَّعْمَامُ المَعْطَمُ المَعْلَمُ اللَّهُ مُعْلَمُ مَعْلَمُ مَعْلَمُ مُعْلَمُ مُ مُعْطَامُ المَعْمَامُ المَعْمَامُ المَعْمَامُ المَعْمَامُ المَعْمَامُ المَعْمَامُ المَعْمَامُ مَعْلَمُ مُعْمَام مُعْطَمُ مُعْلَمُ مُعْمَامُ مَعْلَمُ مَعْلَمُ مَعْلَمُ مُعْمَامُ المَعْمَامُ مُعْمَامُ مُعْمَامُ مُعْمَامُ مُع
- ´´´´´´´`Ô`cc^¦AÛ@eexÁea)åAŐ¦[`}åAÜ[||^¦KAŐ¦^æe•^Áse•Ásj•d`&c^åÁsjÁc@e^Ási^cæa‡^åÁTæa5jc^}æ)&^AÛ^&ca[}È

Ù^¦ça&^Á,^¦-{|{ ^å/as`K```D```Á?[`|

T^@\¦K

AUjbhYbUbWY`GYWFjcb

 $\texttt{EE}/\texttt{Op} \hat{A}_{i} \neq \texttt{A}_{i}

Ŭ@ŎÁIJU VŒIJŸ

Tæn∄ (c^}æ) &^ÂÛ^&ca[i} } Ái ËGH

Ù@̈́ÒÆ̈́U∨ŒÜŸ

Tæn∄c^}æ}&^ÁÛ^&ca‡}ÁÉG

PARTS SECTION

PART NAME INDEX

PARTS ORDERING GUIDE

The following instructions are offered to help eliminate needless delay and error in processing purchase orders for the equipment in this manual.

1. The Parts Section is prepared in logical sequence and grouping of parts that belong to the basic machine featured in this manual. Part Numbers and Descriptions are given to help locate the parts and quantities required.

2. The Purchase Order must indicate the Name and Address of the person or organization ordering the parts, who should be charged, and if possible, the serial number of the machine for which the parts are being ordered.

3. The purchase order must clearly list the quantity of each part, the complete and correct part number, and the basic name of the part.

4. The manufacturer reserves the right to substitute parts where applicable.

 Some parts may be unlisted items which are special production items not normally stocked and are subject to special handling. Request a quotation for such parts before sending a purchase order.

6. The manufacturer reserves the right to change prices without prior notice.

NOTE: When ordering replacement decals, refer to the part numbers and descriptions listed in the safety section in the front of this manual.



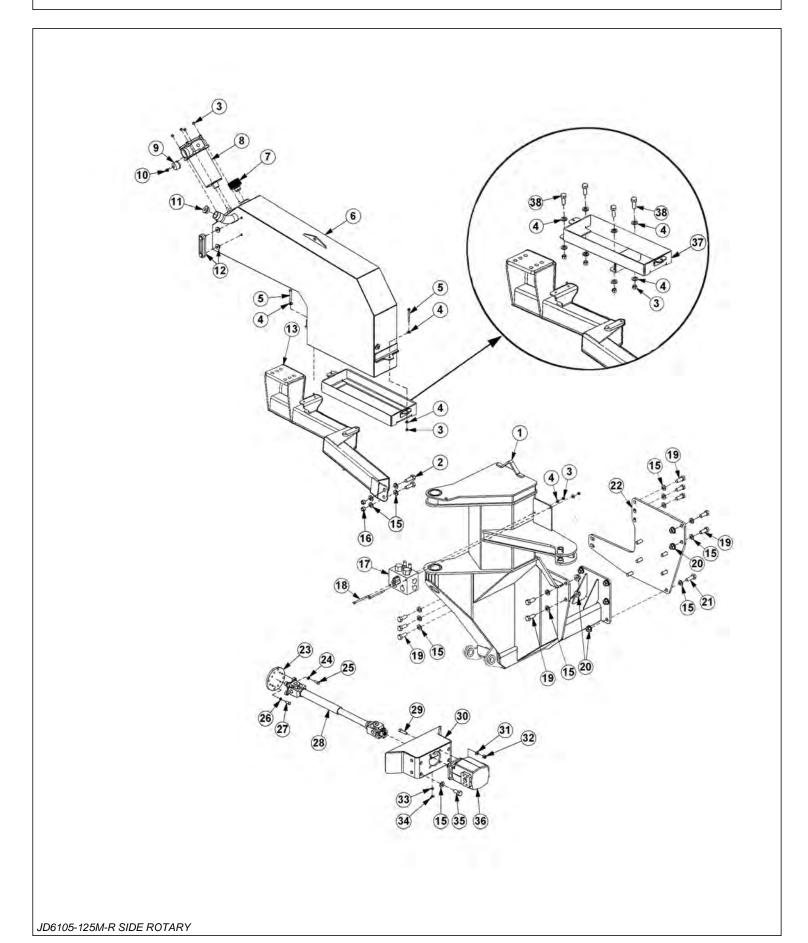
For maximum safety and to guarantee optimum product reliability, always use genuine **Tiger** replacement parts. The use of inferior replacement parts may cause premature or catastrophic failure which could result in serious injury or death.

Direct any questions regarding parts to:

Tiger Corporation

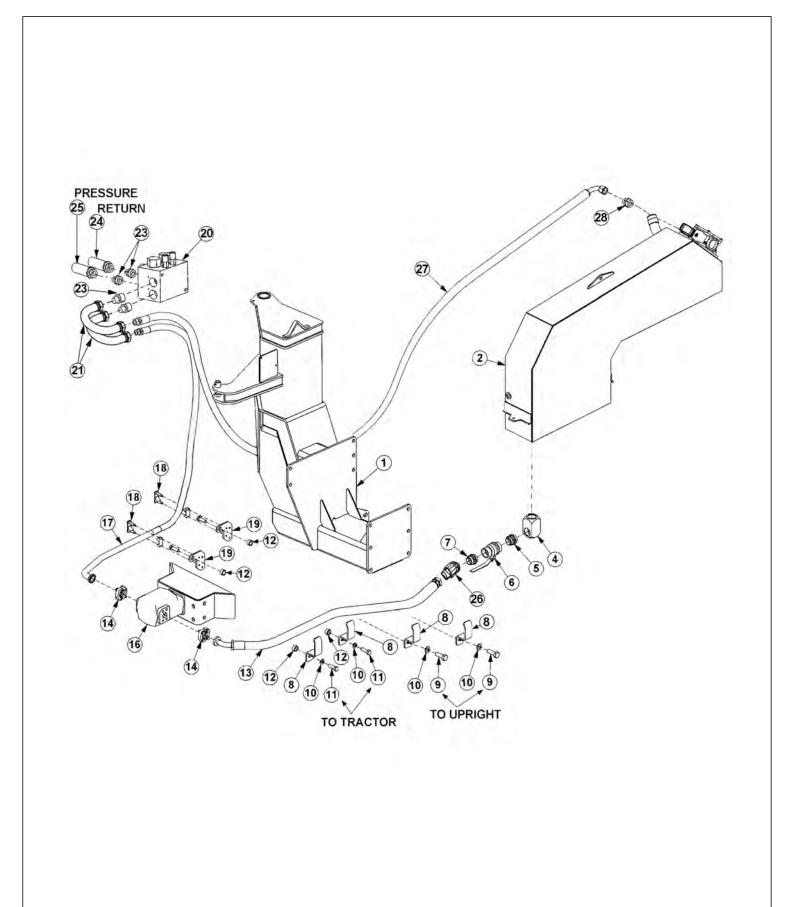
3301 N. Louise Ave. Sioux Falls, SD 57107 1-800-843-6849 1-605-336-7900

TRACTOR MOUNT KIT



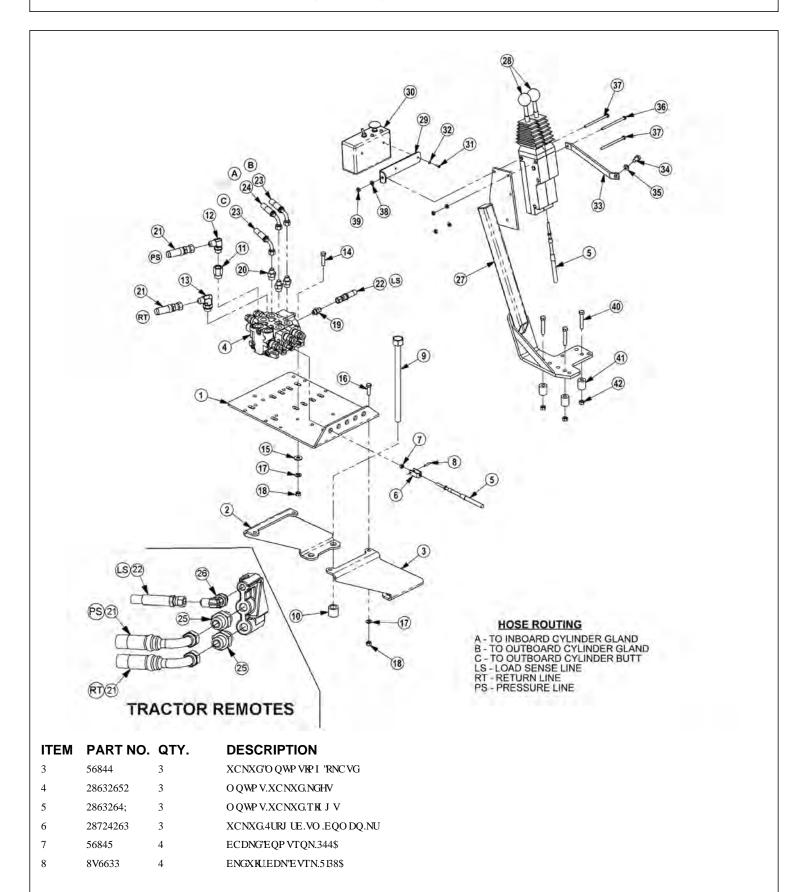
ITEM	PART NO.	QTY.	DESCRIPTION
3	2852246:	3	OCKPHTCOG
4	43: 55	4	ECRUETGY .516\$'Z'4/316\$.PE
5	43849	34	P[NQEMPW.51: \$.PE
6	44238	:	HNCVY CUJ GT.51: \$
7	4385;	4	ECRUETGY .51: \$'Z '5/316\$.PE
8	289222; 3	3	VCPMYJGGN"YGNN.CUUGODN[
9	28727299	3	ECR.DTGCVJ GT.Q/THPI
:	28727266	3	HKNVGT.KP/VCPM
;	8V286;	3	HKNVGT''I CWI G
32	VH6:::	3	UVTGGV'GNDQY .31: \$P RV
33	28727349	3	RNWI .%42'UCG
34	28727289	3	UKI J V'I CWI G.NGP
///	28725397	3	MKV.UGCN.UKLJV'ICWIG
35	28522479	3	CZNG'DTCEG.NJ
37	55::2	52	HNCVY CUJ GT.516\$.UCG
38	43: 47	:	J GZ 'P WV.516\$.P E
39	287322: 6	3	DTCMG'XCNXG
3:	43866	4	ECRUETGY .51: \$'Z '7\$.PE
3;	53953	32	ECRUETGY .420 O 'Z '720 O .407R
42	53944	32	J GZ 'P WV.420 O .HNP I .407R
43	494: 3	8	ECRUETGY .420 O 'Z '820 O .407R
44	28624422	3	WRTH J V.NJ
45	56; ; :	3	URCEGT.FTKXGUJ CHV
46	43;:;	6	NQEMY CUJ GT.9138\$
47	438: 2	6	ECRUETGY .9 138\$'Z '3/3 16\$.P E
48	548; 3	6	NQEMY CUJ GT.320 O
49	45335	6	ECRUETGY .320 O 'Z '520 O .307R
4:	56;;;;	3	FTKXGUJ CHV.WLQKPV
4;	43955	6	ECRUETGY .314\$'Z '4\$.P E
52	56; ; 5	3	RWO R'O QWP V
53	28755226	6	HNCVY CUI GT.314\$.UCG
54	43949	6	P[NQEMPWV.314\$.PE
55	44236	3	HNCVY CUJ GT.316\$
56	5473;	3	Y KP I 'P WV.316\$
57	46: 82	6	ECRUETGY .420 O 'Z '620 O .407R
58	45374	3	RWO R
59	285: 228:	3	OQWPV."VCPM"J[FTQ
5:	43853	6	ECRUETGY .''51: \$'Z ''3/316\$'PE''1 T:

TRACTOR MOUNT KIT - HYDRAULICS



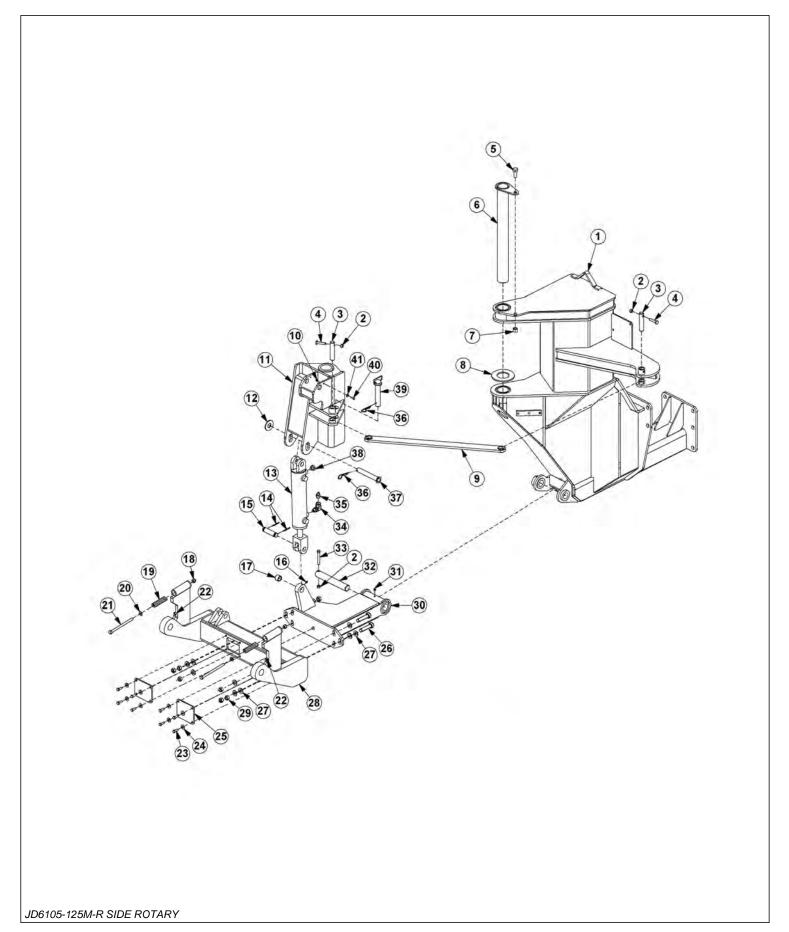
ITEM	PART NO.	QTY.	DESCRIPTION
1		-	MAIN FRAME *REFER TO TRACTOR MOUNT KIT
2		-	HYDRAULIC TANK *REFER TO TRACTOR MOUNT KIT
4	06503084	1	ELBOW,1-1/2"FOR X 1-1/2"FOR
5	06503083	1	ADAPTER,1-1/2"MOR X 1-1/2"MOR
6	34309	1	BALL VALVE,1-1/2"FOR
7	34710	1	ADAPTER,1-1/2"MOR X 1-1/2"MJ
8	32382	4	BRACKET,HOSE
9	27281	2	CAPSCREW,20MMM X 60MM,2.5P
10	33880	4	FLATWASHER,3/4",SAE
11	30708	3	CAPSCREW,20MM X 90MM,2.5P
12	24849	4	SPACER
13	06500692	1	HOSE,1-1/2" X 110"
14	TF4852	2	KIT,FLANGE
16	23152	1	PUMP
17	06500549	1	HOSE,1" X 87"
18	06505017	2	CLAMP KIT,1"
19	34626	2	BRACKET,CLAMP
20	06510084	1	BRAKE VALVE
21	06506012	2	U-TUBE, PREFORMED
23	33555	4	ADAPTER,1"MB X 1"MJ
24	06500613	1	HOSE,1" X 87" (RETURN)
25	06500458	1	HOSE,1" X 95" (PRESSURE)
27	06500826	1	HOSE,1" X 188"
28	34064	1	ADAPTER,1-1/4"MOR X 1"MJ

CABLE (MANUAL) LIFT VALVE - 2 SPOOL



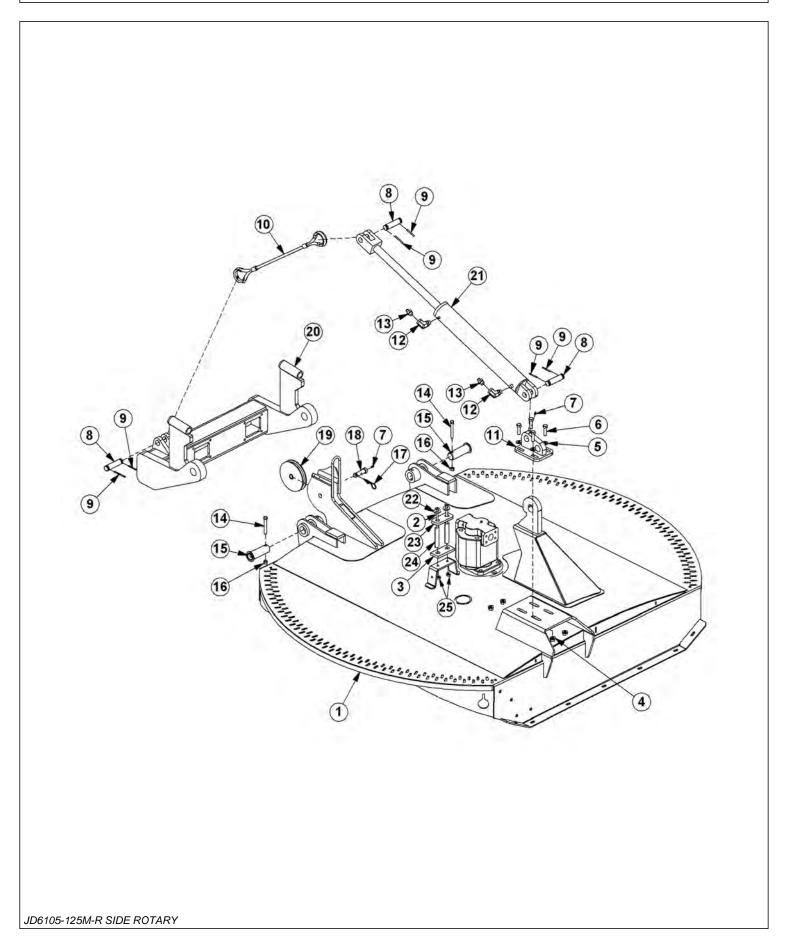
ITEM	PART NO.	QTY.	DESCRIPTION
7	21500	4	HEX NUT,1/4",NF
8	6T3017	2	ROLL PIN
9	06530514	4	CAPSCREW,18MM X 290MM,2.5P,GR10.9
10	34519	4	SPACER,1-1/4" X 13/16" X 1-1/8"
11	32678	1	ADAPTER,5/8MORB X 1/2FORB
12	33382	1	ELBOW,1/2MORB X 1/2MJ X 90
13	33383	1	ELBOW,5/8MORB X 1/2MJ X 90
14	21632	4	CAPSCREW,3/8" X 1-1/2",NC
15	22016	4	FLATWASHER,3/8"
16	21631	8	CAPSCREW,3/8" X 1-1/4",NC
17	21988	8	LOCKWASHER,3/8"
18	21625	1	HEX NUT,3/8",NC
19	32901	1	ADAPTER,3/8MOR X 3/8MJ (STANDARD TRACTOR)
20	33271	3	ADAPTER,1/2MOR X 3/8MJ
21		-	HOSE *REFER TO TRACTOR REMOTES PAGE
22		-	HOSE *REFER TO TRACTOR REMOTES PAGE
23	06500742	2	HOSE,1/4 X 306 (6FJX X 6FJX90)
24	06500741	1	HOSE,1/4 X 238 (6FJX90 X 6FJX)
25		-	ADAPTER *REFER TO TRACTOR REMOTES PAGE
26		-	ADAPTER *REFER TO TRACTOR REMOTES PAGE
27	23865B	1	CBL CTRL MT BRK
28	6T1251	2	CBL CTRL BOX,180 DEG
29	34496	1	BRKT,SWITCHBOX,UNI
30	06510102	1	SWITCHBOX,SIDE,GND
31	6T3951	2	SCREW, MACHINE 8/32" X 1/2"
32	32360	2	LOCKWASHER,#8
33	30750A	1	BRKT,CBL CTRL,JD6000
34	33534	1	CAPSCREW,10MM X 20MM,1.5P
35	32691	1	LOCKWASHER,10MM
36	21544	1	CAPSCREW,1/4" X 5",NC
37	21542	2	CAPSCREW,1/4" X 4",NC
38	21986	3	LOCKWASHER,1/4"
39	21525	3	HEX NUT,1/4",NC
40	21635	3	CAPSCREW,3/8" X 2-1/4",NC
41	27082B	3	SPACER
42	21627	3	NYLOCK NUT,3/8",NC
1			

DRAFT BEAM ASSEMBLY



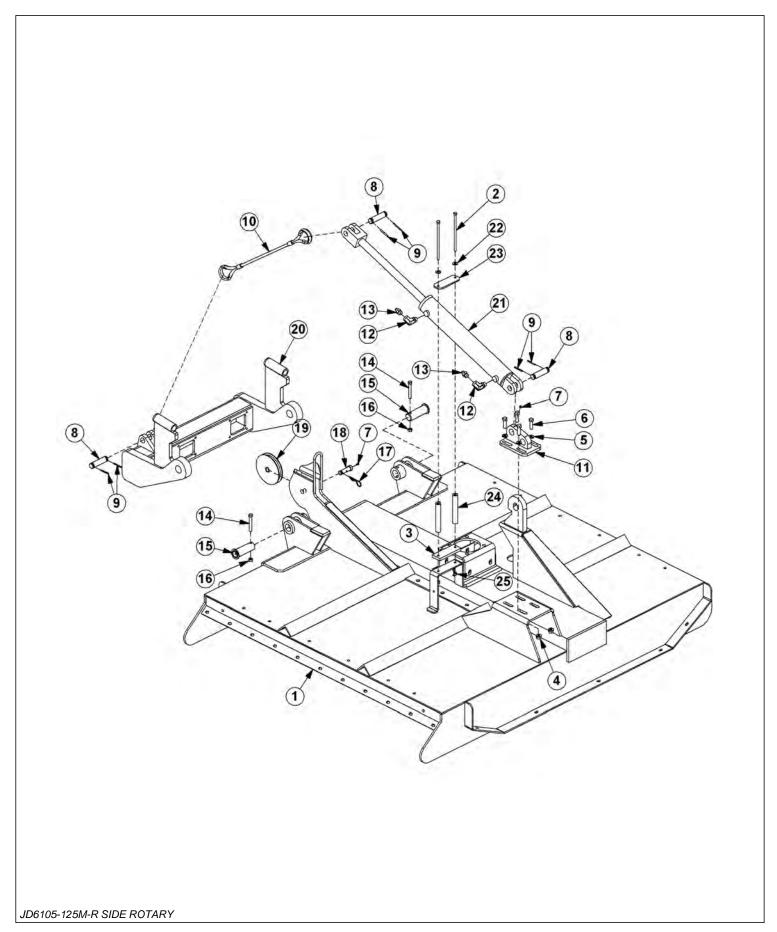
ITEM	PART NO.	QTY.	DESCRIPTION
1		-	MAIN FRAME *REFER TO TRACTOR MOUNT KIT
2	21677	3	NYLOCK NUT,7/16",NC
3	32380	2	PIN,1" X 4-5/8"
4	21683	2	CAPSCREW,7/16" X 2",NC
5	21782	1	CAPSCREW,5/8" X 1-3/4",NC
6	32381	1	PIN,2-1/2" X 24-3/4"
7	21777	1	NYLOCK NUT,5/8",NC
8	06520250	1	BEARING, THRUST
9	06370214	1	STRUT
10	21527	1	NYLOCK NUT,1/4",NC
11	06350025	1	DRAFT BEAM,1
12	22023	1	FLATWASHER,1"
13	06501021	1	CYLINDER,3" X 10"
14	06537021	2	ROLLPIN,5MM
15	TB1033	1	PIN,1" X 3"
16	6T3207	1	GREASE ZERK,1/4"-20
17	TB3010	1	BUSHING,1"
18	21727	2	NYLOCK NUT,1/2",NC
19	27005	2	SPRING
20	27938	2	BUSHING,MACHINED
21	21745	2	CAPSCREW,1/2" X 7",NC
22	6T3210	2	GREASE ZERK,1/8"NPT X 90°
23	21630	8	CAPSCREW,3/8" X 1",NC
24	22016	8	FLATWASHER,3/8"
25	06402363	2	COVER
26	439: 7	6	CAPSCREW,5/8" X 4-3/4",NC,GR8
27	33764	12	FLATWASHER,5/8"
28	06350028	1	DRAFT BEAM,3
29	32838	6	HEX NUT,5/8",NC
30	06350026	1	DRAFT BEAM,2
31	6T3211	1	GREASE ZERK,1/8"NPT
32	32319	1	PIN,1-1/2" X 9-3/4"
33	21688	1	CAPSCREW,7/16" X 3-1/4",NC
34	34244	1	ELBOW,1/2"MOR X 1/2"FOR
35	34396	1	ADAPTER,RESTRICTOR
36	6T3004	2	R-CLIP
37	6T3005	1	PIN,1" X 6-5/8"
38	6T4258	1	BREATHER,1/2"MOR
39	TF4250	1	TRAVEL LOCK PIN
40	21529	1	CAPSCREW,1/4" X 3/4",NC
41	22014	1	FLATWASHER,1/4"

TSR DECK ATTACHMENT ASSEMBLY



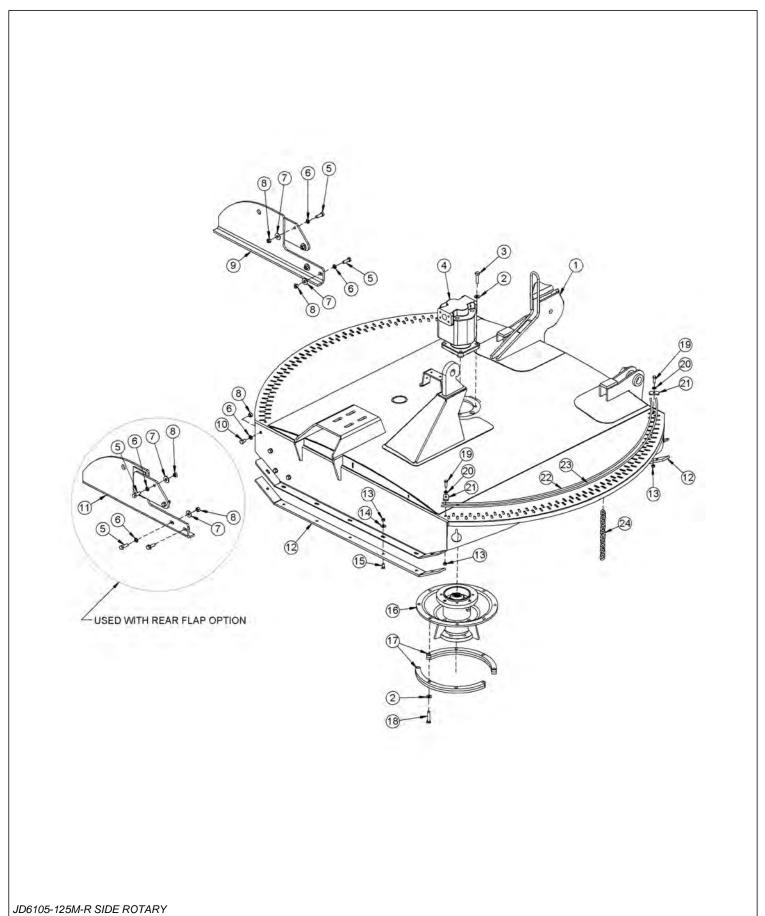
ITEM	PART NO.	QTY.	DESCRIPTION
1		-	ROTARY MOWER *REFER TO MOWER ASSY
2	06530236	2	CAPSCREW, 3/8" X 8", NC
3	06497012	1	PAD, UHMW
4	06531007	4	HEX NUT,1/2",NC,FLNG
5	22004	4	FLATWASHER,1/2",NARROW
6	6T1027	4	CAPSCREW,1/2" X 1-3/4",NC
7	6T3207	2	GREASE ZERK,1/4"-20
8	TB1033	3	PIN,1" X 3"
9	06537021	6	ROLLPIN,5MM
10	06520527	1	CABLE,1/2" X 27"
11	06350014	1	TANG,CYL
12	34244	2	ELBOW,1/2"MOR X 1/2"FOR
13	34396	2	ADAPTER,.06" RSTRCTR,1/2"MOR X 3/8"MJ
14	21688	2	CAPSCREW,7/16" X 3-1/4",NC
15	TF4514A	2	PIN,1-1/2" X 4-1/2"
16	21677	2	NYLOCK NUT,7/16",NC
17	6T3004	1	R-CLIP,3/16"
18	6T3010	1	PIN,3/4" X 2-1/2"
19	33768	1	SHEAVE,ASSY,CABLE
20		-	DRAFT BEAM *REFER TO DRAFT BEAM ASSY
21	06501023	1	CYLINDER,3" X 18"
22	22016	2	WASHER, 3/8"
23	06402393	1	BAR
24	06497013	2	TUBE
25	21627	2	NYLOCK NUT, 3/8"

TM DECK ATTACHMENT ASSEMBLY



ITEM	PART NO.	QTY.	DESCRIPTION
1		-	ROTARY MOWER *REFER TO MOWER ASSY
2	06530238	2	CAPSCREW,FLT/SKT HD,3/8" X 8",NC
3	06497012	1	PAD
4	06531007	4	HEX NUT,1/2",NC,FLNG
5	22004	4	FLATWASHER,1/2",NARROW
6	6T1027	4	CAPSCREW,1/2" X 1-3/4",NC
7	6T3207	2	GREASE ZERK,1/4"-20
8	TB1033	3	PIN,1" X 3"
9	06537021	6	ROLLPIN,5MM
10	06520527	1	CABLE,1/2" X 27"
11	06350014	1	TANG,CYL
12	34244	2	ELBOW,1/2"MOR X 1/2"FOR
13	34396	2	ADAPTER,.06" RSTRCTR,1/2"MOR X 3/8"MJ
14	21688	2	CAPSCREW,7/16" X 3-1/4",NC
15	TF4514A	2	PIN,1-1/2" X 4-1/2"
16	21677	2	NYLOCK NUT,7/16",NC
17	6T3004	1	R-CLIP,3/16"
18	6T3010	1	PIN,3/4" X 2-1/2"
19	33768	1	SHEAVE,ASSY,CABLE
20		-	DRAFT BEAM *REFER TO DRAFT BEAM ASSY
21	06501023	1	CYLINDER,3" X 18"
22	22016	2	WASHER, 3/8"
23	06402393	1	BAR
24	06497013	2	TUBE
25	21627	2	NYLOCK NUT, 3/8"

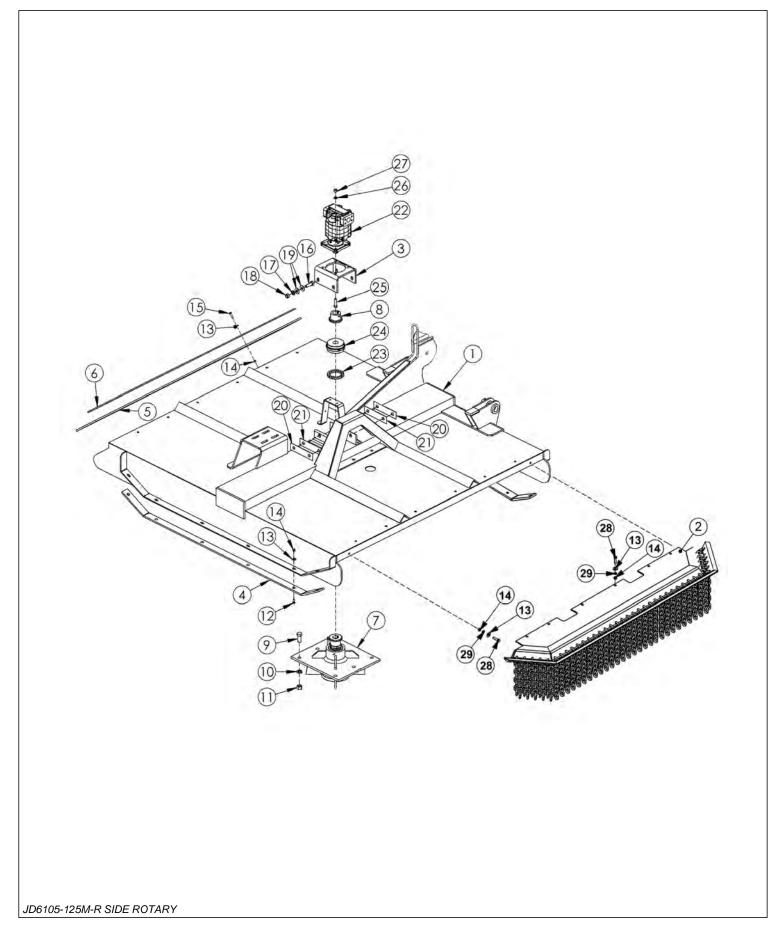
60IN TSR ROTARY MOWER ASSEMBLY



500105-12510-R SIDE ROTAF

ITEM	PART NO.	QTY.	DESCRIPTION
1	06320204	1	DECK,TSR60,T4
2	06533004	12	FLATWASHER,1/2",SAE,GR8
3	6T1025	4	CAPSCREW,1/2" X 2",GR8,NC
4	06504016	1	MOTOR
5	21731	4	CAPSCREW,1/2" X 1-1/2",NC
6	21990	8	LOCKWASHER,1/2"
7	22018	4	FLATWASHER,1/2",WIDE
8	21725	8	HEX NUT,1/2",NC
9	06370029	1	TIRE GUARD,LEFT
10	21728	4	CAPSCREW,1/2" X 3/4",NC
11	06370030	1	TIRE GUARD, RIGHT
12	06410254	2	SKID SHOE
13	21625	30	HEX NUT,3/8",NC
14	22016	26	FLATWASHER,3/8"
15	6T2270	14	PLOW BOLT,3/8" X 1",NC
16	34980	1	SPINDLE ASSY
17	06320011	2	SPACER, SPINDLE
18	06530221	8	CAPSCREW,1/2" X 2-1/4",NF,GR8
19	21631	2	CAPSCREW,3/8" X 1-1/4",NC
20	21988	2	LOCKWASHER,3/8"
21	34972	2	PLATE,CAP,CHAIN
22	34974	1	ROD,CHAIN,INNER
23	34973	1	ROD,CHAIN,OUTER
24	22992	78	CHAIN,10 LINK

72IN TM ROTARY MOWER ASSEMBLY



ITEM	PART NO.	QTY.	DESCRIPTION
1	06320206	1	RTRY, 72" DECK
2	31931	1	GUARD, CHAIN, FRONT, SR72
3	6T1001	1	BRKT, MOTOR MTG
4	21248	2	SKID SHOE, TM72
5	21295B	1	FLAP, DEFLECTOR, TM72
6	21242A	1	BAR, FLAP, TM72
7	6T1024H5	1	SPINDLE ASSY,CPLT,HD,5/8" HOLES
8	21223	1	SPROCKET, 1-1/4" BORE
9	6T2277	6	CAPSCREW,3/4" X 2",NF
10	21993	6	LOCKWASHER,3/4",GR 8
11	6T2413	6	HEX NUT,3/4",NF,GR 8
12	6T2270	10	PLOW BOLT,3/8" X 1",NC
13	22016	29	FLATWASHER,3/8"
14	21625	29	HEX NUT,3/8",NC
15	21631	11	CAPSCREW, 3/8" X 1-1/4",NC
16	21783	4	CAPSCREW, 5/8" X 2",NC
17	21992	4	LOCKWASHER, 5/8"
18	21775	4	HEX NUT, 5/8"
19	25270	8	FLATWASHER,5/8",GR 8
20	6T0822	2	SHIM, MOTOR MOUNT, 14GA. (AS NEEDED)
21	6T0822A	2	SHIM, MOTOR MOUNT, 18 GA. (AS NEEDED)
22	06504013	1	MOTOR,(M365-2 1/6" GEAR)
23	6T1029	1	CHAIN, COUPLING
24	6T1033	1	COVER, COUPLING
25	21733	4	CAPSCREW, 1/2" X 2",NC
26	21990	4	LOCKWASHER,1/2"
27	21725	4	HEX NUT, 1/2",NC
28	21632	8	CAPSCREW,3/8" X 1-1/2",NC
29	21988	8	LOCKWASHER,3/8"

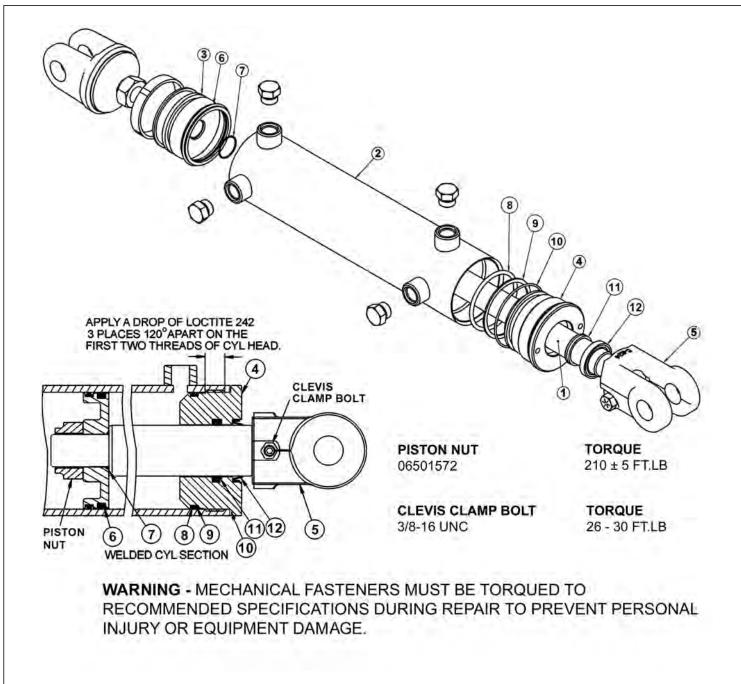
ROTARY MOWER TRAVEL LOCK 2 0 0 0 -(6)

ITEM PART NO. QTY. DESCRIPTION

 1
 06402388
 1
 TRAVEL LOCK HOOK

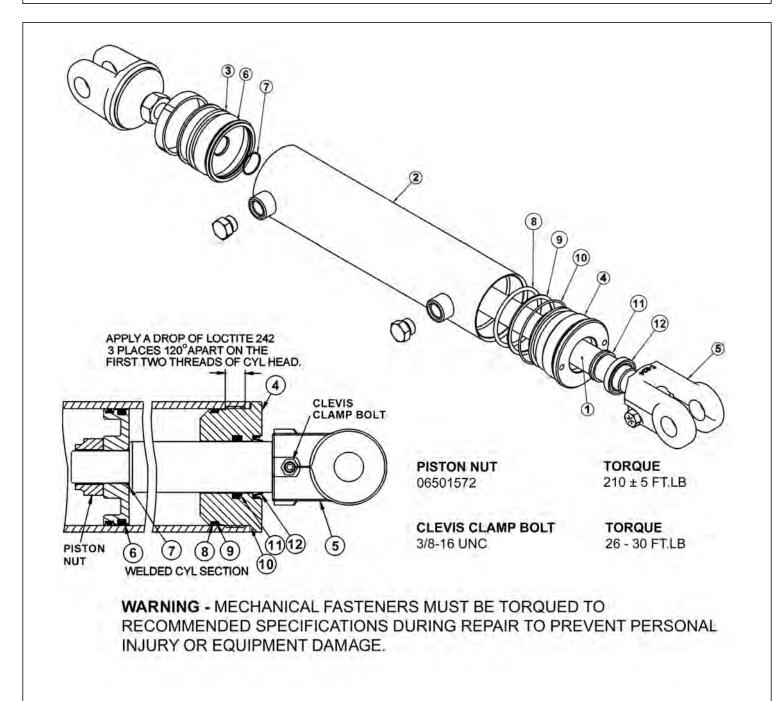
 2
 TF4250
 1
 TRAVEL LOCK PIN

3IN X 10IN WELDED CYLINDER BREAKDOWN



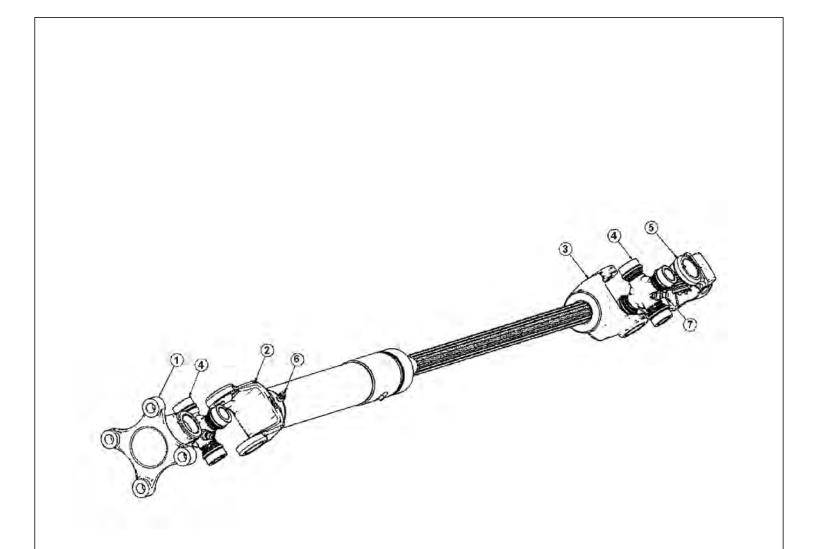
ITEM	PART NO.	QTY.	DESCRIPTION
	06501021	-	HYDRAULIC CYLINDER COMPLETE
1	06501550	1	ROD
2	06501551	1	TUBE WELDMENT
3	06501552	1	PISTON
4	06501553	1	CYLINDER HEAD
5	06501554	1	CLEVIS
	06501555	-	SEAL REPAIR KIT (ITEMS 6 THROUGH 12)

3IN X 18IN WELDED CYLINDER BREAKDOWN



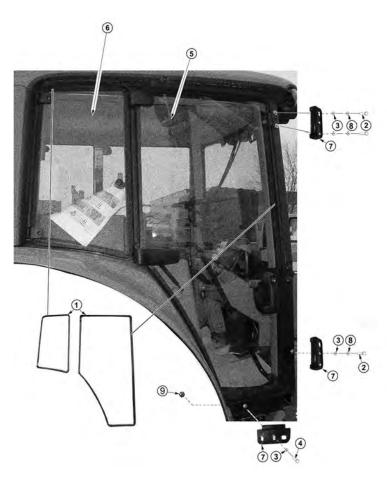
ITEM	PART NO.	QTY.	DESCRIPTION
	06501023	-	HYDRAULIC CYLINDER COMPLETE
1	06501561	1	ROD
2	06501562	1	TUBE WELDMENT
3	06501552	1	PISTON
4	06501563	1	CYLINDER HEAD
5	06501554	1	CLEVIS
	06501564	-	SEAL REPAIR KIT (ITEMS 6 THROUGH 12)

PUMP DRIVESHAFT ASSEMBLY



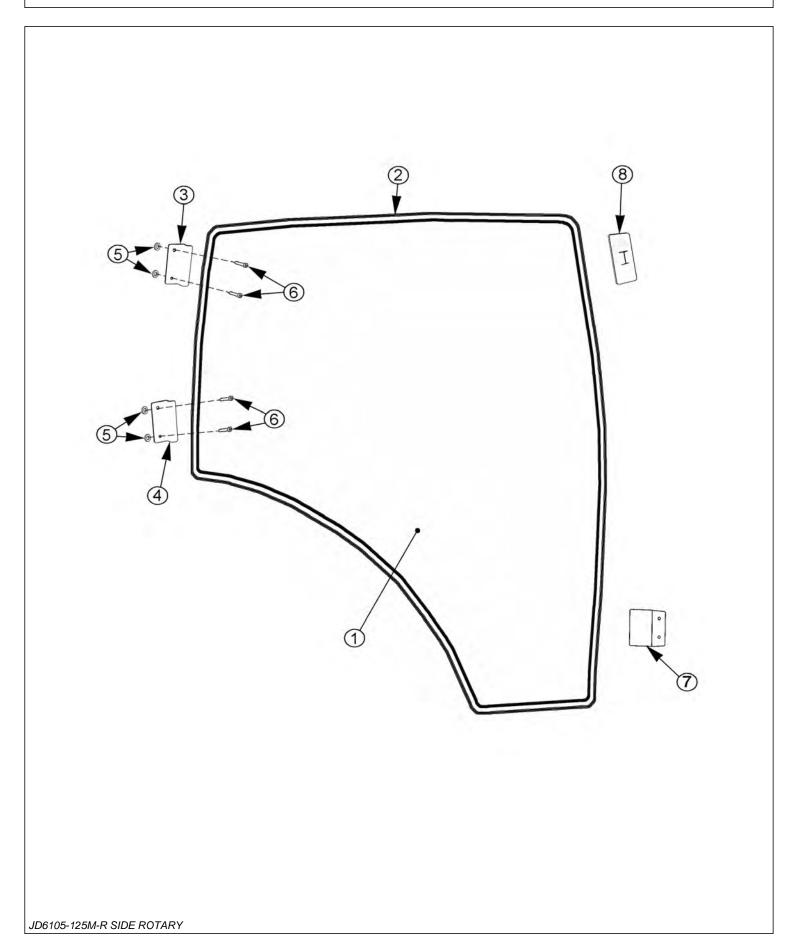
ITEM	PART NO.	QTY.	DESCRIPTION
	34999	1	DRIVESHAFT,U-JOINT
1	06505004	1	YOKE PULLEY
2	06505005	1	SLEEVE
3	06505006	1	SHAFT
4	06505007	2	CROSS
5	06505008	1	YOKE DRIVE
6	6T3203	1	GREASE ZERK,1/4" X 45°
7	6T3207	3	GREASE ZERK,1/4" X STR

POLYCARBONATE SAFETY WINDOW




ITEN	I PART NO	. QTY.	DESCRIPTION
1	31965	22	TRIM SEAL,3/8" CLIP X 3/4"OD (FEET)
2	27508	3	CAPSCREW,8MM X 20MM,1.25P
3	22015	4	FLATWASHER,5/16"
4	21581	1	CAPSCREW,5/16" X 1-1/4",NC
5	06490005	1	POLYCARB,FRMD,DOOR,RH
6	06490027	1	POLYCARB,FRMD,REAR,RH
7	06520040	3	BRKT, JD, POLY, RETAIN
8	6T2619	3	LOCKWASHER,8MM
9	21577	1	NYLOCK NUT,5/16",NC

PANORAMIC SAFETY WINDOW



ITEM	PART NO.	QTY.	DESCRIPTION
1	06490047	1	POLYCARB,FRMD,DOOR,RH
2	31965	22	TRIM SEAL,3/8" CLIP X 3/4"OD (FEET)
	06537005	1	ADHESIVE *NOT SHOWN
3	06330042	1	BRKT,SFTY SCRN,UPPER
4	06330041	1	BRKT,SFTY SCRN,LOWER
5	06402170	4	SPACER,1" X 5/8" X 3/16"
6	19M7561	4	SCREW *EXISTING
7	L209050	1	BRACKET *EXISTING
8	L209049	1	BRACKET *EXISTING



PARTS SECTION

NOTES

PART NAME INDEX

PARTS ORDERING GUIDE	. 5
CABLE DRAFT BEAM ASSEMBLY	. 6
COMBO DRAFT BEAM ASSEMBLY	. 8
60IN SIDE CABLE TM ROTARY MOWER	10
72IN SIDE CABLE TM ROTARY MOWER	12
60IN SIDE COMBO TM ROTARY MOWER	14
72IN SIDE COMBO TM ROTARY MOWER	16
60IN SIDE TM CHAIN GUARDS	18
72IN SIDE TM CHAIN GUARDS	20
60IN SIDE TSR ROTARY MOWER	22
60IN SIDE TSR REAR GUARDS	24
SIDE ROTARY CASTER WHEEL ASSEMBLY	26
CASTER WHEEL ASSEMBLY	28
ROTARY DISK AND KNIVES	29
TM MOWER SPINDLE ASSEMBLY	30
TSR MOWER SPINDLE ASSEMBLY	
ROTARY MOTOR BREAKDOWN	34
60IN TSR ROTARY MOTOR BREAKDOWN	36
FRONT HYDRAULIC PUMP BREAKDOWN	
PUMP AND GRILL GUARD OPTIONS	40
RESERVOIR TANK FILTER ASSEMBLY	
COOLER ASSEMBLY	42
3IN X 10IN HYDRAULIC CYLINDER BREAKDOWN	43
3IN X 12IN HYDRAULIC CYLINDER BREAKDOWN	44
3IN X 18IN HYDRAULIC CYLINDER BREAKDOWN	45
CABLE (MANUAL) LIFT VALVE BREAKDOWN - 30801	
CABLE (MANUAL) LIFT VALVE BREAKDOWN - 31320	48
CABLE (MANUAL) LIFT VALVE BREAKDOWN - 31321	50
CABLE (MANUAL) LIFT VALVE BREAKDOWN - 31752	52
CABLE (MANUAL) LIFT VALVE BREAKDOWN - 06502040	
CABLE (MANUAL) LIFT VALVE BREAKDOWN - 06502041	56
BRAKE VALVE ASSEMBLY	58
BRAKE VALVE HYDRAULIC SCHEMATIC	59
CABLE DRAFT BEAM TRAVEL LOCK	60
COMBO DRAFT BEAM TRAVEL LOCK	61
SWITCH BOX	62
SWITCH BOX SCHEMATIC	63
NOTES 1	64
FIRE SUPPRESSION SYSTEM	
FIRE SUPPRESSION 3-POINT MOUNT	66

PART NAME INDEX

FIRE SUPPRESSION FRONT MOUNT	68
FIRE SUPPRESSION SYSTEM ELECTRICAL SCHEMATIC	70
WETCUT	71
WETCUT 50 GALLON TANK - 3PNT MOUNT	72
WETCUT 100 OR 150 GALLON TANK - 3PNT MOUNT	73
WETCUT 3PNT PLUMBING - 50IN MOWERS	74
WETCUT 3PNT PLUMBING - LARGE MOWERS	76
WETCUT FRONT PLUMBING - 50IN MOWERS	78
WETCUT FRONT PLUMBING - LARGE MOWERS	80
WETCUT 50IN SPRAYER HEAD ASSEMBLY	82
WETCUT 60IN SPRAYER HEAD ASSEMBLY	84
WETCUT CABLES	86

PARTS ORDERING GUIDE

The following instructions are offered to help eliminate needless delay and error in processing purchase orders for the equipment in this manual.

1. The Parts Section is prepared in logical sequence and grouping of parts that belong to the basic machine featured in this manual. Part Numbers and Descriptions are given to help locate the parts and quantities required.

2. The Purchase Order must indicate the Name and Address of the person or organization ordering the parts, who should be charged, and if possible, the serial number of the machine for which the parts are being ordered.

3. The purchase order must clearly list the quantity of each part, the complete and correct part number, and the basic name of the part.

4. The manufacturer reserves the right to substitute parts where applicable.

 Some parts may be unlisted items which are special production items not normally stocked and are subject to special handling. Request a quotation for such parts before sending a purchase order.

6. The manufacturer reserves the right to change prices without prior notice.

NOTE: When ordering replacement decals, refer to the part numbers and descriptions listed in the safety section in the front of this manual.



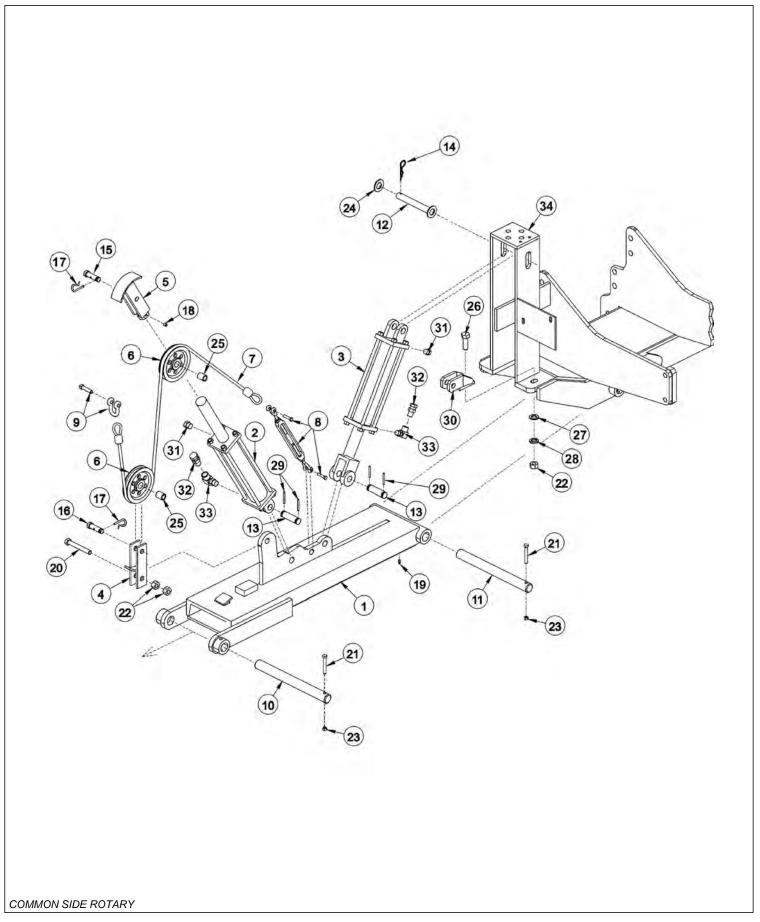
For maximum safety and to guarantee optimum product reliability, always use genuine **Tiger** replacement parts. The use of inferior replacement parts may cause premature or catastrophic failure which could result in serious injury or death.

Direct any questions regarding parts to:

Tiger Corporation

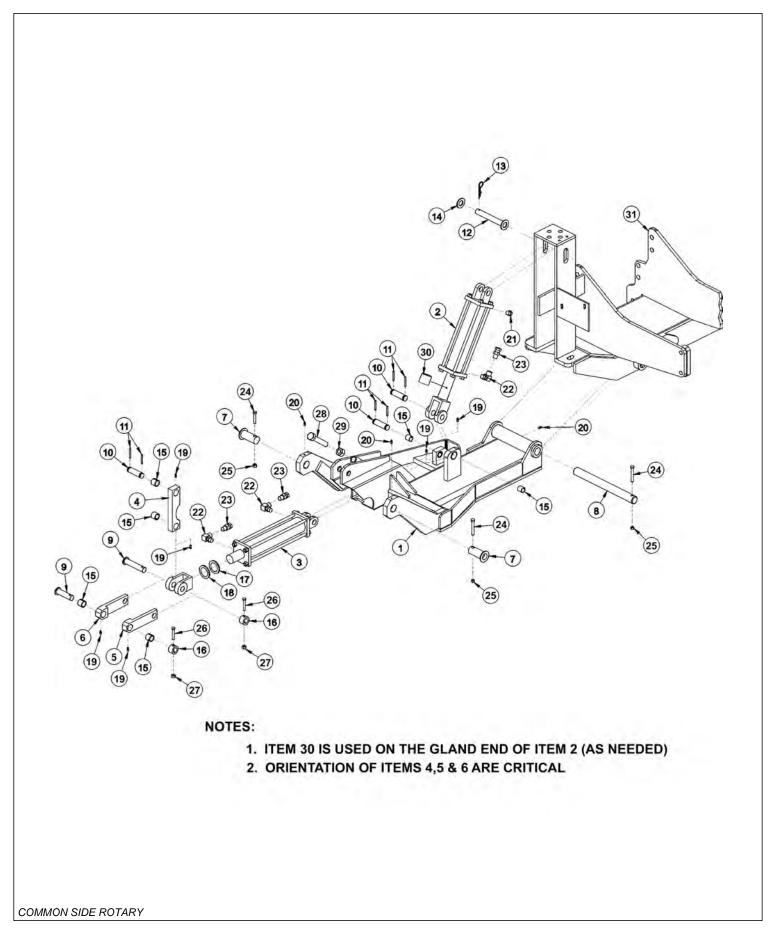
3301 N. Louise Ave. Sioux Falls, SD 57107 1-800-843-6849 1-605-336-7900

CABLE DRAFT BEAM ASSEMBLY



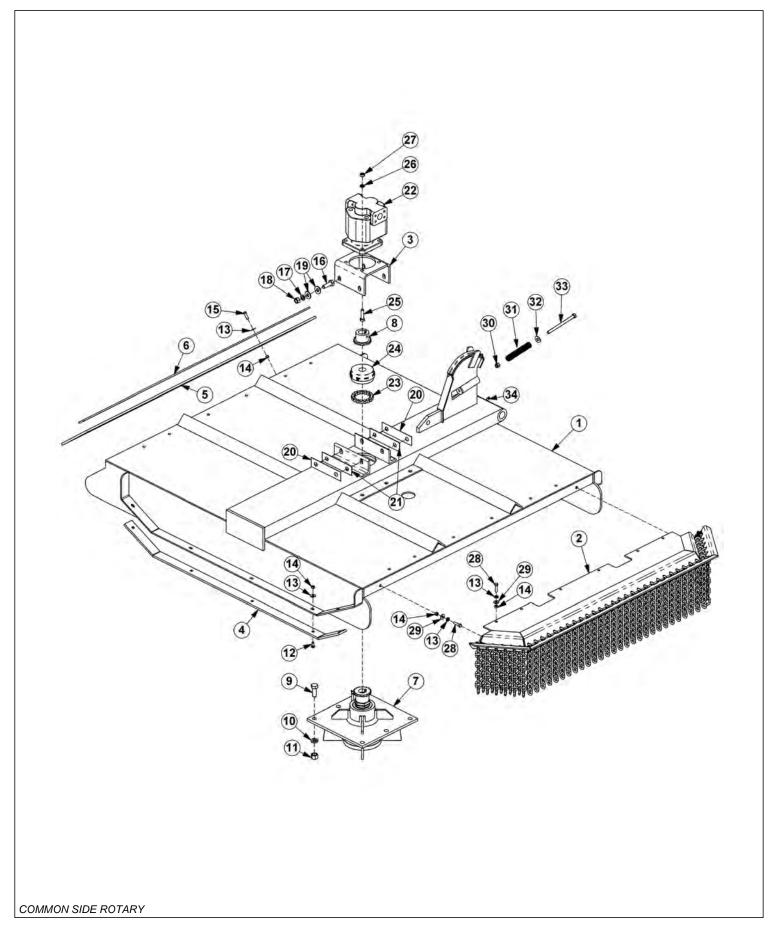
ITEM	PART NO.	QTY.	DESCRIPTION
1	6T0105	-	DRAFT BEAM (STD WITH TRAVEL LOCK)
	27241	-	DRAFT BEAM (EXTENDED 6")
2	6T0150	1	CYLINDER 3" X 18"
3	6T0151R	1	HYD. CYLINDER 3" X 10"
4	6T0100	1	LOWER SHEAVE BRACKET
5	6T0101	1	UPPER SHEAVE BRACKET
6	33768	2	SHEAVE
7	6T0110	1	LIFT CABLE (STD 1/2" X 87 1/2")
	6T0110E	-	LIFT CABLE (EXTENDED 6")
8	6T0115	1	TURN BUCKLE
9	6T0112	1	SHACKLE WITH PIN
10	6T2999	1	OUTER DRAFT BEAM PIN 1 1/2" X 14 1/2"
11	6T3001	1	INNER DRAFT BEAM PIN 1 1/2" X 15 3/4"
12	6T3005	1	CYLINDER PIN 1" X 6 5/8"
13	TB1033	2	CLEVIS PIN 1" X 4"
14	6T3004	1	R - CLIP 3/16"
15	6T3010	1	UPPER SHEAVE PIN WITH ZERK 3/4" X 3"
16	6T3009	1	LOWER SHEAVE PIN WITH ZERK 3/4" X 2 1/2"
17	6T3020	2	R - CLIP 5/32"
18	6T2272	1	SET SCREW 3/8" X 1/2"
19	6T3211	1	GREASE ZERK 1/8" STRAIGHT
20	21837	1	CAPSCREW 3/4" X 3 1/4"
21	21688	2	CAPSCREW 7/16" X 3 1/4"
22	21825	2	HEX NUT 3/4"
23	21677	2	NYLOCK NUT 7/16"
24	22023	1	FLAT WASHER 1"
25	6T0104N	2	SHEAVE PIN BUSHING 1" OD X 3/4" ID
26	21833	1	CAPSCREW 3/4" X 2 1/4"
27	22021	1	FLAT WASHER 3/4"
28	21993	1	LOCK WASHER 3/4"
29	06537021	4	ROLL PIN
30	6T0106	1	TRAVEL LOCK BRACKET
31	6T4258	2	BREATHER 1/2"
32	34396	2	RESTRICTOR
33	34244	2	ELBOW FITTING 1/2"
34		-	MAIN FRAME *REFER TO TRACTOR PARTS SECTION

COMBO DRAFT BEAM ASSEMBLY



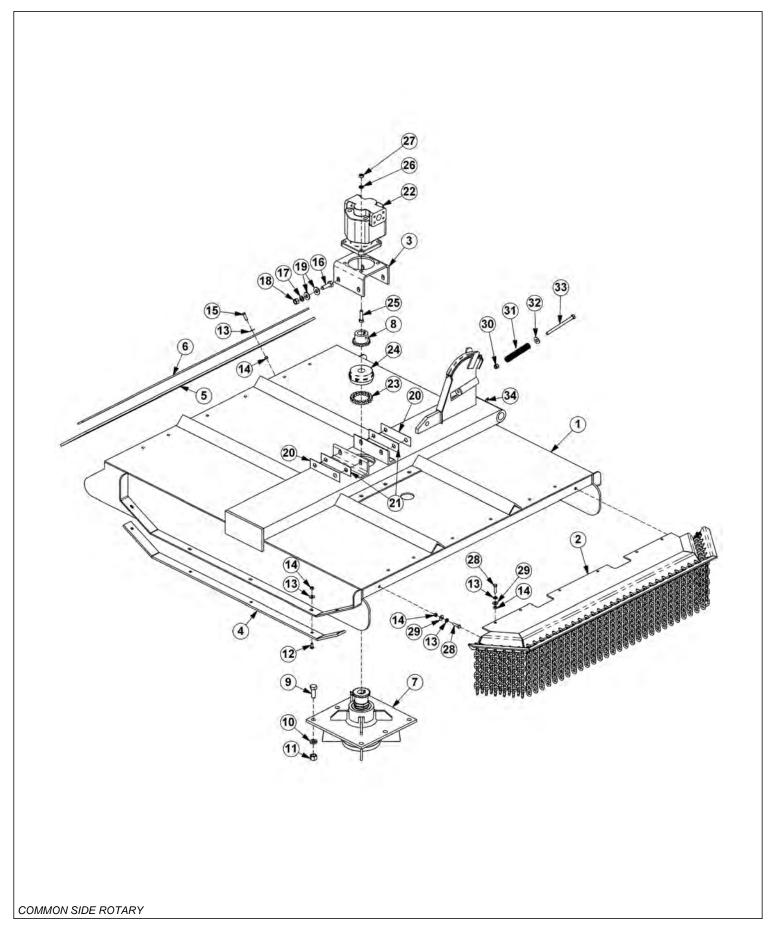
ITEM	PART NO.	QTY.	DESCRIPTION
1	06350001	1	COMBO DRAFT BEAM - STD DTY ROTARY
	31063	-	COMBO DRAFT BEAM - HVY DTY ROTARY
2	6T0151R	1	HYD. CYLINDER 3" X 10"
3	32215	1	HYD. CYLINDER 3" X 12" - STD DTY
	25343	-	HYD. CYLINDER 3" X 12" - HVY DTY
4	TF4500A	1	PIVOT ARM
5	TF4507B	1	RIGHT LINKAGE ARM
6	TF4506B	1	LEFT LINKAGE ARM
7	30126B	2	PIN, HEAD PIVOT - STD DTY
	TF4514A	-	PIN, HEAD PIVOT - HVY DTY
8	6T3001	1	PIN, BEAM PIVOT
9	TF4519	2	PIN, LINKAGE
10	TB1033	3	PIN, CLEVIS
11	06537021	6	ROLLPIN
12	6T3005	1	PIN,1" W/ CAP
13	6T3004	1	R-CLIP HAIRPIN
14	6T2614	1	FLATWASHER 1"
15	TB3010	8	BUSHING 1"
16	22847	2	BOSS, LINKAGE PIN
17	22076	1	SPACER, HYD. CYLINDER 1/4"
18	22077	1	SPACER, HYD. CYLINDER 5/16"
19	6T3207	6	GREASE ZERK 1/4"
20	6T3211	3	GREASE ZERK 1/8"
21	6T4258	1	BREATHER 1/2"
22	34244	3	ELBOW FITTING 1/2"
23	34396	3	SWIVEL RESTRICTOR
24	21688	3	CAPSCREW 7/16" X 3 1/4"
25	21677	3	NYLOCK NUT 7/16"
26	21635	2	CAPSCREW 3/8" X 2 1/4"
27	21625	2	HEX NUT 3/8"
28	21831	1	CAPSCREW 3/4" X 1 3/4"
29	21825	1	HEX NUT 3/4"
30	06700095	1	CYLINDER SPACER W/SET SCREW
31		-	MAIN FRAME *REFER TO TRACTOR MOUNT PAGE

60IN SIDE CABLE TM ROTARY MOWER



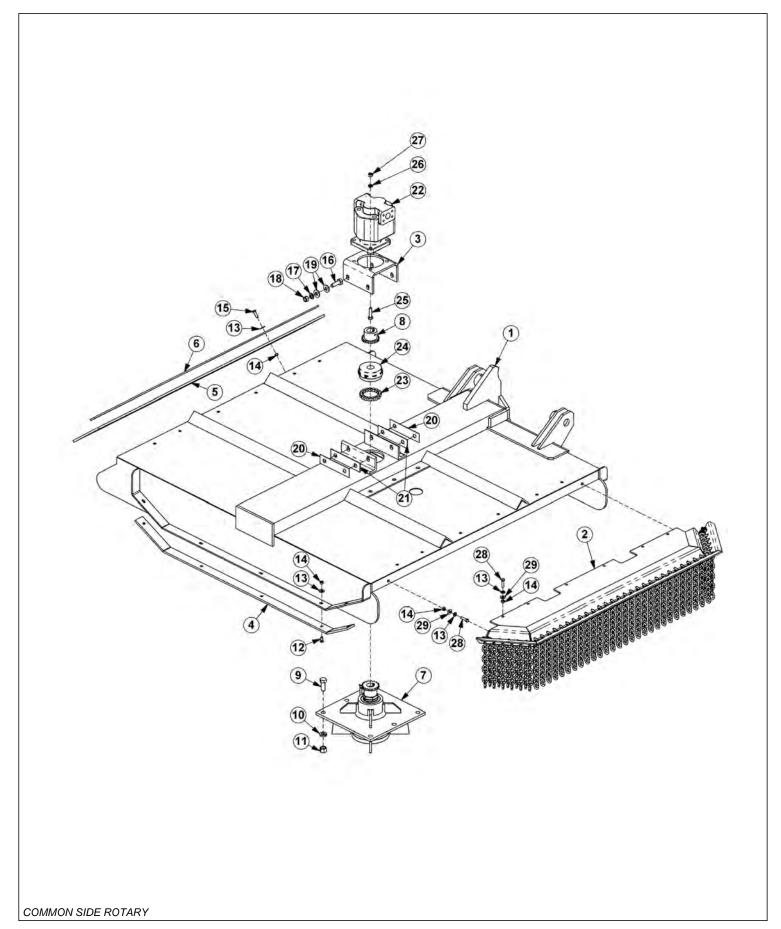
ITEM	PART NO.	QTY.	DESCRIPTION
1	32099	1	RTRY, 60" DECK, CABLE
2	31773	1	GAURD,CHAIN,FRONT,SR60
3	6T1001	1	BRKT, MOTOR MTG, 60"SIDE RTRY
4	6T0820H	2	SKID SHOE, TM60
5	22592	1	FLAP, DEFLECTOR, TM60
6	6T0823	1	BAR, FLAP, TM60
7	6T1024H5	1	SPINDLE ASSY,CPLT,HD,5/8" HOLES
8	21223	1	SPROCKET, 1-1/4" BORE
9	6T2277	6	CAPSCREW,3/4" X 2",NF
10	21993	6	LOCKWASHER,3/4",GR 8
11	6T2413	6	HEX NUT,3/4",NF,GR 8
12	6T2270	10	PLOW BOLT,3/8" X 1",NC
13	22016	29	FLATWASHER,3/8"
14	21625	29	HEX NUT,3/8",NC
15	21631	11	CAPSCREW, 3/8" X 1-1/4",NC
16	21783	4	CAPSCREW, 5/8" X 2",NC
17	21992	4	LOCKWASHER, 5/8"
18	21775	4	HEX NUT, 5/8"
19	25270	8	FLATWASHER,5/8",GR 8
20	6T0822	2	SHIM, MOTOR MOUNT, 14GA. (AS NEEDED)
21	6T0822A	2	SHIM, MOTOR MOUNT, 18 GA. (AS NEEDED)
22	06504011	1	MOTOR,(M365-2 1/4" GEAR)
23	6T1029	1	CHAIN, COUPLING
24	6T1033	1	COVER, COUPLING
25	21733	4	CAPSCREW, 1/2" X 2",NC
26	21990	4	LOCKWASHER,1/2"
27	21725	4	HEX NUT, 1/2",NC
28	21632	8	CAPSCREW,3/8" X 1-1/2",NC
29	21988	8	LOCKWASHER,3/8"
30	21727	1	NYLOCK NUT,1/2",NC
31	27005	1	SPRING, PUSHOFF, SIDE RTRY
32	22018	1	FLATWASHER,1/2",WIDE
33	21745	1	CAPSCREW,1/2" X 7",NC
34	6T3211	1	GREASE ZERK

72IN SIDE CABLE TM ROTARY MOWER




ITEM	PART NO.	QTY.	DESCRIPTION
1	21225B	1	RTRY,72" DECK, CABLE
2	31931	1	GUARD,CHAIN,FRONT,SR72
3	6T1001	1	BRKT, MOTOR MTG, 60"SIDE RTRY
4	21248	2	SKID SHOE, TM72
5	21295B	1	FLAP, DEFLECTOR, TM72
6	21242A	1	BAR, FLAP, TM72
7	6T1024H5	1	SPINDLE ASSY,CPLT,HD,5/8" HOLES
8	21223	1	SPROCKET, 1-1/4" BORE
9	6T2277	6	CAPSCREW,3/4" X 2",NF
10	21993	6	LOCKWASHER,3/4",GR 8
11	6T2413	6	HEX NUT,3/4",NF,GR 8
12	6T2270	10	PLOW BOLT,3/8" X 1",NC
13	22016	29	FLATWASHER,3/8"
14	21625	29	HEX NUT,3/8",NC
15	21631	11	CAPSCREW, 3/8" X 1-1/4",NC
16	21783	4	CAPSCREW, 5/8" X 2",NC
17	21992	4	LOCKWASHER, 5/8"
18	21775	4	HEX NUT, 5/8"
19	25270	8	FLATWASHER,5/8",GR 8
20	6T0822	2	SHIM, MOTOR MOUNT, 14GA. (AS NEEDED)
21	6T0822A	2	SHIM, MOTOR MOUNT, 18 GA. (AS NEEDED)
22	06504011	1	MOTOR,(M365-2 1/4" GEAR)
23	6T1029	1	CHAIN, COUPLING
24	6T1033	1	COVER, COUPLING
25	21733	4	CAPSCREW, 1/2" X 2",NC
26	21990	4	LOCKWASHER,1/2"
27	21725	4	HEX NUT, 1/2",NC
28	21632	8	CAPSCREW,3/8" X 1-1/2",NC
29	21988	8	LOCKWASHER,3/8"
30	21727	1	NYLOCK NUT,1/2",NC
31	27005	1	SPRING, PUSHOFF, SIDE RTRY
32	22018	1	FLATWASHER,1/2",WIDE
33	21745	1	CAPSCREW,1/2" X 7",NC
34	6T3211	1	GREASE ZERK

60IN SIDE COMBO TM ROTARY MOWER



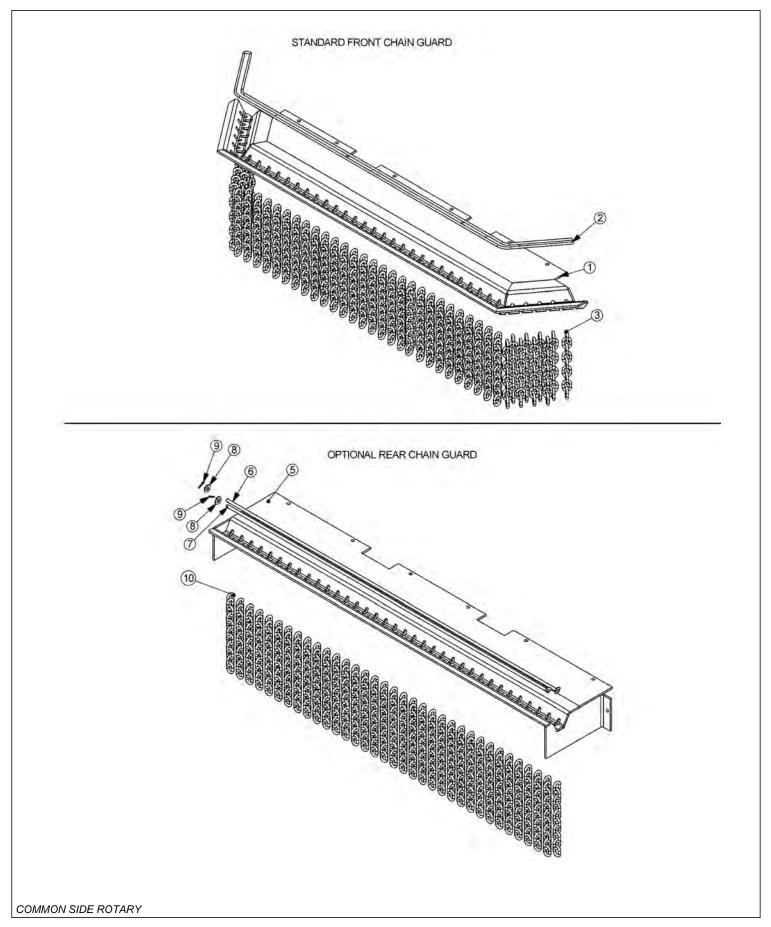
ITEM	PART NO.	QTY.	DESCRIPTION
1	30087D	1	RTRY, 60" DECK, COMBO - STD DUTY
	32617	1	RTRY, 60" DECK, COMBO - HEAVY DUTY
2	31773	1	GUARD, CHAIN, FRONT, SR60
3	6T1001	1	BRKT, MOTOR MTG, 60"SIDE RTRY
4	6T0820H	2	SKID SHOE, TM60
5	22592	1	FLAP, DEFLECTOR, TM60
6	6T0823	1	BAR, FLAP, TM60
7	6T1024H5	1	SPINDLE ASSY, CPLT, HD, 5/8" HOLES
8	21223	1	SPROCKET, 1-1/4" BORE
9	6T2277	6	CAPSCREW,3/4" X 2",NF
10	21993	6	LOCKWASHER,3/4",GR 8
11	6T2413	6	HEX NUT,3/4",NF,GR 8
12	6T2270	10	PLOW BOLT,3/8" X 1",NC
13	22016	29	FLATWASHER,3/8"
14	21625	29	HEX NUT,3/8",NC
15	21631	11	CAPSCREW, 3/8" X 1-1/4",NC
16	21783	4	CAPSCREW, 5/8" X 2",NC
17	21992	4	LOCKWASHER, 5/8"
18	21775	4	HEX NUT, 5/8"
19	25270	8	FLATWASHER,5/8",GR 8
20	6T0822	2	SHIM, MOTOR MOUNT, 14GA. (AS NEEDED)
21	6T0822A	2	SHIM, MOTOR MOUNT, 18 GA. (AS NEEDED)
22	06504011	1	MOTOR,(M365-2 1/4" GEAR)
23	6T1029	1	CHAIN, COUPLING
24	6T1033	1	COVER, COUPLING
25	21733	4	CAPSCREW, 1/2" X 2",NC
26	21990	4	LOCKWASHER,1/2"
27	21725	4	HEX NUT, 1/2",NC
28	21632	8	CAPSCREW,3/8" X 1-1/2",NC
29	21988	8	LOCKWASHER,3/8"

72IN SIDE COMBO TM ROTARY MOWER



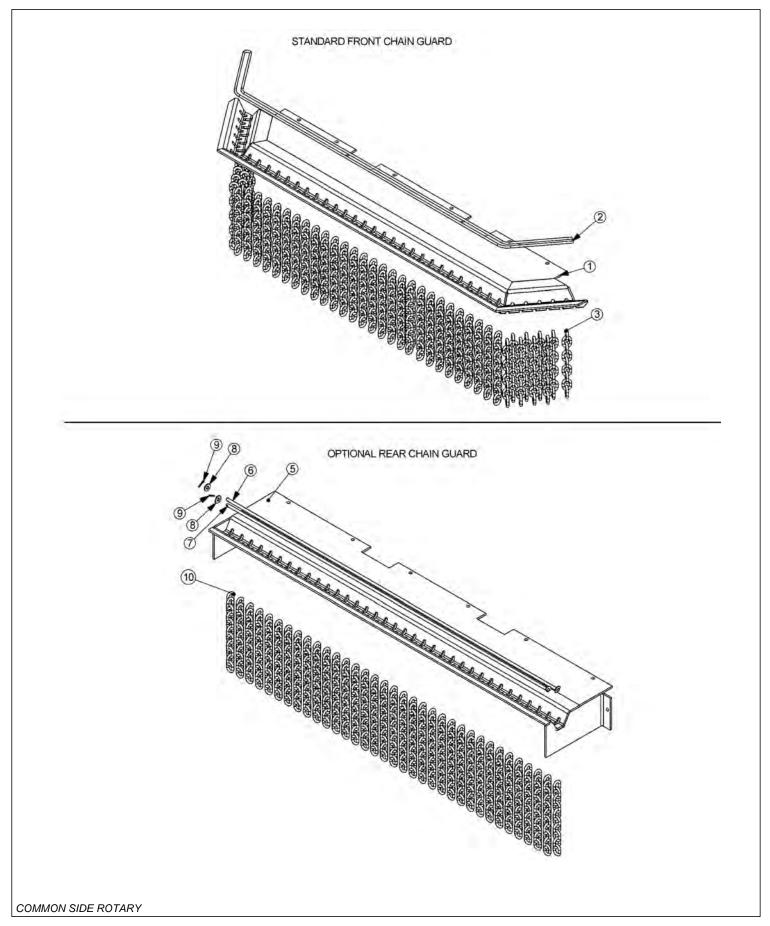
1 34260 1 RTRY, 72" DECK, COMBO - STD DUTY 31408A 1 RTRY, 72" DECK, COMBO - HEAVY DUTY 2 31931 1 GUARD,CHAIN,FRONT,SR72 3 6T1001 1 BRKT, MOTOR MTG, 60"SIDE RTRY 4 21248 2 SKID SHOE, TM72 5 21295B 1 FLAP, DEFLECTOR, TM72 6 21242A 1 BAR, FLAP, TM72 7 6T1024H5 1 SPINDLE ASSY,CPLT,HD,5/8" HOLES 8 21223 1 SPROCKET, 1-1/4" BORE 9 6T2277 6 CAPSCREW,3/4" X 2",NF	
2 31931 1 GUARD,CHAIN,FRONT,SR72 3 6T1001 1 BRKT, MOTOR MTG, 60"SIDE RTRY 4 21248 2 SKID SHOE, TM72 5 21295B 1 FLAP, DEFLECTOR, TM72 6 21242A 1 BAR, FLAP, TM72 7 6T1024H5 1 SPINDLE ASSY, CPLT, HD, 5/8" HOLES 8 21223 1 SPROCKET, 1-1/4" BORE	
3 6T1001 1 BRKT, MOTOR MTG, 60"SIDE RTRY 4 21248 2 SKID SHOE, TM72 5 21295B 1 FLAP, DEFLECTOR, TM72 6 21242A 1 BAR, FLAP, TM72 7 6T1024H5 1 SPINDLE ASSY, CPLT, HD, 5/8" HOLES 8 21223 1 SPROCKET, 1-1/4" BORE	
4 21248 2 SKID SHOE, TM72 5 21295B 1 FLAP, DEFLECTOR, TM72 6 21242A 1 BAR, FLAP, TM72 7 6T1024H5 1 SPINDLE ASSY, CPLT, HD, 5/8" HOLES 8 21223 1 SPROCKET, 1-1/4" BORE	
5 21295B 1 FLAP, DEFLECTOR, TM72 6 21242A 1 BAR, FLAP, TM72 7 6T1024H5 1 SPINDLE ASSY, CPLT, HD, 5/8" HOLES 8 21223 1 SPROCKET, 1-1/4" BORE	
6 21242A 1 BAR, FLAP, TM72 7 6T1024H5 1 SPINDLE ASSY, CPLT, HD, 5/8" HOLES 8 21223 1 SPROCKET, 1-1/4" BORE	
7 6T1024H5 1 SPINDLE ASSY,CPLT,HD,5/8" HOLES 8 21223 1 SPROCKET, 1-1/4" BORE	
8 21223 1 SPROCKET, 1-1/4" BORE	
9 6T2277 6 CAPSCREW 3/4" X 2" NE	
γ 012211 0 CALGCALW, β 7 A 2, γ 1	
10 21993 6 LOCKWASHER,3/4",GR 8	
11 6T2413 6 HEX NUT,3/4",NF,GR 8	
12 6T2270 10 PLOW BOLT,3/8" X 1",NC	
13 22016 29 FLATWASHER,3/8"	
14 21625 29 HEX NUT,3/8",NC	
15 21631 11 CAPSCREW, 3/8" X 1-1/4",NC	
16 21783 4 CAPSCREW, 5/8" X 2",NC	
17 21992 4 LOCKWASHER, 5/8"	
18 21775 4 HEX NUT, 5/8"	
19 25270 8 FLATWASHER,5/8",GR 8	
20 6T0822 2 SHIM, MOTOR MOUNT, 14GA. (AS NEEDED)	1
21 6T0822A 2 SHIM, MOTOR MOUNT, 18 GA. (AS NEEDED)
22 06504011 1 MOTOR,(M365-2 1/4" GEAR)	
23 6T1029 1 CHAIN, COUPLING	
24 6T1033 1 COVER, COUPLING	
25 21733 4 CAPSCREW, 1/2" X 2",NC	
26 21990 4 LOCKWASHER,1/2"	
27 21725 4 HEX NUT, 1/2",NC	
28 21632 8 CAPSCREW,3/8" X 1-1/2",NC	
29 21988 8 LOCKWASHER,3/8"	

60IN SIDE TM CHAIN GUARDS



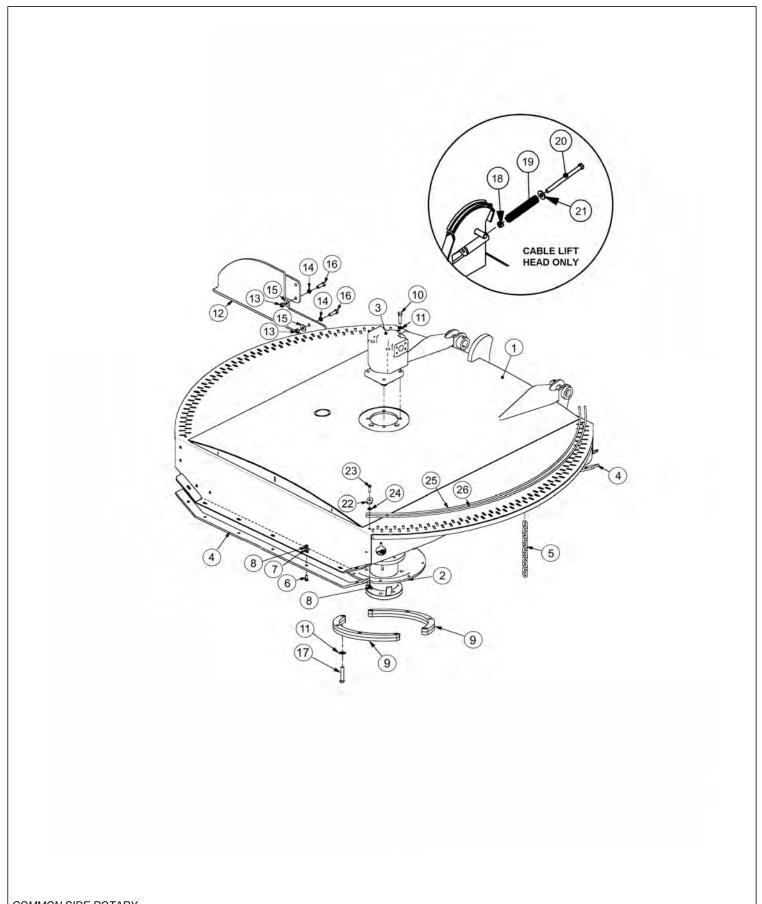
ITEM	PART NO.	QTY.	DESCRIPTION
	31773	-	GUARD,CHAIN,TM60,FRONT,ASSY
1	31762	1	GUARD, CHAIN, TM60, FRONT
2	28407	12	CABLE,5/16",BULK (QTY IN FEET)
3	22993	77	CHAIN,5/16",GR30,9 LINK
4	28408	4	U-BOLT,CABLE,5/16" (NOT SHOWN)
	31774	-	GUARD, CHAIN, TM60, REAR, ASSY
5	31763	1	GUARD, CHAIN, TM60, REAR
6	31879	1	ROD,SHORT,TM60
7	31878	1	ROD,LONG,TM60
8	22016	2	FLATWASHER,3/8",GR8
9	6T3028	2	COTTER PIN,1/8" X 1"
10	22992	69	CHAIN,5/16",GR30,10 LINK

72IN SIDE TM CHAIN GUARDS



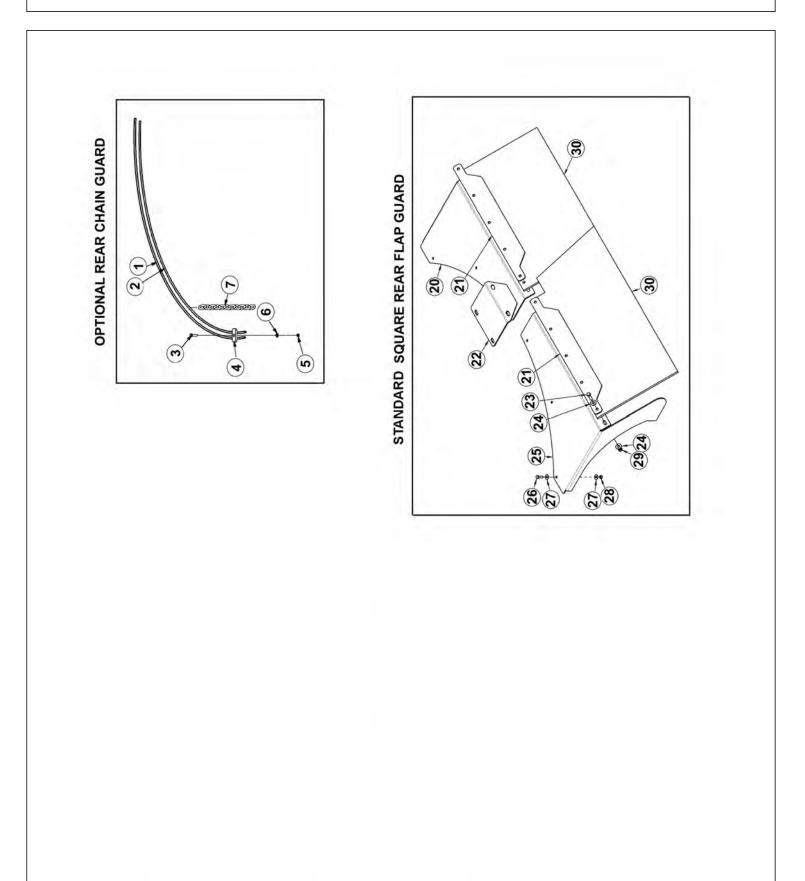
ITEM	PART NO.	QTY.	DESCRIPTION
	31931	-	GUARD, CHAIN, TM72, FRONT, ASSY
1	31863	1	GUARD, CHAIN, TM72, FRONT
2	28407	14	CABLE,5/16",BULK (QTY IN FEET)
3	22993	91	CHAIN,5/16",GR30,9 LINK
4	28408	4	U-BOLT,CABLE,5/16" (NOT SHOWN)
	31932	-	GUARD, CHAIN, TM60, REAR, ASSY
5	31864	1	GUARD, CHAIN, TM60, REAR
6	31934	1	ROD,LONG,TM72
7	31933	1	ROD,SHORT,TM72
8	22016	2	FLATWASHER,3/8",GR8
9	6T3028	2	COTTER PIN,1/8" X 1"
10	22992	83	CHAIN,5/16",GR30,10 LINK

60IN SIDE TSR ROTARY MOWER



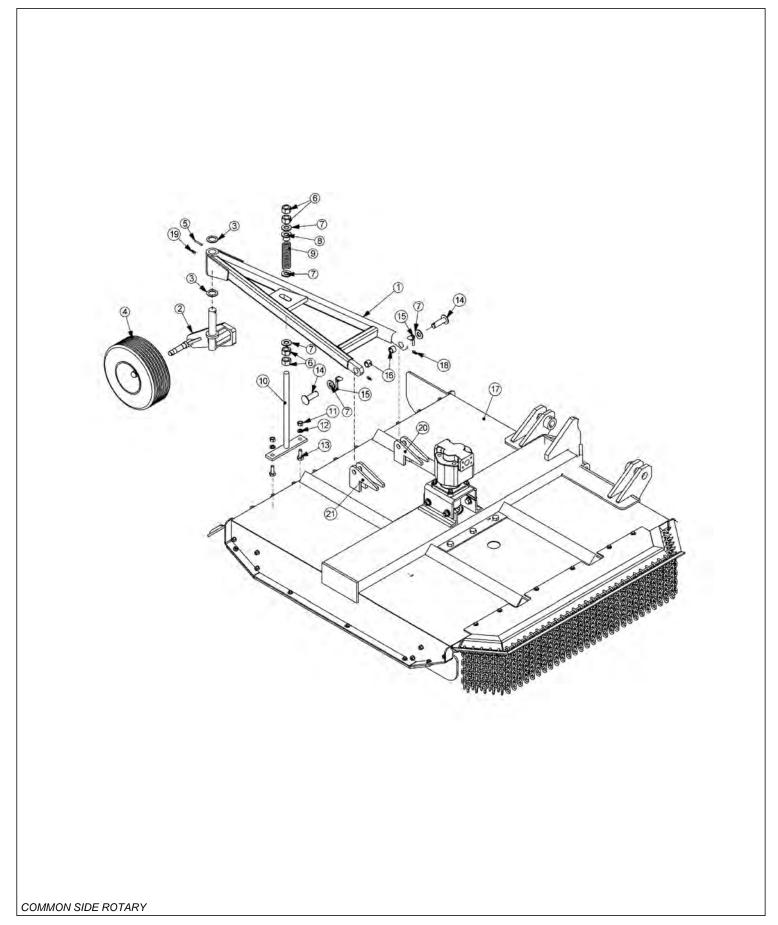
	ITEM	PART NO.	QTY.	DESCRIPTION
	1	34975	1	HEAVY DUTY GRASSKAT COMBO
		06320005	1	STD DUTY GRASSKAT COMBO
		06320008	1	HEAVY DUTY GRASSKAT CABLE
	2	34980	1	SPINDLE ASSY,TM 60"
	3	06504016	1	CURRENT MOTOR,(M365-1 1/4" 14-SPLINE)
	4	06410254	2	SKID,OUTBOARD,TM60
	5	22992	156	CHAIN,10 LINK
	6	6T2270	14	PLOW BOLT,3/8" X 1" NC
	7	22016	26	FLATWASHER,3/8"
	8	21625	30	HEX NUT,3/8",NC
	9	06320011	2	SPACER,TSF,SPINDLE
	10	6T1025	4	CAPSCREW, 1/2 X 2,GR 8,NC
	11	06533004	12	FLATWASHER,1/2,SAE,GR 8
	12	06370029	1	TIRE GUARD, LEFT
	13	21725	8	HEX NUT, 1/2",NC
	14	21990	8	LOCKWASHER, 1/2"
	15	22018	8	FLATWASHER, 1/2",WIDE
	16	21731	4	CAPSCREW, 1/2" X 1-1/2" NC
	17	06530221	8	CAPSCREW,1/2 X 2-1/4,NF,GR8
	18	21745	1	NYLOCK NUT, 1/2
	19	21727	1	SPRING, PUSHOFF, SIDE RTRY
	20	27005	1	CAPSCREW, 1/2 X 7,NC
	21	22018	1	FLATWASHER,1/2",WIDE
	22	34972	4	PLATE,CAP,CHAIN
	23	21631	16	CAPSCREW, 3/8 X 1-1/4,NC
	24	21988	16	LOCKWASHER, 3/8"
	25	34974	2	ROD,CHAIN,INNER,TM60
	26	34973	2	ROD,CHAIN,OUTER,TM60
н				

60IN SIDE TSR REAR GUARDS



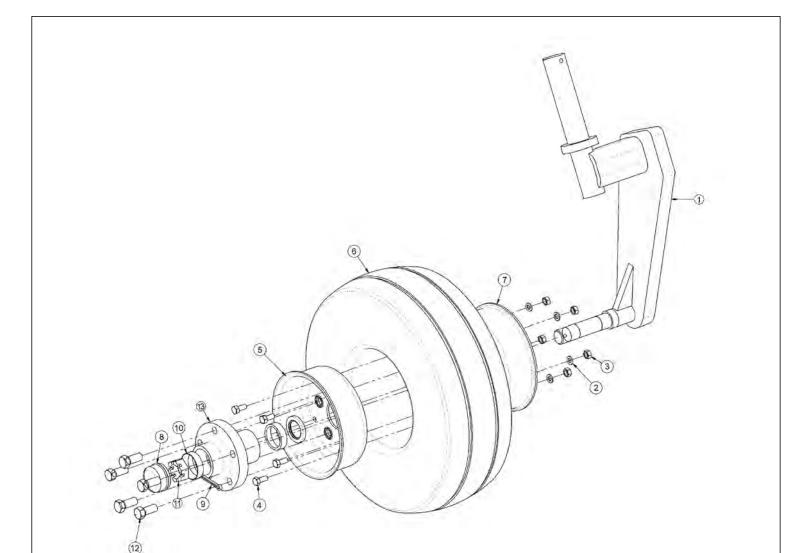
ITEM	PART NO.	QTY.	DESCRIPTION
1	34973	2	ROD,CHAIN,OUTER,TM60
2	34974	2	ROD, CHAIN, INNER, TM60
3	21631	16	CAPSCREW, 3/8 X 1-1/4,NC
4	34972	4	PLATE,CAP,CHAIN
5	21625	30	HEX NUT,3/8",NC
6	21988	16	LOCKWASHER, 3/8"
7	22992	156	CHAIN,10 LINK
20	06410947	1	MNT,FLAP,RH,EXT,TSR
21	06401184	2	STRAP,FLAP,EXT,TSR
22	06410948	1	COVER,FLAP,EXT,TSR
23	21632	10	CAPSCREW,3/8" X 1-1/2" NC
24	22016	20	FLATWASHER,3/8",GR8
25	06410946	1	MNT,FLAP,LH,EXT,TSR
26	21580	6	CAPSCREW,5/16 X 1 NC
27	22015	12	FLATWASHER,5/16
28	21577	6	NYLOCK NUT, 5/16,NC
29	21625	10	HEX NUT,3/8",NC
30	06520331	2	FLAP,EXT,TSR

SIDE ROTARY CASTER WHEEL ASSEMBLY



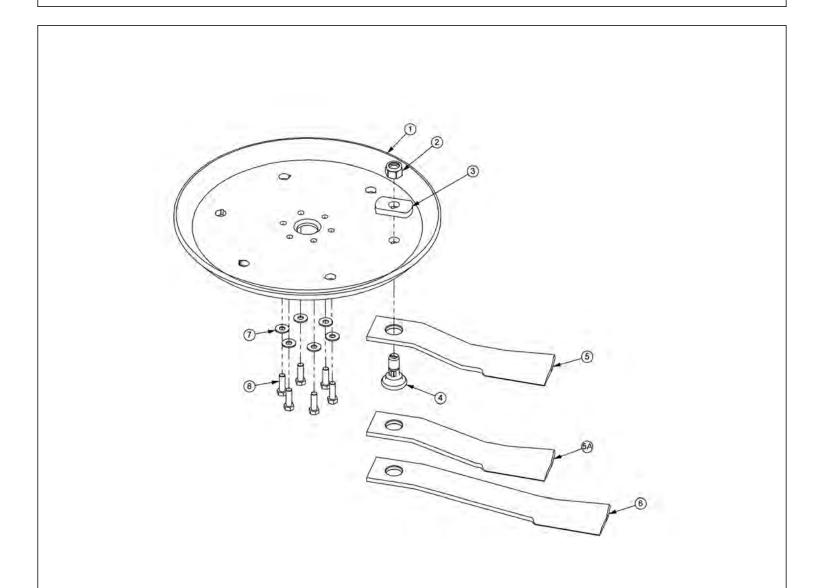
ITEM	PART NO.	QTY.	DESCRIPTION
1	25214C	1	FRAME,CASTER,WHL (TM60)
	28297A	-	FRAME, CASTER WHL (TM72)
2	22057	1	SPINDLE,CASTER AXLE,ASSY
3	6T2617	2	BUSHING, MACH, 1-1/2IDX 2-1/4OD
4	28548	1	CASTER WHEEL, SOLID TIRE
	22065	1	HUB,ASSY,CASTER
	22066	1	HUB,CASTER
	22070	1	DUST CAP
	22071	5	HUB STUD
	22073	1	HEX NUT,1",NF (SLOTTED)
	22533	1	COTTER PIN,3/16" X 2"
	6T0830	2	BEARING, CONE, CASTER WHEEL
	6T0838	1	SEAL
	23329	1	WHEEL,CPLT,SOLID TIRE
	21416	1	TIRE,SOLID
	22697	1	RIM,OUTER
	22696	1	RIM,CASTER
5	6T3014	1	ROLL PIN,1/4" X 2"
6	21925	4	HEX NUT,1",NC
7	22023	5	FLATWASHER,1"
8	22753	1	TUBE,PROTECTOR
9	22058	1	SPRING,REAR RTRY
10	22059B	1	ADJ ROD,TRR
11	21775	2	HEX NUT,5/8"
12	21992	2	LOCKWASHER,5/8"
13	21782	2	CAPSCREW,5/8" X 1-3/4",NC
14	22060	2	CASTER FRAME PIN
15	TF1143	2	PIN,LYNCH,7/16" X 2"
16	TB3010	2	BUSHING,1"
17		1	RTRY,CPLT,TM
18	6T3207	2	GREASE ZERK,1/4" X STR
19	6T3211	1	GREASE ZERK,1/8" X STR
20	21441	2	CASTER FRAME ANCHOR (TM60)
	42527	2	CASTER FRAME ANCHOR (TM72)
21	21442	2	CASTER FRAME ANCHOR (TM60)
	42527	2	CASTER FRAME ANCHOR (TM72)

CASTER WHEEL ASSEMBLY



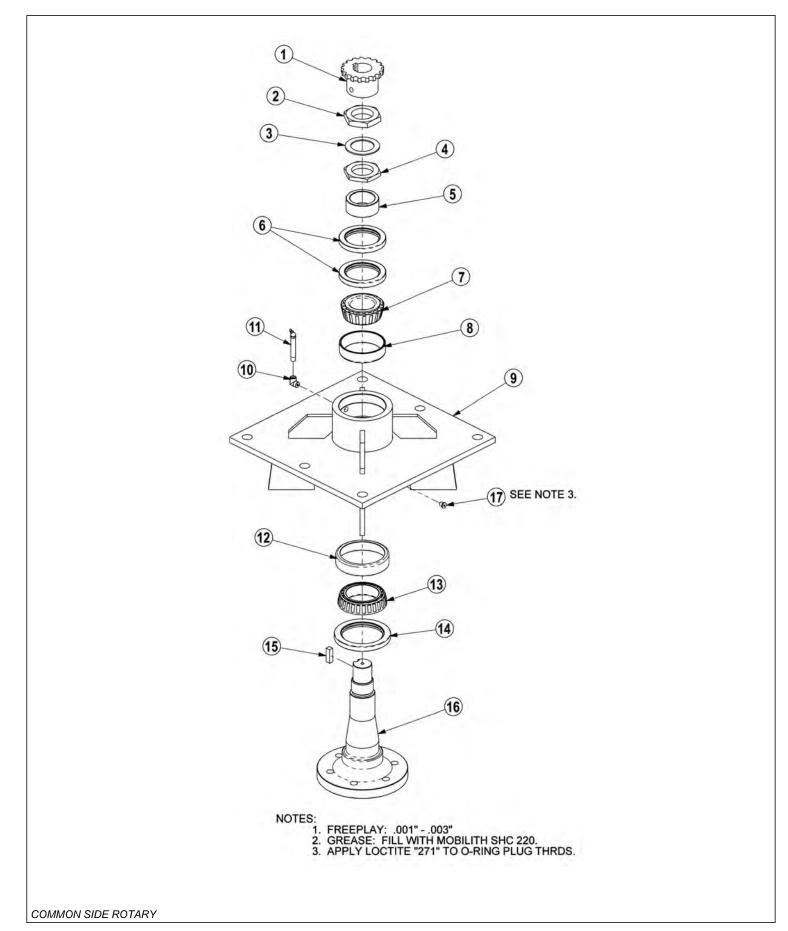
ITEM	PART NO.	QTY.	DESCRIPTION
1	22057	1	SPINDLE,CASTER AXLE,ASSY
2	21987	5	LOCKWASHER,5/16"
3	21575	5	HEX NUT,5/16"
4	28548	5	CAPSCREW,5/16" X 3/4",NC
5	22697	1	RIM,OUTER,CASTER ASSY
6	21416	1	TIRE,SOLID
7	22696	1	RIM,CASTER WHEEL
8	22070	1	DUST CAP
9	22533	1	COTTER PIN,3/16" X 2"
10	6T0836	2	CUP,CASTER WHEEL
11	22073	1	HEX NUT,1",NF (SLOTTED JAM NUT)
12	22071	5	HUB STUD
13	22066	1	HUB,CASTER WHEEL

ROTARY DISK AND KNIVES



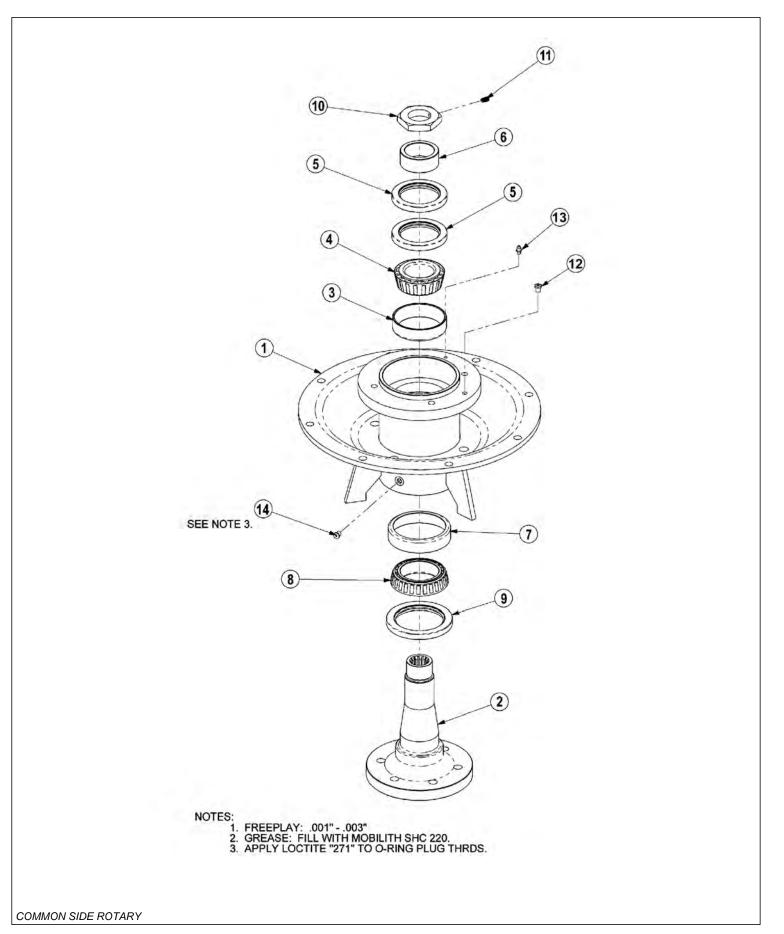
ITEM	PART NO.	ΟΤΥ	DESCRIPTION
1	34876	1	BLADE MOUNTING DISK
2	6T1023R	2	NYLOCK NUT,1-1/8"
3	34878	2	SPACER
4	34497	2	KNIFE MOUNTING BOLT
5	34685	2	KNIFE,60" HIGH SUCTION - STANDARD
5A	34684	2	KNIFE,60" - OPTIONAL
6	34682	2	KNIFE 72" (MOUNT ON 72" MOWER ONLY)
7	25270	6	FLATWASHER,5/8",USS,GR8
8	6T2259	6	CAPSCREW,5/8" X 1-3/4",NF
	6T1825	-	LOCTITE - USED ON ALL DISK MOUNTING BOLTS
	27167	-	BOLT KIT (INCLUDE ITEMS 7 & 8)
	06700002	-	KIT,60/72,DISK,KNF MTG (INCLUDE ITEM 1, 3,7 & 8)

TM MOWER SPINDLE ASSEMBLY



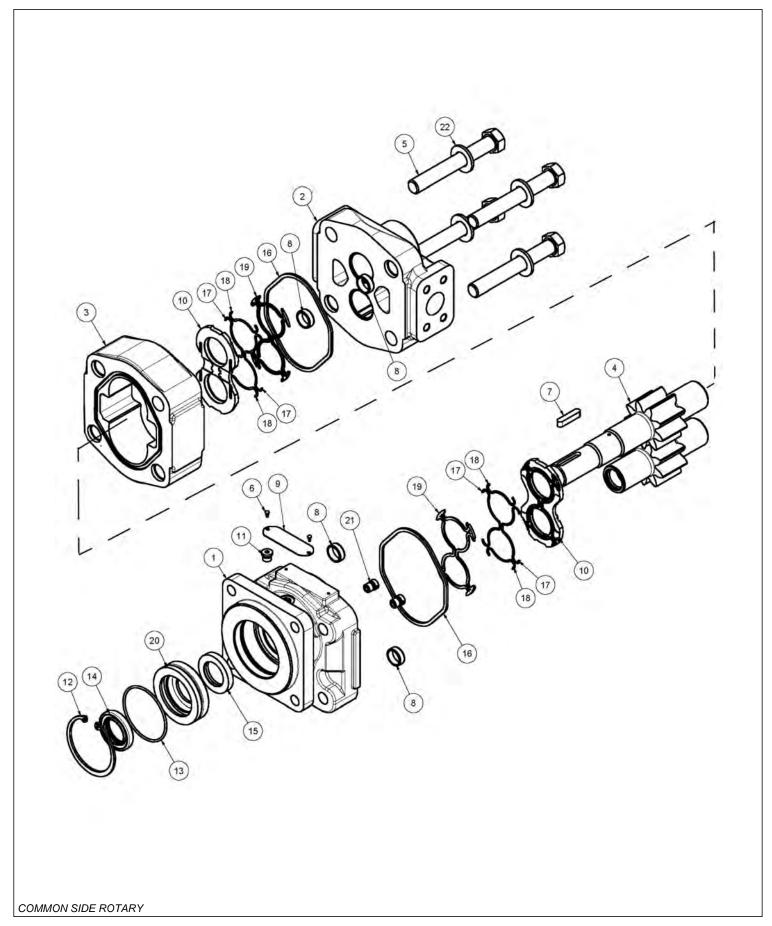
ITEM	PART NO.	QTY.	DESCRIPTION
	6T1024H5	-	SPINDLE ASSEMBLY COMPLETE
1	6T1031	1	SPROCKET
2	6T1016	1	BEARING LOCK NUT - THICK
3	22596	1	JAM WASHER
4	6T1015	1	BEARING ADJUSTMENT NUT - THIN
5	6T1014	1	BEARING ADJUSTMENT SLEEVE
6	6T1011	1	UPPER SEAL - SET OF 2
7	6T1012	1	BEARING CONE
8	6T1013	1	BEARING CUP
9	6T1010H	1	SPINDLE HOUSING
10	30570	1	FITTING STREET ELBOW
11	33990	1	GREASE ZERK
12	6T1013H	1	BEARING CUP
13	6T1012H	1	BEARING CONE
14	6T1011H	1	LOWER SEAL
15	6T1019	1	SPINDLE KEY
16	PT1018H-5	1	SPINDLE
17	06503064	1	O-RING PLUG, 1/8"
	31771	-	SPINDLE REBUILD KIT (INCLUDES ITEMS 2 - 8 AND 12 - 15)

TSR MOWER SPINDLE ASSEMBLY



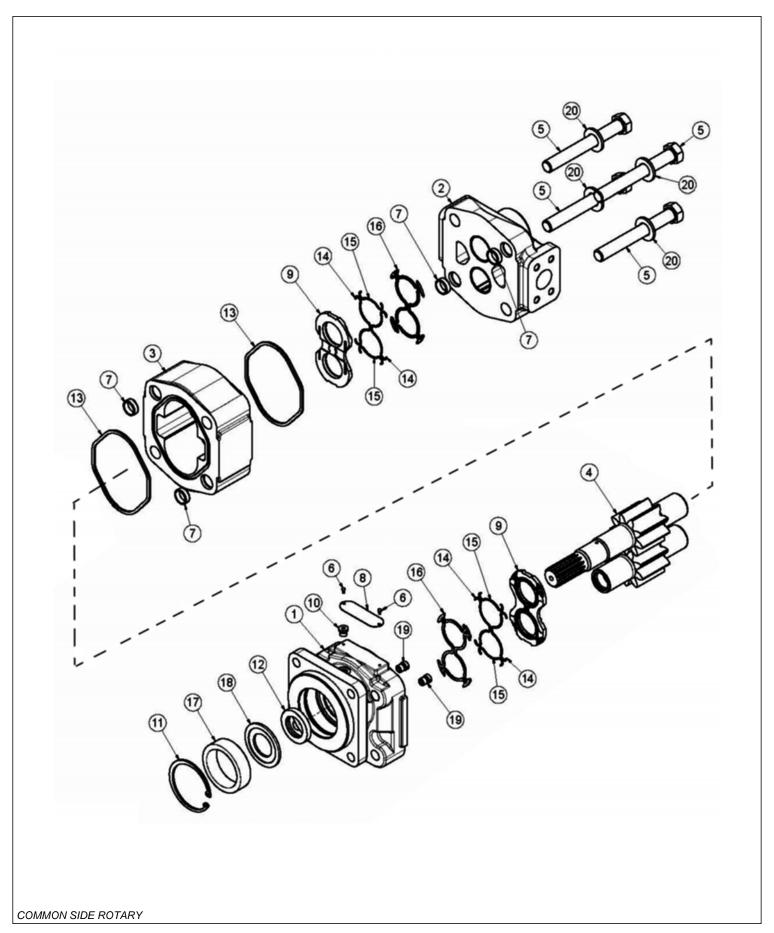
ITEM	PART NO.	QTY.	DESCRIPTION
	34980	-	SPINDLE ASSEMBLY COMPLETE
1	34978	1	SPINDLE MOUNT
2	34979	1	SPINDLE,TM60
3	6T1013	1	BEARING CUP
4	6T1012	1	BEARING CONE
5	6T1011	1	UPPER SEAL - SET OF 2
6	6T1014	1	BEARING ADJUSTMENT SLEEVE
7	6T1013H	1	BEARING,CUP,HD
8	6T1012H	1	BEARING CONE,HD
9	6T1011H	1	SEAL,LOWER,HD
10	34985	1	NUT W/SETSCREW
11	6T2275	1	SETSCREW,5/16" X 1/2",NC
12	34988	1	RELIEF,1PSI,1/8" NPT
13	6T3207	1	ZERK,1/4" X STR
14	06503064	1	O-RING PLUG, 1/8"

ROTARY MOTOR BREAKDOWN



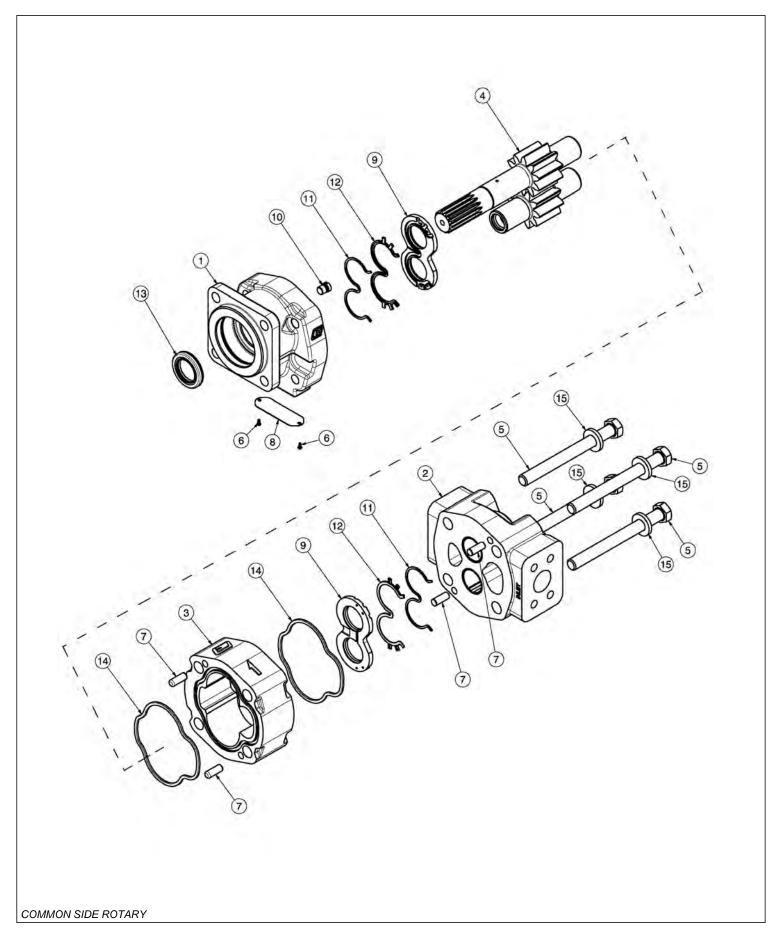
		OTV	DESCRIPTION
	PART NO.	QII.	DESCRIPTION
	06504011	-	MOTOR ASSEMBLY
1	22790	1	END,COVER
2	06504088	1	HOUSING, PEC
3	06504111	1	HOUSING, GEAR
4	06504026	1	SET, GEAR SHAFT
5	06504104	4	CAPSCREW
6	06504078	2	SCREW, DRIVE
7	06504092	1	KEY
8	06504093	4	PIN, DOWEL
9	06504094	1	NAME PLATE
10	06504095	2	THRPL
11	2961940	1	PLUG, ODT
12	2962200	1	RING, SNAP
13	06504096	1	O RING
14	6T5101	1	SEAL, LIP
15	06504097	1	SEAL, LIP
16	22797	2	SEAL, SQ-R
17	06504098	4	SEAL, SIDE CHAN
18	06504099	4	SEAL, END CHAN
19	06504100	2	SEAL, BK-UP
20	06504101	1	RTNR, SEAL
21	6T5809	2	CHECK ASS'Y
22	06504102	4	WASHER
	06504103	-	SEAL KIT

60IN TSR ROTARY MOTOR BREAKDOWN



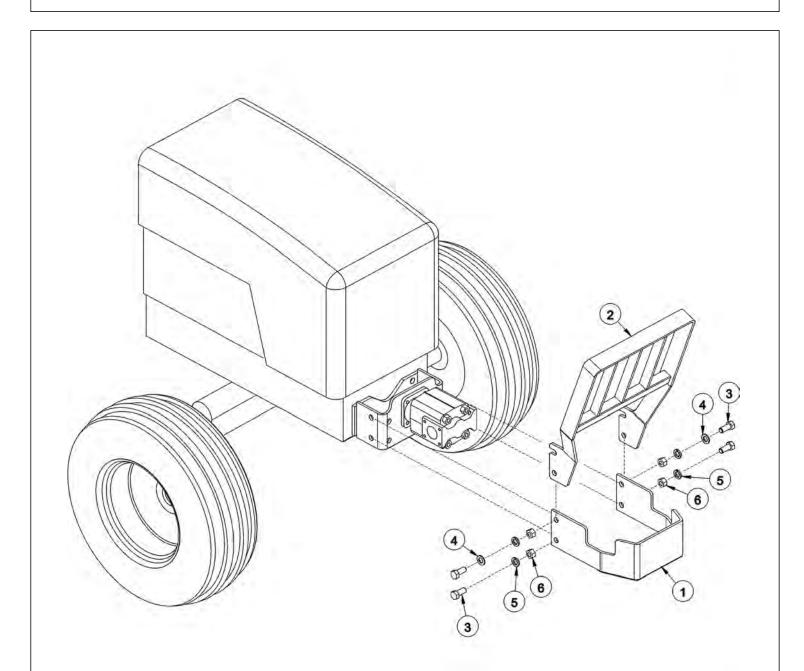
ITEM	PART NO.	QTY.	DESCRIPTION
	06504016	-	MOTOR(M365-1 1/4SPLINE),SEALED
1	22790	1	COVER,END
2	06504088	1	HOUSING,PEC
3	06504111	1	HOUSING,GEAR
4	06504110	1	SET,GEAR SHAFT
5	06504104	4	CAP SCREW
6	06504078	2	SCREW, DRIVE
7	06504093	4	PIN,DOWEL
8	06504094	1	NAME PLATE
9	06504095	2	THRPL
10	02961940	1	PLUG,ODT (0.25)
11	6T5200	1	RING,SNAP
12	06504097	1	SEAL,LIP
13	22797	2	SEAL,SQ-R
14	06504098	4	SEAL,SIDE CHAN
15	06504099	4	SEAL,END CHAN
16	06504100	2	SEAL,BK-UP
17	06504112	1	SPACER
18	06504113	1	RTNR,SEAL
19	6T5809	2	CHECK ASS'Y
20	06504102	4	WASHER
	06504022	1	SEAL KIT

FRONT HYDRAULIC PUMP BREAKDOWN



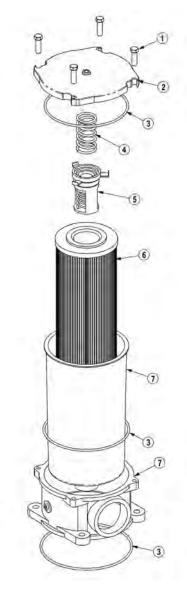
ITEM	PART NO.	QTY.	DESCRIPTION
	23152	1	PUMP ASSEMBLY,1-3/4",COMPLETE
1	22766	1	SHAFT END COVER
2	22779	1	PORT END COVER
3	22774	1	GEAR HOUSING,1-3/4"
4	22771	1	GEAR SET
5	23824	4	CAPSCREW
6	06504078	2	SCREW, DRIVE
7	22773	4	DOWEL PINS
8	06504077	1	NAMEPLATE
9	22770	2	THRUST PLATE
10	22767	1	PLUG
11	06504075	2	SEAL,BK-UP
12	06504074	2	SEAL,CHAN
13	22765	1	SEAL,LIP
14	06504076	2	SEAL,SQ-R
15	02961917	4	WASHER
	24150	1	SEAL KIT (INCLUDES 11, 12, 13 AND 14)

PUMP AND GRILL GUARD OPTIONS



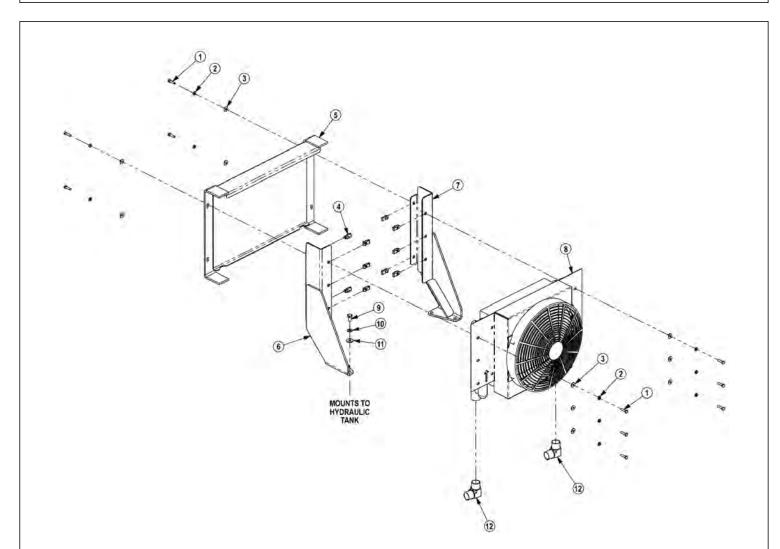
ITEM	PART NO.	QTY.	DESCRIPTION
1	32430	1	UNIVERSAL PUMP GUARD
2	32737	1	UNIVERSAL GRILL GUARD
3	21833	4	CAPSCREW,3/4" X 2-1/4",NC
4	22021	2	FLATWASHER,3/4"
5	21993	4	LOCKWASHER,3/4"
6	21825	4	HEX NUT,3/4",NC

RESERVOIR TANK FILTER ASSEMBLY



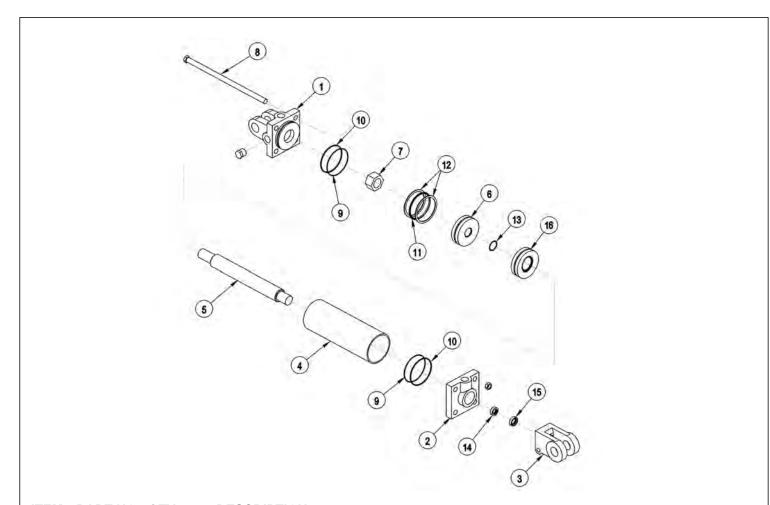
ITEM	PART NO.	QTY.	DESCRIPTION
	06505044	-	FILTER ASSY SAE 10 MICRON
1	28583	4	CAPSCREW,8MM X 25MM(1.25 PITCH)
2	06505045	1	COVER
3	06505046	1	SEAL KIT
4	06505047	1	SPRING
5	06505048	1	BYPASS
6	35259	1	FILTER,10 MIC,RETURN LINE
7	06505049	1	CAN/BODY

COOLER ASSEMBLY



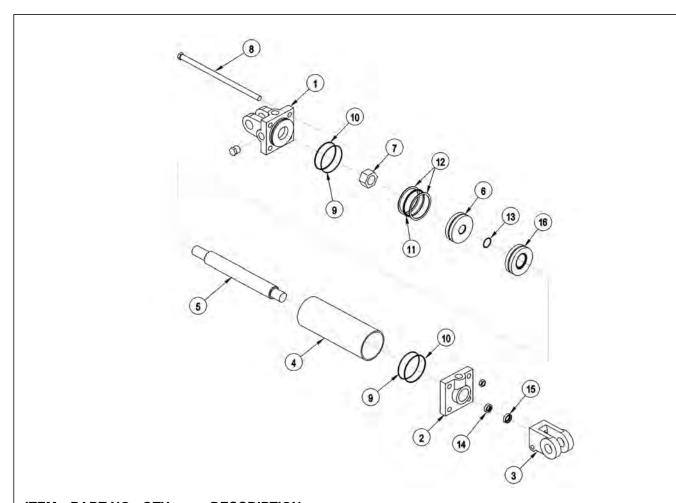
ITEM	PART NO.	QTY.	DESCRIPTION
1	21530	10	CAPSCREW,1/4 X1 NC
2	21986	10	LOCKWASHER,1/4
3	22014	10	FLATWASHER,1/4
4	35176	10	1/4 U-NUT
5	06370015	1	SCREEN,COOLER,FRNT
6	06380006	1	MNT,COOLER,BUMPER TANK,RH
7	06380007	1	MNT,COOLER,BUMPER TANK,LH
8	06510026	1	COOLER, FRONT MNT
	06510029	1	FAN ASSY, ONLY
9	21629	4	CAPSCREW,3/8 X 3/4 NC
10	21988	4	LOCKWASHER,3/8
11	22016	4	FLATWASHER,3/8
12	34117	2	ELBOW,1MOR X 1MJ90,FORGED

3IN X 10IN HYDRAULIC CYLINDER BREAKDOWN



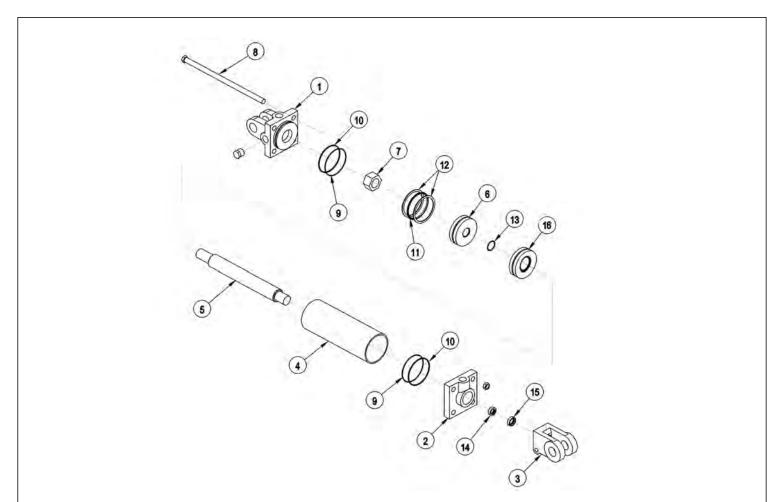
ITEM	PART NO.	QTY.	DESCRIPTION
	6T0151R	-	HYD. CYLINDER 3" X 10"
1	6T0167	1	CYLINDER BUTT
2	6T0170	1	CYLINDER GLAND
3	6T0178	1	CLEVIS END
4	6T0164	1	CYLINDER TUBE
5	6T0161	1	PISTON ROD
6	6T0173	1	PISTON
7	6T0179	1	LOCKNUT
8	6T0176	4	TIE ROD ASY
	6T0187	-	SEAL KIT
9		2	O - RING
10		2	BACK - UP WASHER
11		1	O - RING
12		2	BACK - UP WASHER
13		1	O - RING
14		1	U - CUP
15		1	WIPER

3IN X 12IN HYDRAULIC CYLINDER BREAKDOWN



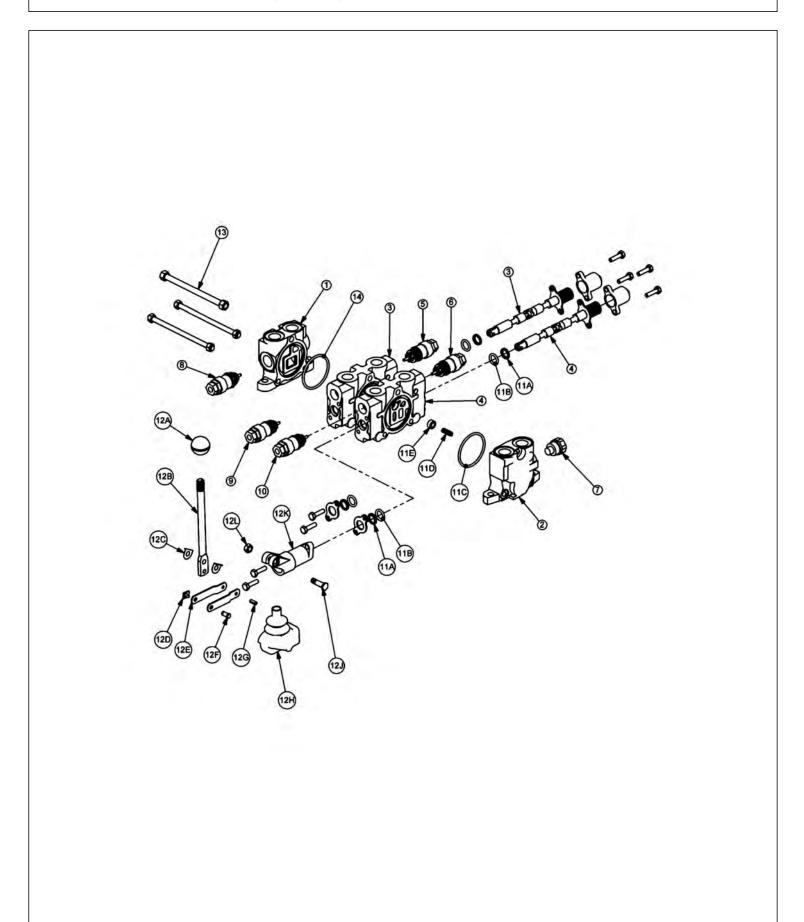
ITEM	PART NO.	QTY.	DESCRIPTION
	32215	-	HYD. CYLINDER 3" X 12" (STD DUTY)
	25343	-	HYD. CYLINDER 3" X 12" (HVY DUTY)
1	6T0167	1	CYLINDER BUTT
2	6T0170	1	CYLINDER GLAND
3	6T0178	1	CLEVIS END
4	6T0204	1	CYLINDER TUBE
5	6T0203	1	PISTON ROD
6	6T0173	1	PISTON
7	6T0179	1	LOCKNUT
8	6T0205	4	TIE ROD ASY
	6T0187	-	SEAL KIT
9		2	O - RING
10		2	BACK - UP WASHER
11		1	O - RING
12		2	BACK - UP WASHER
13		1	O - RING
14		1	U - CUP
15		1	WIPER

3IN X 18IN HYDRAULIC CYLINDER BREAKDOWN



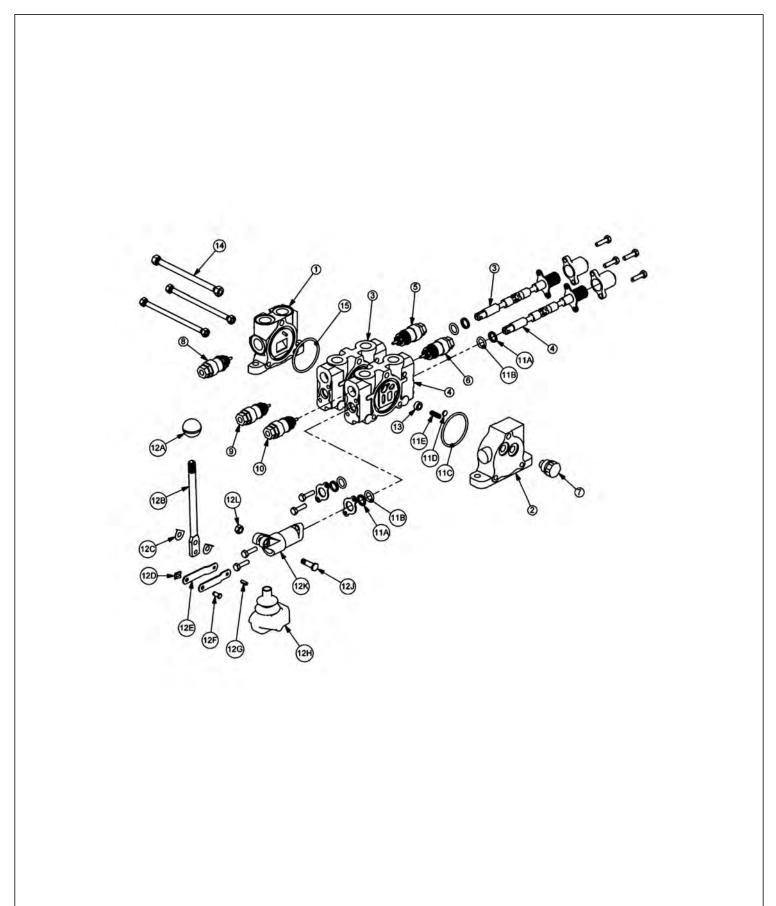
ITEM	PART NO.	QTY.	DESCRIPTION
	6T0150	-	CYLINDER 3" X 18"
1	6T0167	1	CYLINDER BUTT
2	6T0170	1	CYLINDER GLAND
3	6T0178	1	CLEVIS END
4	6T0165	1	CYLINDER TUBE
5	6T0162	1	PISTON ROD
6	6T0173	1	PISTON
7	6T0179	1	LOCKNUT
8	6T0177	4	TIE ROD ASY
	6T0187	-	SEAL KIT
9		2	O - RING
10		2	BACK - UP WASHER
11		1	O - RING
12		2	BACK - UP WASHER
13		1	O - RING
14		1	U - CUP
15		1	WIPER
16	6T0206	1	SPACER

CABLE (MANUAL) LIFT VALVE BREAKDOWN - 30801



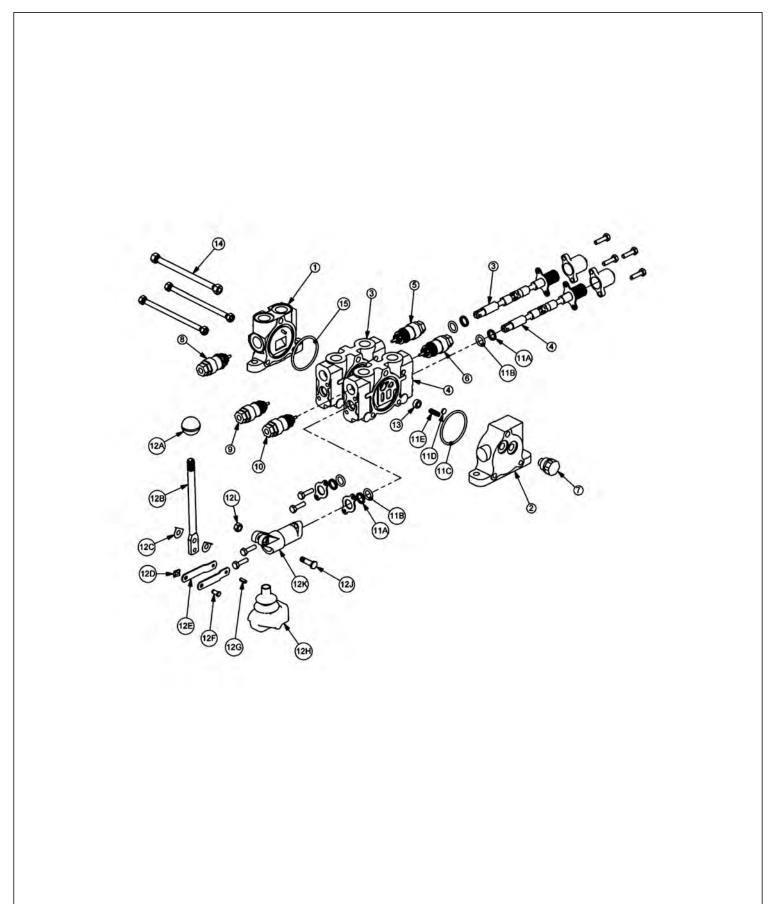
	ITEM	PART NO.	QTY.	DESCRIPTION
	1	TB1017S	1	INLET END COVER
	2	TB1702	1	END COVER, POWER BEYOND
	3	TB1017P	1	VALVE SECTION (SINGLE ACTING, SPRING DETENT)
	4	06502091	1	VALVE SECTION (DOUBLE ACTING, CENTER SPRING) (NO AUX VALVE PORTS)
	5	N/A	-	N/A
	6	N/A	-	N/A
	7	TB1017M	1	SHUT-OFF PLUG
	8	TB1017E	1	RELIEF VALVE, 2250 PSI
	9	TB1017M	1	SHUT-OFF PLUG
	10	N/A	-	N/A
	11	TB1017A	2	VALVE SEAL KIT (FOR ONE SECTION)
	11A		2	WIPER
	11B		2	O-RING SMALL
	11C		1	O-RING LARGE
	11D		1	SPRING
	11E		1	PUCKET
	12	TB1017L	2	LEVER KIT (FOR ONE SECTION)
	12A		1	LEVER KNOB
	12B		1	LEVER
	12C		2	LEVER WASHER
	12D		1	LEVER CLIP
	12E		2	LINKAGE
	12F		1	LEVER PIN
	12G		1	ROLL PIN
	12H		1	LEVER BOOT
	12J		1	LEVER BOLT
	12K		1	LEVER DUST COVER
	12L		1	LEVER NUT
	13	TB1017X	1	TIE ROD KIT
	14	24214	1	O-RING, LARGE
- 1				

CABLE (MANUAL) LIFT VALVE BREAKDOWN - 31320



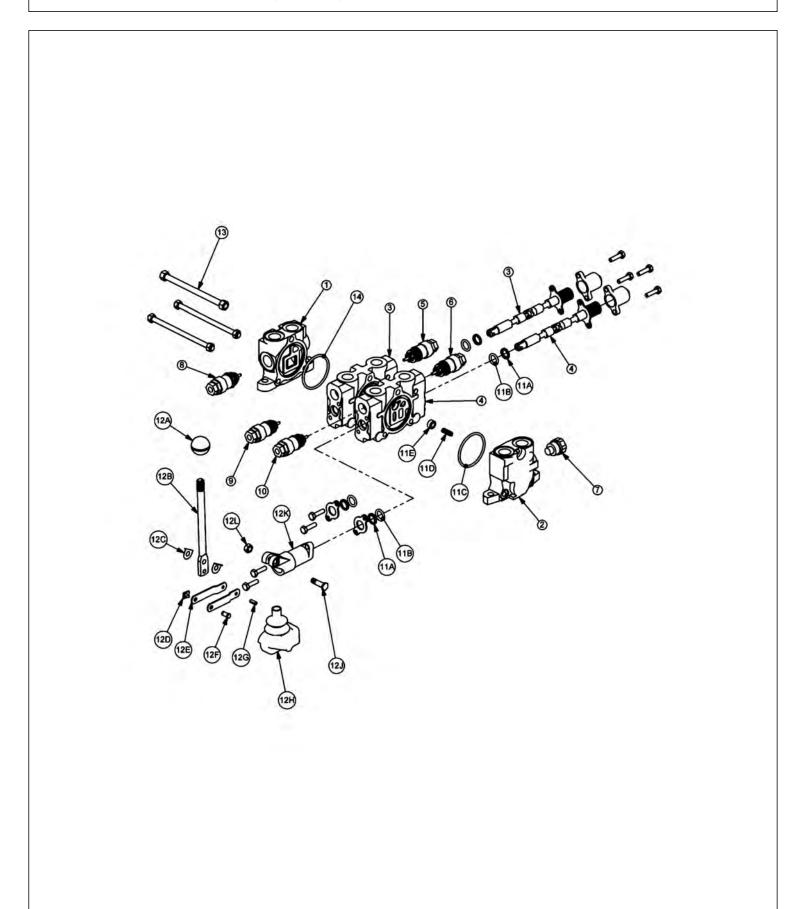
	ITEM	PART NO.	QTY.	DESCRIPTION
	1	31595	1	INLET END COVER
	2	31594	1	END COVER, LOAD SENSE
	3	31597	1	VALVE SECTION (DOUBLE ACTING, CENTER SPRING)
	4	31597	1	VALVE SECTION (DOUBLE ACTING, CENTER SPRING)
	5	06503067	1	RELIEF PLUG
	6	06503067	1	RELIEF PLUG
	7	N/A	-	N/A
	8	6T4209	1	RELIEF PLUG
	9	31862	1	RELIEF VALVE, 2175 PSI
	10	31862	1	RELIEF VALVE, 2175 PSI
	11	31593	2	VALVE SEAL KIT (FOR ONE SECTION)
	11A		2	WIPER
	11B		2	O-RING SMALL
	11C		1	O-RING LARGE
	11D		1	SHUTTLE DISC
	11E		1	SPRING
	12	TB1017L	2	LEVER KIT (FOR ONE SECTION)
	12A		1	LEVER KNOB
	12B		1	LEVER
	12C		2	LEVER WASHER
	12D		1	LEVER CLIP
	12E		2	LINKAGE
	12F		1	LEVER PIN
	12G		1	ROLL PIN
	12H		1	LEVER BOOT
	12J		1	LEVER BOLT
	12K		1	LEVER DUST COVER
	12L		1	LEVER NUT
	13	31603	2	COMPENSATOR
	14	TB1017X	1	TIE ROD KIT
	15	24214	1	O-RING, LARGE
1				

CABLE (MANUAL) LIFT VALVE BREAKDOWN - 31321



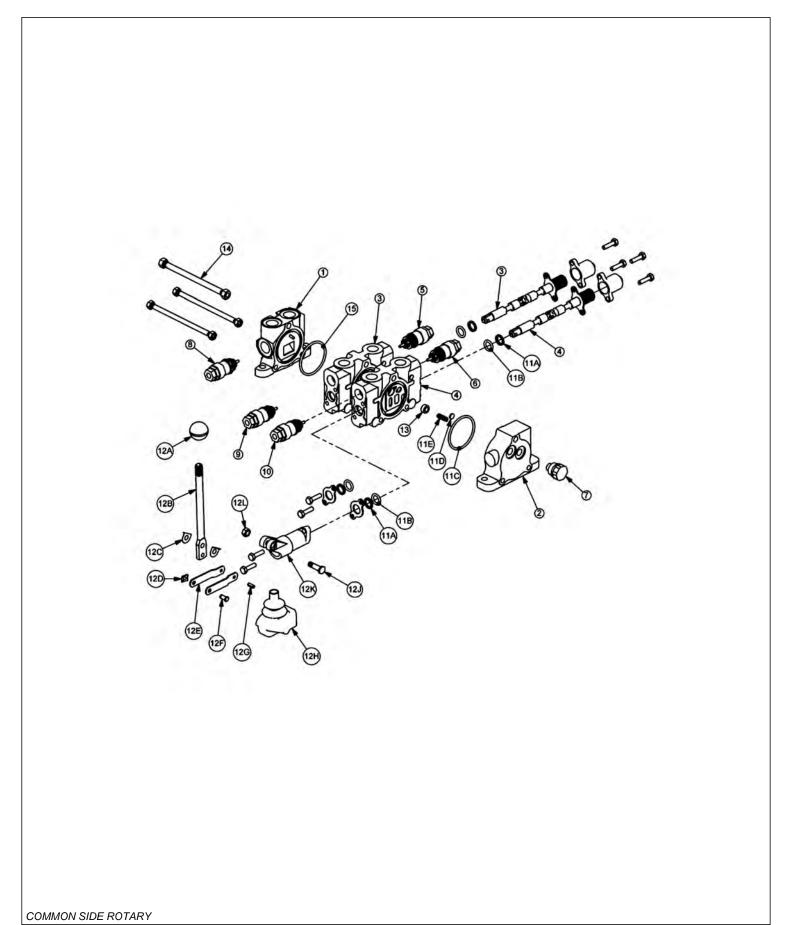
	ITEM	PART NO.	QTY.	DESCRIPTION
	1	31595	1	INLET END COVER
	2	31594	1	END COVER, LOAD SENSE
	3	31597	1	VALVE SECTION (DOUBLE ACTING, CENTER SPRING)
	4	31597	1	VALVE SECTION (DOUBLE ACTING, CENTER SPRING)
	5	06503067	1	RELIEF PLUG
	6	31861	1	RELIEF VALVE, 360 PSI
	7	N/A	-	N/A
	8	6T4209	1	RELIEF PLUG
	9	31862	1	RELIEF VALVE, 2175 PSI
	10	31862	1	RELIEF VALVE, 2175 PSI
	11	31593	2	VALVE SEAL KIT (FOR ONE SECTION)
	11A		2	WIPER
	11B		2	O-RING SMALL
	11C		1	O-RING LARGE
	11D		1	SHUTTLE DISC
	11E		1	SPRING
	12	TB1017L	2	LEVER KIT (FOR ONE SECTION)
	12A		1	LEVER KNOB
	12B		1	LEVER
	12C		2	LEVER WASHER
	12D		1	LEVER CLIP
	12E		2	LINKAGE
	12F		1	LEVER PIN
	12G		1	ROLL PIN
	12H		1	LEVER BOOT
	12J		1	LEVER BOLT
	12K		1	LEVER DUST COVER
	12L		1	LEVER NUT
	13	31603	2	COMPENSATOR
	14	TB1017X	1	TIE ROD KIT
	15	24214	1	O-RING, LARGE
1				

CABLE (MANUAL) LIFT VALVE BREAKDOWN - 31752



ITEM	PART NO.	QTY.	DESCRIPTION
1	TB1017S	1	INLET END COVER
2	TB1702	1	END COVER, POWER BEYOND
3	TB1017P	1	VALVE SECTION (SINGLE ACTING, SPRING DETENT)
4	TB1017P	1	VALVE SECTION (SINGLE ACTING, SPRING DETENT)
5	N/A	-	N/A
6	N/A	-	N/A
7	TB1017M	1	SHUT-OFF PLUG
8	TB1017E	1	RELIEF VALVE, 2250 PSI
9	TB1017M	1	SHUT-OFF PLUG
10	TB1017M	1	SHUT-OFF PLUG
11	TB1017A	2	VALVE SEAL KIT (FOR ONE SECTION)
11A		2	WIPER
11B		2	O-RING SMALL
11C		1	O-RING LARGE
11D		1	SPRING
11E		1	PUCKET
12	TB1017L	2	LEVER KIT (FOR ONE SECTION)
12A		1	LEVER KNOB
12B		1	LEVER
12C		2	LEVER WASHER
12D		1	LEVER CLIP
12E		2	LINKAGE
12F		1	LEVER PIN
12G		1	ROLL PIN
12H		1	LEVER BOOT
12J		1	LEVER BOLT
12K		1	LEVER DUST COVER
12L		1	LEVER NUT
13	TB1017X	1	TIE ROD KIT
14	24214	1	O-RING, LARGE

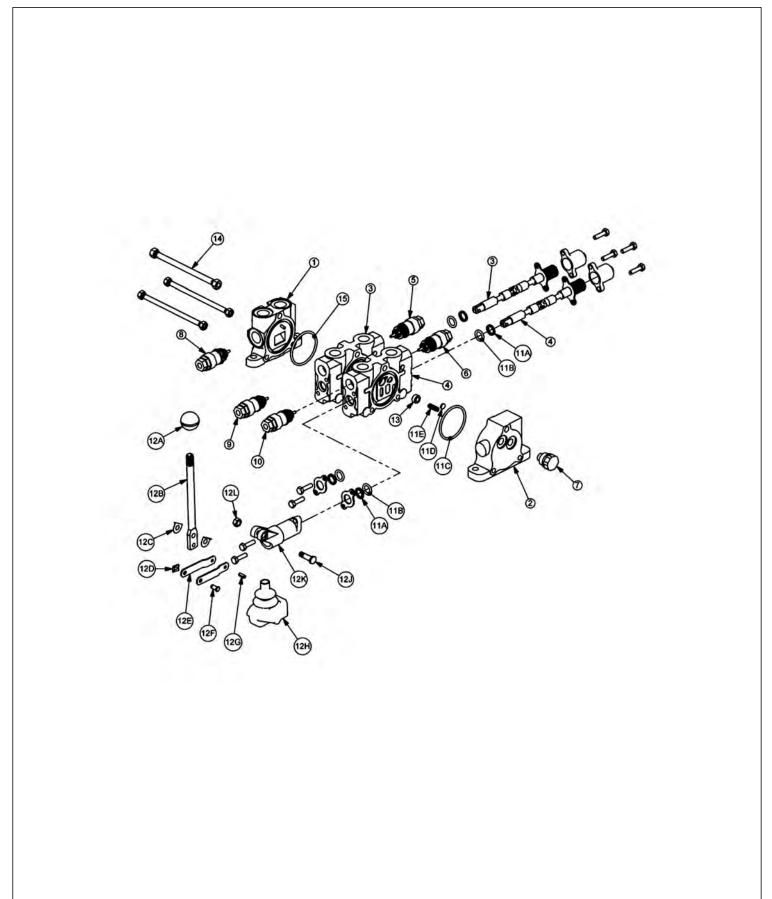
CABLE (MANUAL) LIFT VALVE BREAKDOWN - 06502040



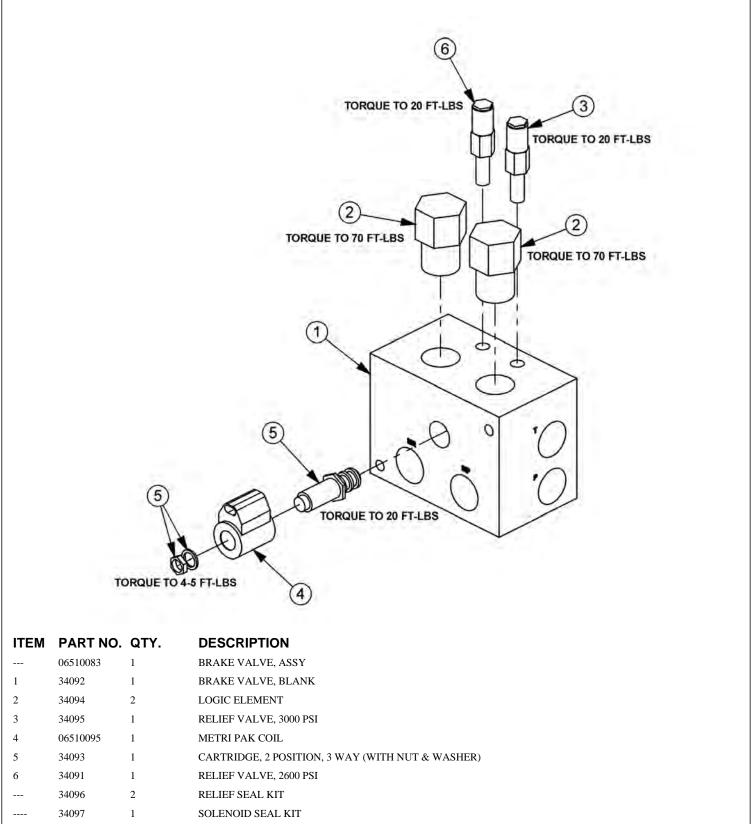
©2014 Alamo Group Inc.

	ITEM	PART NO.	QTY.	DESCRIPTION
	1	31595	1	INLET END COVER
	2	31594	1	END COVER, LOAD SENSE
	3	31597	1	VALVE SECTION (DOUBLE ACTING, CENTER SPRING)
	4	31597	1	VALVE SECTION (DOUBLE ACTING, CENTER SPRING) (REMOVE SHUTTLE DISC)
	5	06503067	1	RELIEF PLUG
	6	06503067	1	RELIEF PLUG
	7	06503068	1	RELIEF PLUG
	8	N/A	-	N/A
	9	31862	1	RELIEF VALVE, 2175 PSI
	10	31862	1	RELIEF VALVE, 2175 PSI
	11	31593	2	VALVE SEAL KIT (FOR ONE SECTION)
	11A		2	WIPER
	11 B		2	O-RING SMALL
	11C		1	O-RING LARGE
	11D		1	SHUTTLE DISC
	11E		1	SPRING
	12	TB1017L	2	LEVER KIT (FOR ONE SECTION)
	12A		1	LEVER KNOB
	12B		1	LEVER
	12C		2	LEVER WASHER
	12D		1	LEVER CLIP
	12E		2	LINKAGE
	12F		1	LEVER PIN
	12G		1	ROLL PIN
	12H		1	LEVER BOOT
	12J		1	LEVER BOLT
	12K		1	LEVER DUST COVER
	12L		1	LEVER NUT
	13	31603	2	COMPENSATOR
	14	TB1017X	1	TIE ROD KIT
	15	24214	1	O-RING, LARGE
-1				

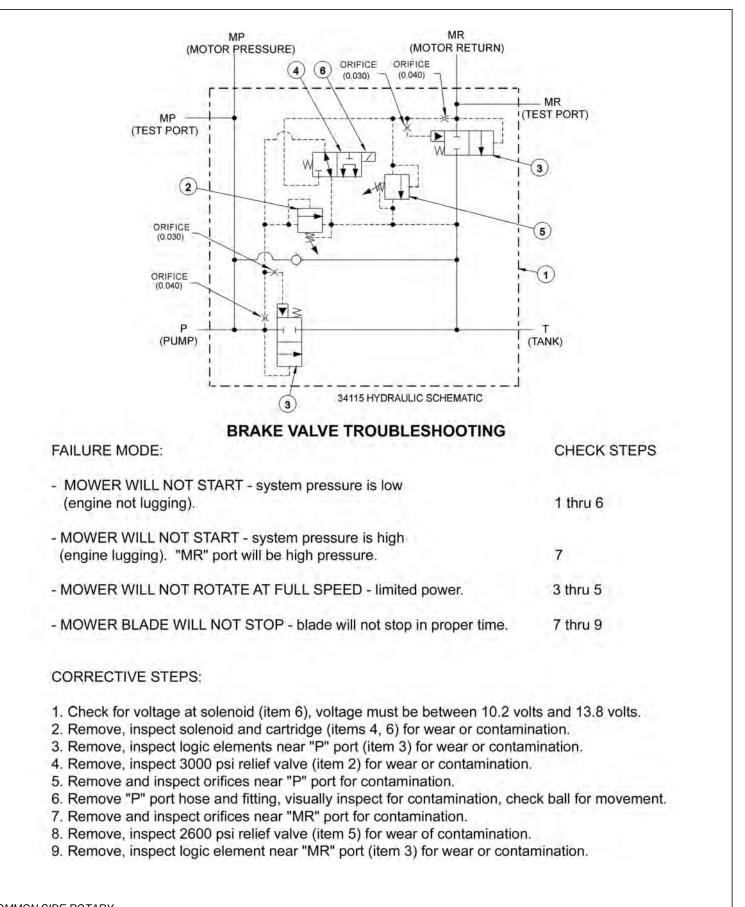
CABLE (MANUAL) LIFT VALVE BREAKDOWN - 06502041



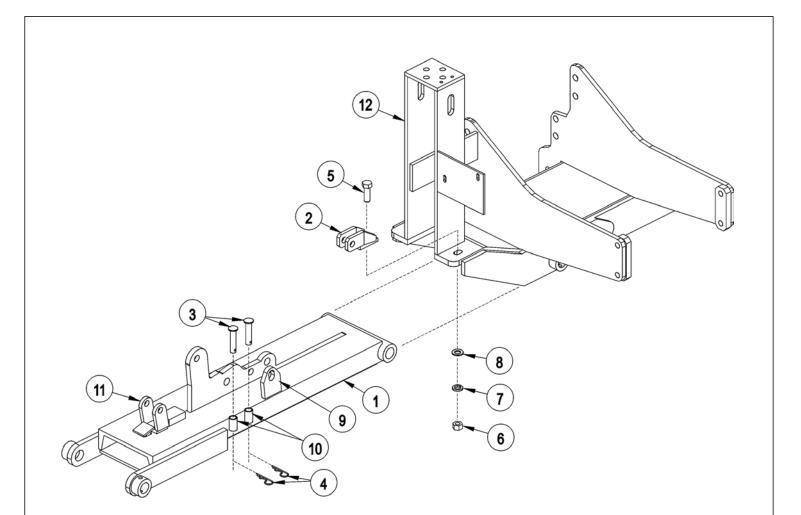
	ITEM	PART NO.	QTY.	DESCRIPTION	
	1	31595	1	INLET END COVER	
	2	31594	1	END COVER, LOAD SENSE	
	3	31597	1	VALVE SECTION (DOUBLE ACTING, CENTER SPRING)	
	4	31597	1	VALVE SECTION (DOUBLE ACTING, CENTER SPRING)	
	5	06503067	1	RELIEF PLUG	
	6	31861	1	RELIEF VALVE, 360 PSI	
	7	06503068	1	RELIEF PLUG	
	8	6T4209	1	RELIEF PLUG	
	9	31862	1	RELIEF VALVE, 2175 PSI	
	10	31862	1	RELIEF VALVE, 2175 PSI	
	11	31593	2	VALVE SEAL KIT (FOR ONE SECTION)	
	11A		2	WIPER	
	11B		2	O-RING SMALL	
	11C		1	O-RING LARGE	
	11D		1	SHUTTLE DISC	
	11E		1	SPRING	
	12	TB1017L	2	LEVER KIT (FOR ONE SECTION)	
	12A		1	LEVER KNOB	
	12B		1	LEVER	
	12C		2	LEVER WASHER	
	12D		1	LEVER CLIP	
	12E		2	LINKAGE	
	12F		1	LEVER PIN	
	12G		1	ROLL PIN	
	12H		1	LEVER BOOT	
	12J		1	LEVER BOLT	
	12K		1	LEVER DUST COVER	
	12L		1	LEVER NUT	
	13	31603	2	COMPENSATOR	
	14	TB1017X	1	TIE ROD KIT	
	15	24214	1	O-RING, LARGE	
- 1					



--- 34098 2 ELEMENT SEAL KIT

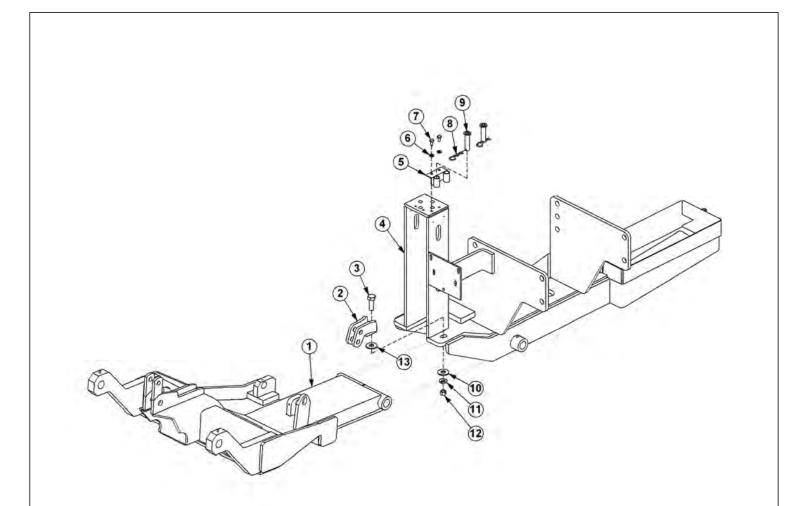


CABLE DRAFT BEAM TRAVEL LOCK



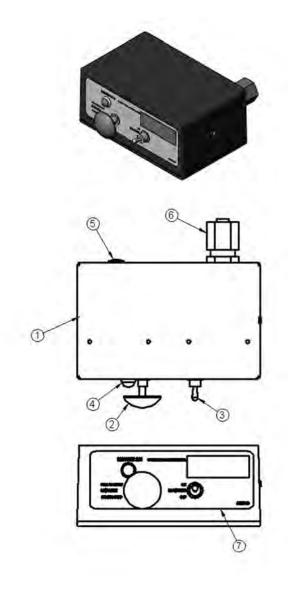
ITEM	PART NO.	QTY.	DESCRIPTION
1		-	CABLE DRAFT BEAM
2	6T0106	1	TRAVEL LOCK BRACKET
3	6T0107	2	TRAVEL LOCK PINS 3/4" X 3 1/4"
4	6T3020	2	R - CLIP 5/32"
5	21833	1	CAPSCREW 3/4" X 2 1/4"
6	21825	1	HEX NUT 3/4"
7	21993	1	LOCK WASHER 3/4"
8	22021	1	FLAT WASHER 3/4"
9	22600	1	TRAVEL LOCK EAR
10	22604	2	PIN HOLDER
11	22601C	1	TRAVEL LOCK ASY
12		-	MAIN FRAME *REFER TO PARTS SECTION

COMBO DRAFT BEAM TRAVEL LOCK



ITEM	PART NO.	QTY.	DESCRIPTION
1		-	COMBO DRAFT BEAM
2	6T0106	1	TRAVEL LOCK BRACKET
3	21835	1	CAPSCREW,3/4" X 2-3/4",NC
4		-	MAIN FRAME *REFER TO PARTS SECTION
5	33856	1	BRKT,PIN HOLDER
6	21988	2	LOCKWASHER,3/8"
7	21629	2	CAPSCREW,3/8" X 3/4",NC
8	6T3020	2	R-CLIP,5/32"
9	6T0107	2	TRAVEL LOCK PINS,3/4" X 3-1/4"
10	22021	1	FLATWASHER,3/4"
11	21993	1	LOCKWASHER,3/4"
12	21825	1	HEX NUT,3/4",NC
13	06430147	1	SPACER

SWITCH BOX



ITEM	PART NO.	QTY.
1	06514013	1
2	35226	1

3

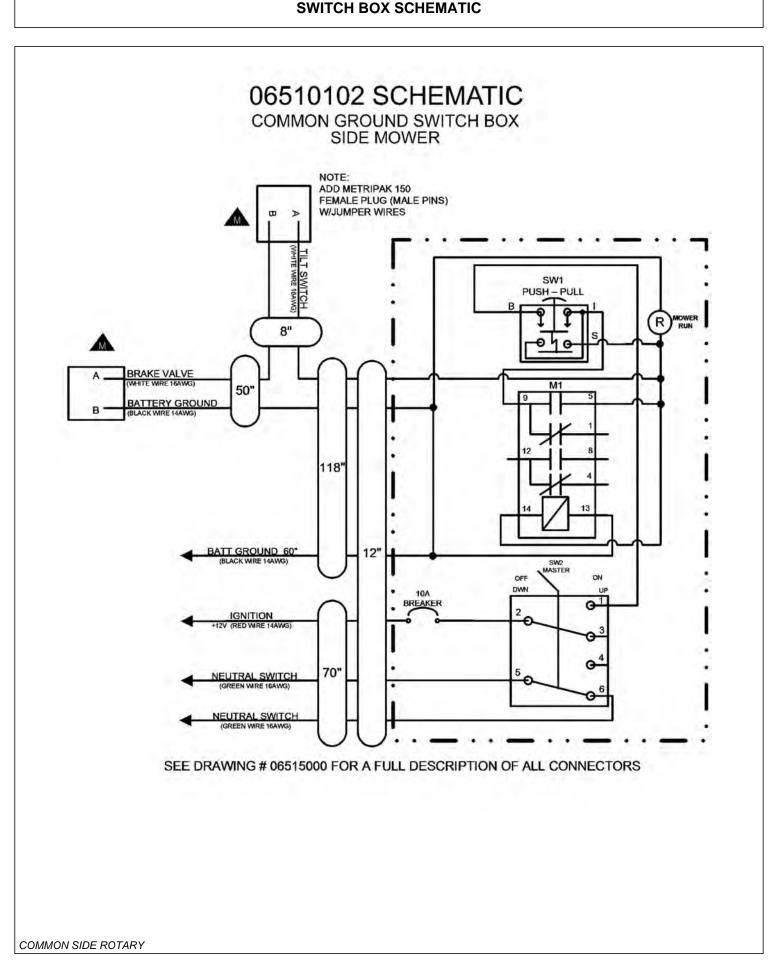
4 5


6 7

8

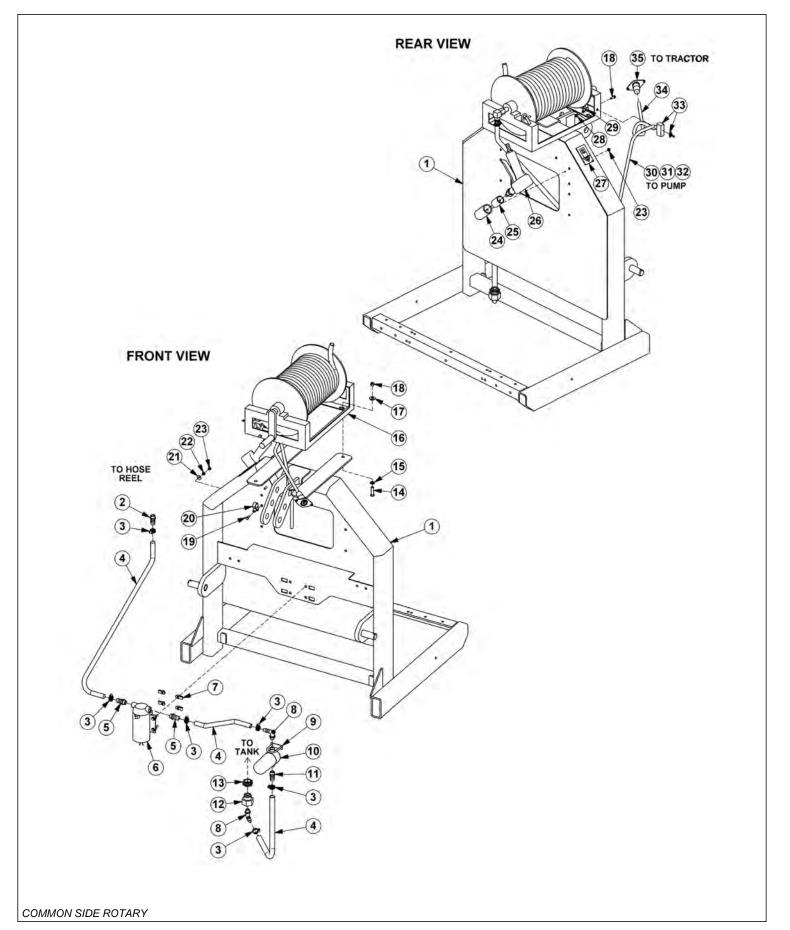
DESCRIPTION

06514013	1	SWBX,ALUM,BLK,06510102
35226	1	SWITCH, MOWER, COLEHERSEE
33811	1	SWITCH, MASTER/DECK FLOAT
6T3923	1	INDICTATOR LIGHT, ON, RED
06514014	1	BREAKER,10A,SWBX
34540	1	STRAIN RELIEF,3/4,BLACK,NYLON
06550018	1	DECAL,SWTCHBX,TM/TSF,CG
35227	1	RELAY, DP, DT, 12V, LY2F, 35226



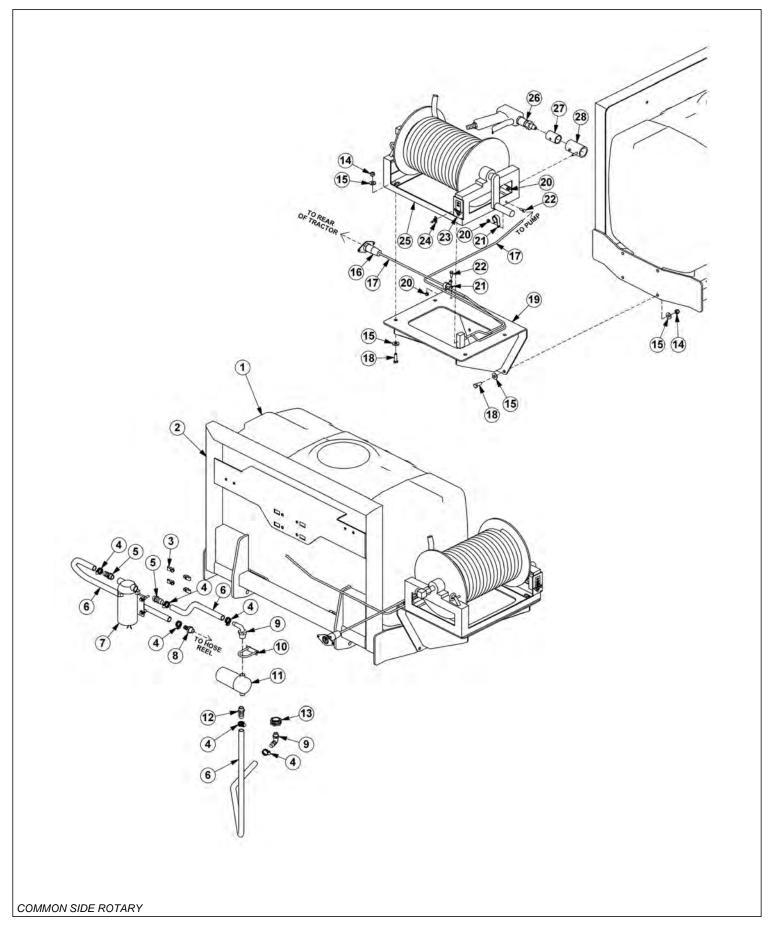


FIRE SUPPRESSION SYSTEM SECTION



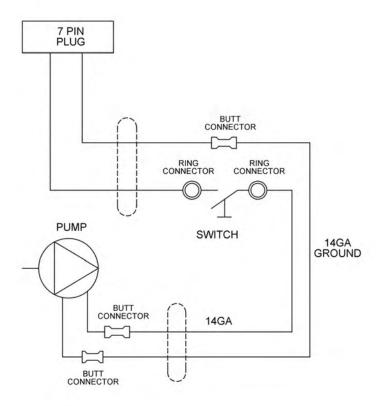
ITEM	PART NO.	QTY.	DESCRIPTION	
1	06370137	1	MOUNT,3PNT,FIRE SYS	
2	06503108	1	FITTING,1/2"BARB X 1/2"MP	
3	35091	6	CLAMP,HOSE,#6	
4	06520469	5	HOSE,1/2",BULK (FEET)	
5	06503168	2	SWIVEL,1/2"STR,POLY	
6	06520359	1	PUMP,LARGE	
7	35176	4	U-NUT,1/4"	
8	06520367	2	ELBOW,1/2"BARB X 1/2"MP,POLY	
9	27329	1	U-BOLT,1/4"	
10	06520361	1	FILTER	
	06520351	1	ELEMENT, FILTER	
11	06520349	1	FITTING,BARB,HOSE	
12	06503169	1	REDUCER, BUSHING (100 & 150 GALLON TANKS ONLY)	
13	06520346	1	FITTING, BULKHEAD (50 GALLON TANKS ONLY)	
14	21632	4	CAPSCREW,3/8" X 1-1/2",NC	
15	21988	4	LOCKWASHER,3/8"	
16	06520360	1	HOSE REEL	
17	22016	4	FLATWASHER,3/8"	
18	21627	4	NYLOCK NUT,3/8",NC	
19	21529	2	CAPSCREW,1/4" X 3/4",NC	
20	06510258	1	CLAMP,3/4"	
21	22014	1	FLATWASHER,1/4"	
22	21986	1	LOCKWASHER,1/4"	
23	21525	2	HEX NUT,1/4",NC	
24	06370121	1	HOLSTER	
25	06430090	1	SLEEVE	
26	06520366	1	GUN,FIRE SYS	
27	6T3222	1	DECAL	
28	21527	1	NYLOCK NUT,1/4",NC	
29	06510257	1	CLAMP,3/8"	
30	28055	5	WIRE,BLACK,14GA (FEET)	
31	24200	5	WIRE,RED,14GA (FEET)	
32	22802	5	WIRE WRAP (FEET)	
33	PT3905A	1	SWITCH	
34	06510256	4	CABLE,14GA,4WIRE (FEET)	
35	06510255	1	PLUG,7PIN,TRCTR	

FIRE SUPPRESSION FRONT MOUNT



ITEM	PART NO.	QTY.	DESCRIPTION
1	06520342	1	TANK,50 GALLON
2	06370204	1	MNT,TANK,FRNT,50 GALLON
3	35176	4	U-NUT,1/4,3/4 TO CENTER
4	35091	6	CLAMP,HOSE,#6
5	06503168	2	SWIVEL,1/2 STR,POLY
6	06520469	8	HOSE,1/2,SPRAYER
7	06520359	1	PUMP,FIRE KIT
8	06503108	1	FITTING,1/2"BARB X 1/2"MP
9	06520367	2	ELBOW,1/2MPX1/2BARB,POLY
10	27329	1	U-BOLT,1/4X2X1
11	06520361	1	FILTER, FIRE KIT, RAILKUT
	06520351	1	STRAINER,40 MESH
12	06520349	1	FITTING,BARB,HOSE,WETCUT
13	06520346	1	FITTING,BULKHEAD
14	21627	8	NYLOCK NUT,3/8 NC
15	22016	16	FLATWASHER,3/8,GR8
16	06510255	1	PLUG,7PIN,TRCTR
17	06510256	22	WIRE,14GA,4WIRE (FEET)
18	21631	8	CAPSCREW,3/8X1 1/4, NC,GR8
19	06370207	1	MNT, FIRE SUPPRESSION
20	21527	3	NYLOCK NUT,1/4 NC
21	06510257	2	CLAMP,3/8X1/4,INS
22	21529	2	CAPSCREW,1/4 X 3/4 NC
23	6T3222	1	DECAL,CONTROL,ON-OFF SWITCH
24	PT3905A	1	SWITCH,MOWER
25	06520360	1	HOSE REEL,FIRE KIT,RAILKUT
26	06520366	1	GUN,FIRE KIT,RAILKUT
27	06430090	1	SLEEVE,GUN,FIRE SYS
28	06370121	1	HOLSTER, FIRESYS, RAILKUT

FIRE SUPPRESSION SYSTEM ELECTRICAL SCHEMATIC

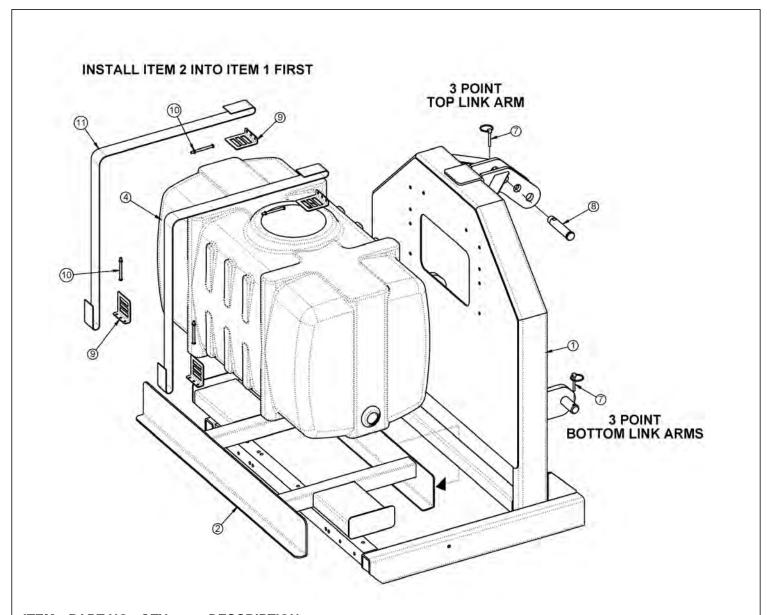


WETCUT

			WETCUT SECTION	

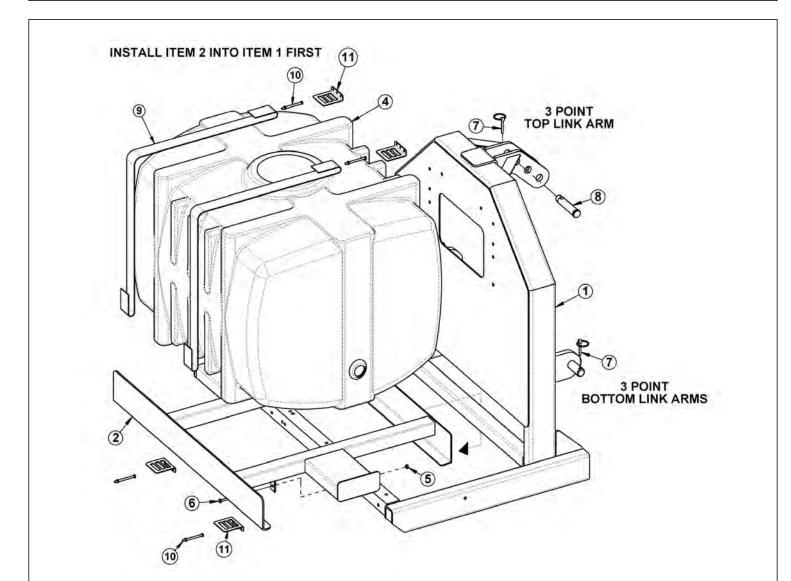
COMMON SIDE ROTARY ©2014 Alamo Group Inc.

WETCUT 50 GALLON TANK - 3PNT MOUNT

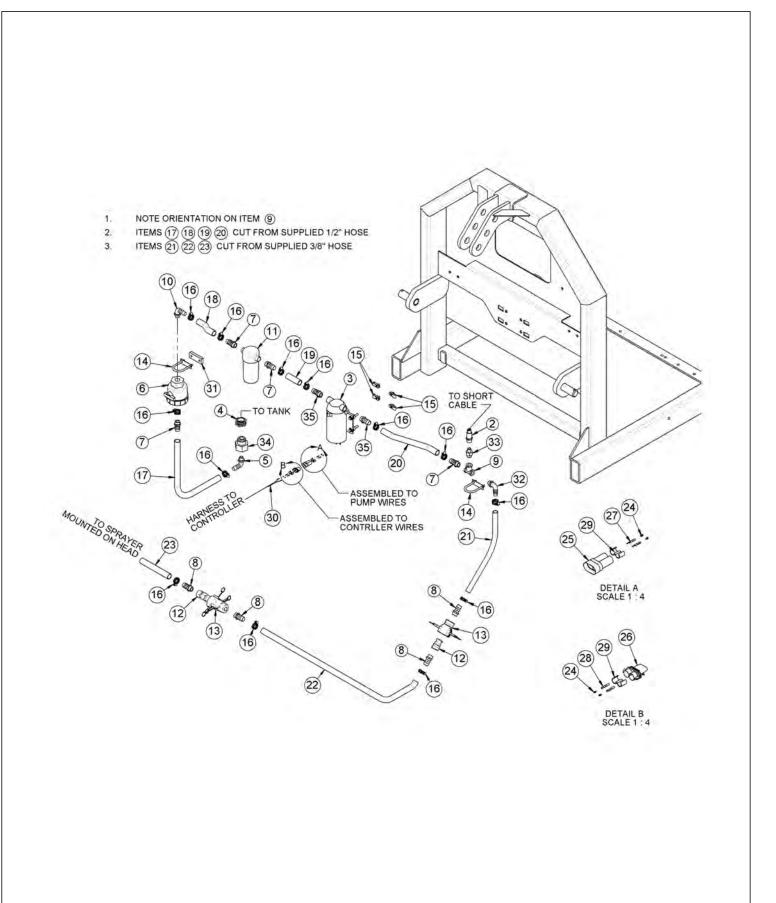


ITEM	PART NO.	QTY.	DESCRIPTION
1	06370128	1	MNT,3PNT,UNI
2	06370136	1	MNT, TANK, 50GAL, WETCUT
4	06520342	1	TANK,50GA.,WETCUT
7	RD1032	3	PIN,LYNCH 1/4" X 2"
8	TB1036	1	PIN,SEC BOOM SWIV 1X4-11/16"
9	06520343	4	ANCHOR, STRAP, WETCUT
10	06520344	4	BOLT,STRAP,TANK,WETCUT
11	06520345	2	STRAP, TANK, WETCUT

WETCUT 100 OR 150 GALLON TANK - 3PNT MOUNT

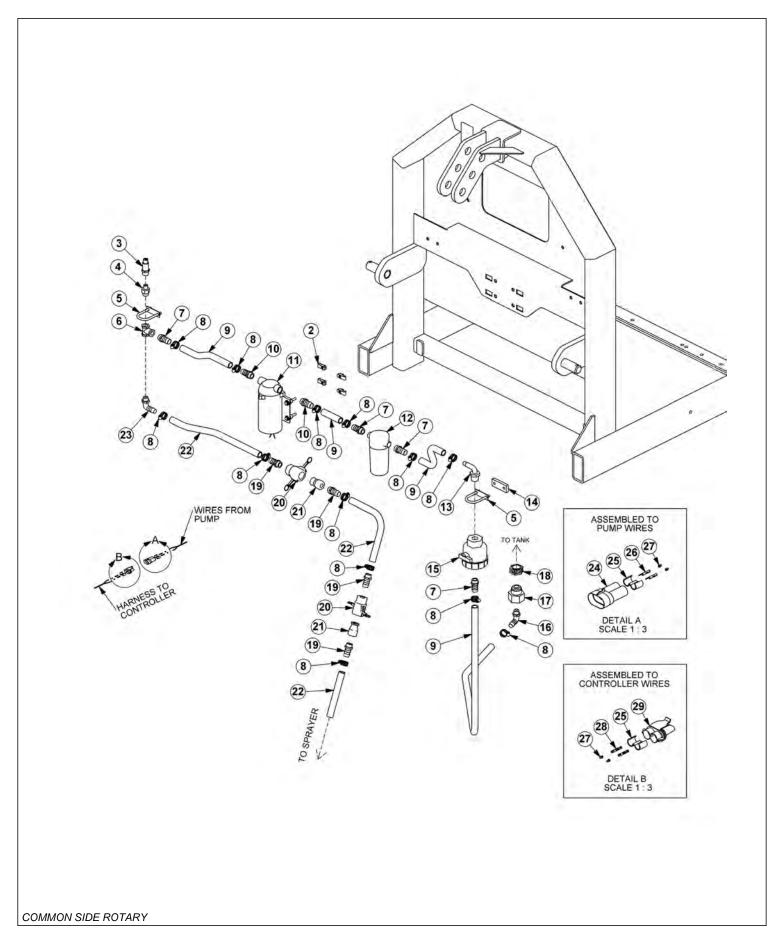


ITEM	PART NO.	QTY.	DESCRIPTION
1	06370128	1	MNT,3PNT,UNI
2	06370138	1	MNT,TANK,100GAL,WETCUT
	06370139	-	MNT,TANK,150GAL,WETCUT
4	06520372	1	TANK,100GA.,WETCUT
	06520373	-	TANK,150GA.,WETCUT
5	21527	2	HEX NUT,NYLOCK,1/4" NC
6	21530	2	CAPSCREW,1/4" X 1" NC
7	RD1032	3	PIN,LYNCH 1/4" X 2"
8	TB1036	1	PIN,SEC BOOM SWIV 1X4-11/16"
9	06520345	2	STRAP, TANK, WETCUT
10	06520344	4	BOLT,STRAP,TANK,WETCUT
11	06520343	4	ANCHOR, STRAP, WETCUT



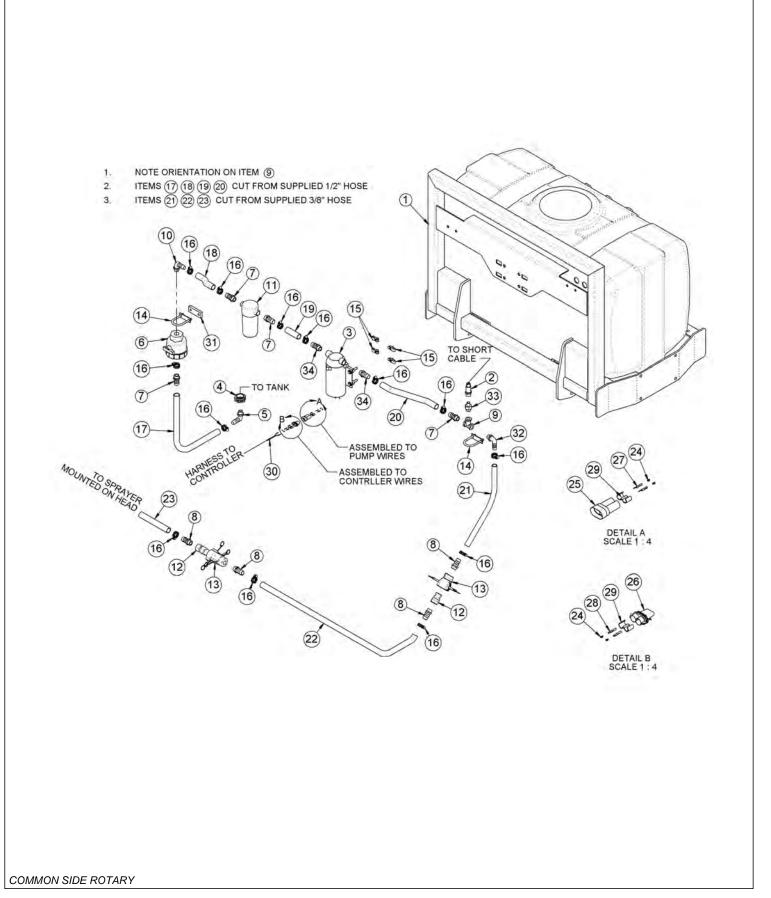
ITEM	PART NO.	QTY.	DESCRIPTION
1	06370128	1	MNT,3PNT,UNI
2	06520336	1	CNTRLR,SENSOR,06520333
3	06520341	1	PUMP,WETCUT
4	06520346	1	FITTING,BULKHEAD,WETCUT (50 GALLON TANKS ONLY)
5	06520347	1	FITTING, ELBOW, WETCUT
6	06520348	1	VLV,BALL,WETCUT
7	06520349	4	FITTING,BARB,HOSE,WETCUT
8	06503173	4	FITTING,1/2MP X 3/8"BARB
9	06520353	1	FITTING, TEE, WETCUT
10	06520367	1	ELBOW,1/2" X 1/2"BARB,POLY
11	06520361	1	FILTER,FIRE KIT,RAILKUT
12	06520400	2	QUIK CPLR,MALE,1/2",WETCUT
13	06520401	2	QUIK CPLR,FEM,1/2",WETCUT
14	27329	2	U-BOLT,1/4" X 1" X 2"
15	35176	4	U-NUT,1/4",3/4" TO CENTER
16	35091	13	CLAMP, HOSE #6
17 - 20	06520469	5	1/2" HOSE (FEET)
21 - 23	06520316	-	3/8" HOSE (INCLUDED WITH SPRAYER)
24	06510051	4	SEAL,16-18GA,METPAK
25	06510052	1	CONN.,BODY,MALE,METRIPACK 150
26	06510053	1	CONN.,BODY,FEM,METRIPACK 150
27	06510054	2	TERMINAL,MALE,16/18GA.METPAK
28	06510055	2	TERMINAL, FEM, 16/18GA. METPAK
29	06510056	2	TPA
30	06520337	1	INCLUDED WITH CONTROLLER
31	06401133	1	SPACER,Ø.31" X 1.75" X .38"
32	06503165	1	ELBOW,1/2"MP X 3/8"BARB
33	06520354	1	BUSHING,REDUCER,WETCUT
34	06503169	1	BUSHING,1"MP X 1/2"FP (100 & 150 GALLON TANKS ONLY)
35	06503176	2	FITTING,BARB,3/8"MP X 1/2"BARB

WETCUT 3PNT PLUMBING - LARGE MOWERS



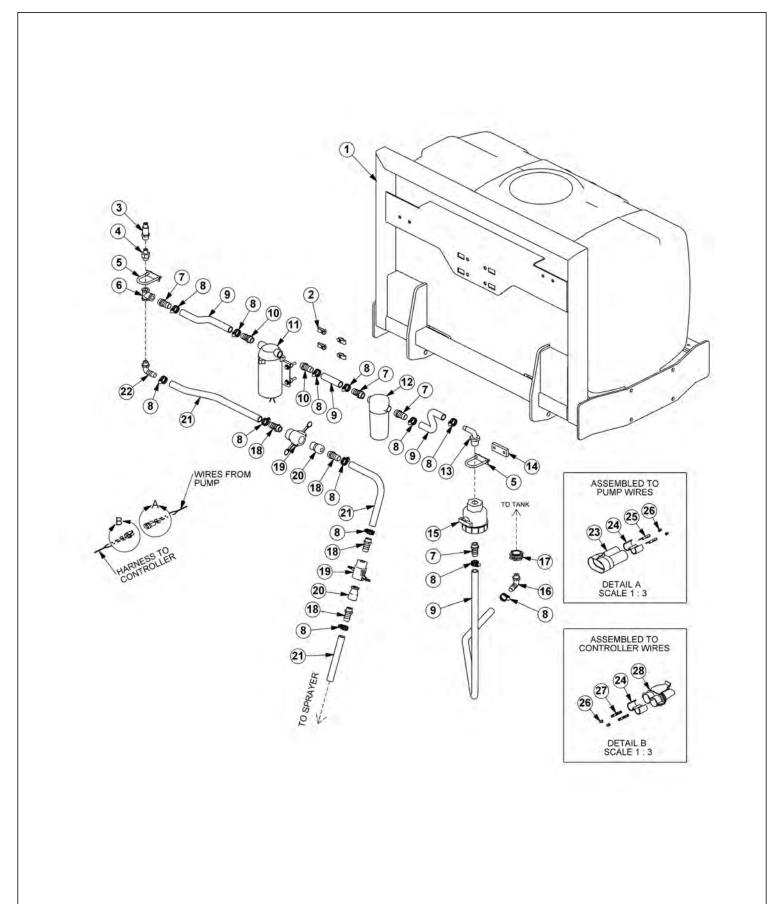
ITEM	PART NO.	QTY.	DESCRIPTION
1	06370128	1	MNT,3PNT,UNI
2	35176	4	U-NUT,1/4,3/4 TO CENTER
3	06520336	1	CNTRLR,SENSOR,06520333
4	06520354	1	BUSHING, REDUCER, WETCUT
5	27329	2	U-BOLT,1/4" X 1" X 2"
6	06520353	1	FITTING,TEE,WETCUT
7	06520349	4	FITTING,BARB,HOSE,WETCUT
8	35091	13	CLAMP, HOSE #6
9	06520469	5	1/2" HOSE (FEET)
10	06503168	2	SWIVEL,1/2" STR
11	06520359	1	PUMP,LARGE
12	06520361	1	FILTER, FIRE KIT, RAILKUT
	06520351	1	STRAINER,40MESH
13	06520367	1	ELBOW,1/2X1/2BARB,POLY
14	06401133	1	SPACER,Ø.31X1.75X.38
15	06520348	1	VLV,BALL,WETCUT
16	06520347	1	FITTING,ELBOW,WETCUT
17	06503169	1	BUSHING,1MPX1/2FP (100 & 150 GALLON TANKS ONLY)
18	06520346	1	FITTING, BULKHEAD, WETCUT (50 GALLON TANKS ONLY)
19	06503173	4	FITTING,BARB,1/2X3/8,WETCUT
20	06520401	2	QUIK CPLR,FEM,1/2,WETCUT
21	06520400	2	QUIK CPLR,MALE,1/2,WETCUT
22	06520316	-	3/8" HOSE (INCLUDED WITH SPRAYER)
23	06503165	1	ELBOW,1/2X3/8BARB,POLY
24	06510052	1	CONN.,BODY,MALE,METRIPACK 150
25	06510056	2	TPA
26	06510054	2	TERMINAL, MALE, 16/18GA. METPAK
27	06510051	4	SEAL,16-18GA,METPAK
28	06510055	2	TERMINAL,FEM,16/18GA.METPAK
29	06510053	1	CONN.,BODY,FEM,METRIPACK 150

WETCUT FRONT PLUMBING - 50IN MOWERS



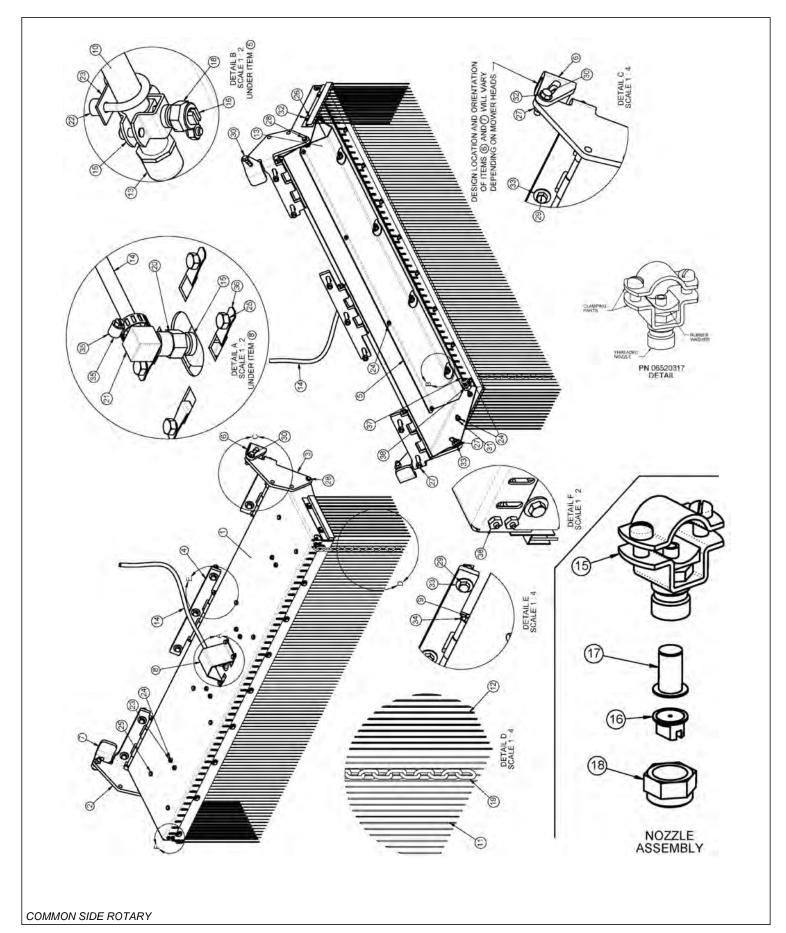
ITEM	PART NO.	QTY.	DESCRIPTION
1	06370204	1	MNT,FRONT,UNI
2	06520336	1	CNTRLR,SENSOR,06520333
3	06520341	1	PUMP,WETCUT
4	06520346	1	FITTING,BULKHEAD,WETCUT
5	06520347	1	FITTING, ELBOW, WETCUT
6	06520348	1	VLV,BALL,WETCUT
7	06520349	4	FITTING,BARB,HOSE,WETCUT
8	06503173	4	FITTING,1/2"MP X 3/8"BARB
9	06520353	1	FITTING,TEE,WETCUT
10	06520367	1	ELBOW,1/2"MP X 1/2"BARB,POLY
11	06520361	1	FILTER, FIRE KIT, RAILKUT
	06520351	1	STRAINER,40MESH
12	06520400	2	QUIK CPLR,MALE,1/2",WETCUT
13	06520401	2	QUIK CPLR,FEM,1/2",WETCUT
14	27329	2	U-BOLT,1/4" X 1" X 2"
15	35176	4	U-NUT,1/4",3/4" TO CENTER
16	35091	13	CLAMP,HOSE #6
17 - 20	06520469	5	1/2" HOSE (FEET)
21 - 23	06520316	-	3/8" HOSE (INCLUDED WITH SPRAYER)
24	06510051	4	SEAL,16-18GA,METPAK
25	06510052	1	CONN.,BODY,MALE,METRIPACK 150
26	06510053	1	CONN.,BODY,FEM,METRIPACK 150
27	06510054	2	TERMINAL,MALE,16/18GA.METPAK
28	06510055	2	TERMINAL, FEM, 16/18GA. METPAK
29	06510056	2	TPA
30	06520337	1	INCLUDED WITH CONTROLLER
31	06401133	1	SPACER,Ø.31" X 1.75" X .38"
32	06503165	1	ELBOW,1/2"MP X 3/8"BARB,POLY
33	06520354	1	BUSHING,REDUCER,WETCUT
34	06503176	2	FITTING,3/8"MP X 1/2"BARB

WETCUT FRONT PLUMBING - LARGE MOWERS



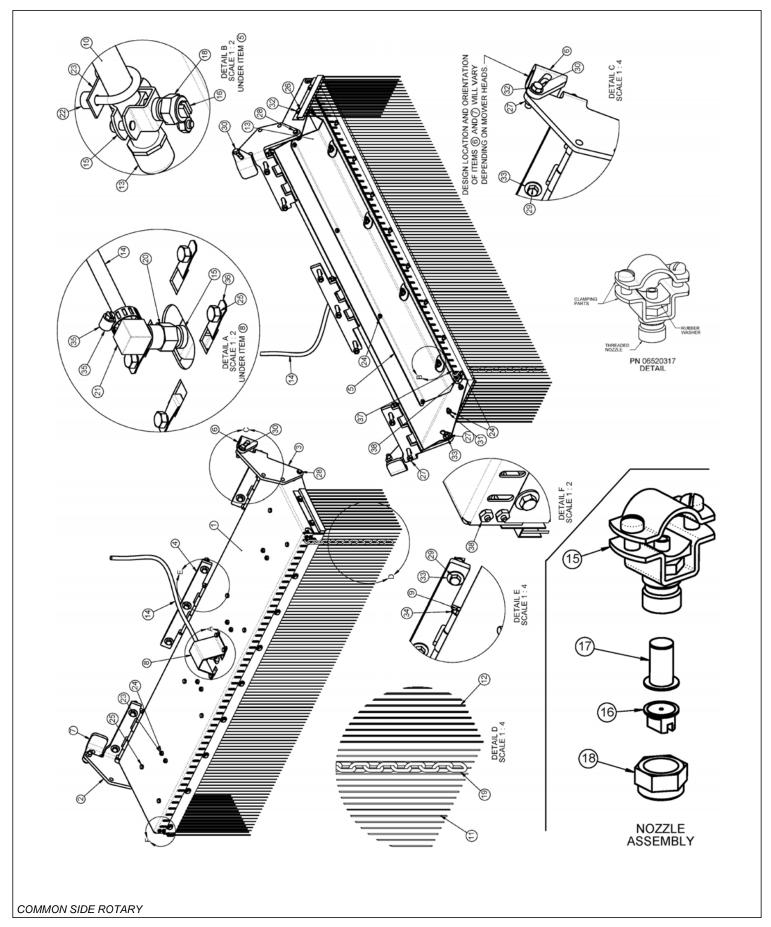
ITEM	PART NO.	QTY.	DESCRIPTION
1	06370204	1	MNT,FRONT,UNIV
2	35176	4	U-NUT,1/4,3/4 TO CENTER
3	06520336	1	CNTRLR,SENSOR,06520333
4	06520354	1	BUSHING,REDUCER,WETCUT
5	27329	2	U-BOLT,1/4" X 1" X 2"
6	06520353	1	FITTING, TEE, WETCUT
7	06520349	4	FITTING,BARB,HOSE,WETCUT
8	35091	13	CLAMP, HOSE #6
9	06520469	5	1/2" HOSE (FEET)
10	06503168	2	SWIVEL,1/2" STR
11	06520359	1	PUMP,LARGE
12	06520361	1	FILTER, FIRE KIT, RAILKUT
	06520351	1	STRAINER,40MESH
13	06520367	1	ELBOW,1/2X1/2BARB,POLY
14	06401133	1	SPACER,Ø.31X1.75X.38
15	06520348	1	VLV,BALL,WETCUT
16	06520347	1	FITTING, ELBOW, WETCUT
17	06520346	1	FITTING,BULKHEAD,WETCUT
18	06503173	4	FITTING,BARB,1/2X3/8,WETCUT
19	06520401	2	QUIK CPLR,FEM,1/2,WETCUT
20	06520400	2	QUIK CPLR,MALE,1/2,WETCUT
21	06520316	-	3/8" HOSE (INCLUDED WITH SPRAYER)
22	06503165	1	ELBOW,1/2X3/8BARB,POLY
23	06510052	1	CONN.,BODY,MALE,METRIPACK 150
24	06510056	2	TPA
25	06510054	2	TERMINAL, MALE, 16/18GA. METPAK
26	06510051	4	SEAL,16-18GA,METPAK
27	06510055	2	TERMINAL, FEM, 16/18GA. METPAK
28	06510053	1	CONN.,BODY,FEM,METRIPACK 150

WETCUT 50IN SPRAYER HEAD ASSEMBLY



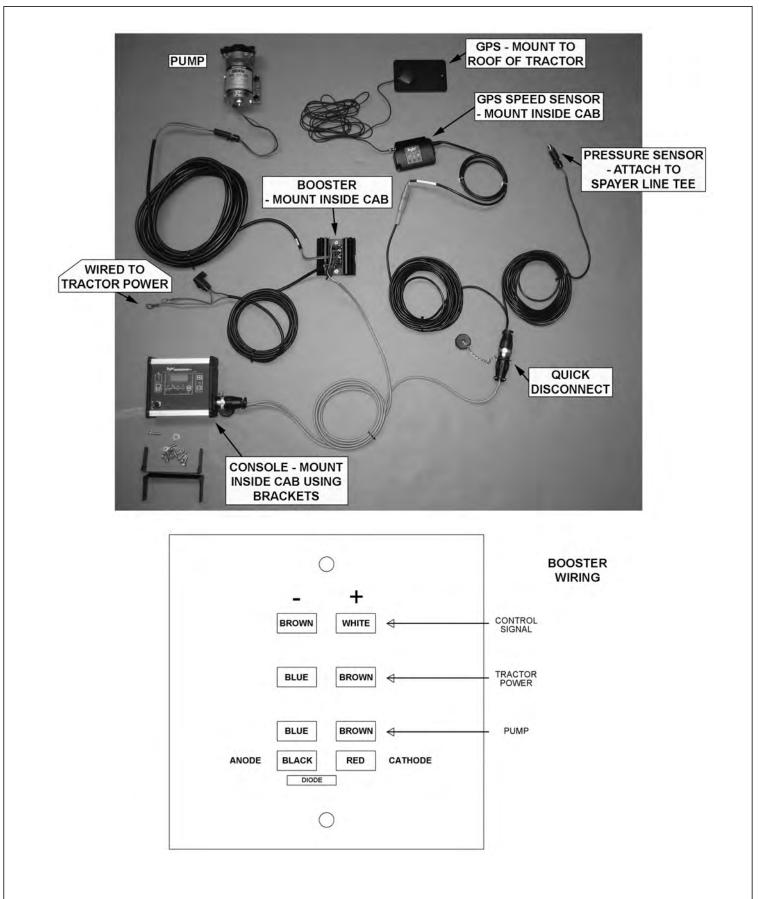
ITEM	PART NO.	QTY.	DESCRIPTION
1	06370105	1	HOOD,SPRAYER
2	06370106	1	HINGE,LH,SPRAYER
3	06370107	1	HINGE,RH,SPRAYER
4	06370108	1	HINGE,CNTR,SPRAYER
5	06410668	1	GUARD,SPRAYER,WETCUT
6	06410753	1	MNT,RH,WET CUT (FLAIL)
	06410942	1	MNT,RH,WET CUT (ROTARY)
7	06410754	1	MNT,LH,WET CUT (FLAIL)
	06410943	1	MNT,LH,WET CUT (ROTARY)
8	06410796	1	GUARD,HOSE,WETCUT
9	06420069	3	PIN,HINGE,WET CUT
10	06497003	1	TUBE,LG,SPRAYER
11	06499012	1	SKIRT,ANTI SPRAY,50
12	06499013	2	SKIRT,ANTI SPRAY,7
13	06520314	2	TUBE,CAP,SPRAYER
14	06520316	15	HOSE, SPRAYER (FEET)
15	06520317	5	NOZZLE,SPRAYER
16	06520319	4	TIP,NOZZLE,SPRAYER
17	06520320	4	FILTER,NOZZLE,SPRAYER
18	06520321	4	NUT,NOZZLE,SPRAYER
19	06520322	49	CHAIN,.18" X 1.31" X 13LINKS
20	06520381	1	ADAPTER,1/4"NPT,WETCUT
21	06520382	1	ELBOW,BARB,3/8" X 1/4"NPT
22	06520383	8	SPACER,.50"O.D. X .252"I.D. X .38",NYLON
23	32550	4	U-BOLT,1/4" X 1" X 1" X 1-3/4"
24	21527	29	HEX NUT,NYLOCK,1/4",NC
25	21528	12	CAPSCREW,1/4" X 1/2",NC
26	21529	13	CAPSCREW,1/4" X 3/4",NC
27	21625	11	HEX NUT,3/8",NC
28	21630	2	CAPSCREW,3/8" X 1",NC
29	21634	7	CAPSCREW,3/8" X 2",NC
30	21632	2	CAPSCREW,3/8" X 1-1/2",NC
31	21986	4	LOCKWASHER,1/4"
32	22014	15	FLATWASHER,1/4"
33	22016	9	FLATWASHER,3/8",GR8
34	34698	6	ROLL PIN, PLAIN, 3/16" X 7/8"
35	35091	1	CLAMP,HOSE #6
36	35176	4	U-NUT,1/4",3/4" TO CENTER
37	06520376	5	CABLE,3/16"
38	06537022	2	U-BOLT,CABLE,3/16"

WETCUT 60IN SPRAYER HEAD ASSEMBLY



ITEM	PART NO.	QTY.	DESCRIPTION
1	06370210	1	HOOD,SPRAYER
2	06370106	1	HINGE,LH,SPRAYER
3	06370107	1	HINGE,RH,SPRAYER
4	06370108	1	HINGE,CNTR,SPRAYER
5	06411234	1	GUARD,SPRAYER,WETCUT
6	06410753	1	MNT,RH,WET CUT (FLAIL)
	06410942	1	MNT,RH,WET CUT (ROTARY)
7	06410754	1	MNT,LH,WET CUT (FLAIL)
	06410943	1	MNT,LH,WET CUT (ROTARY)
8	06410796	1	GUARD,HOSE,WETCUT
9	06420069	3	PIN,HINGE,WET CUT
10	06497009	1	TUBE,LG,SPRAYER
11	06499018	1	SKIRT,ANTI SPRAY,60
12	06499013	2	SKIRT,ANTI SPRAY,7
13	06520314	2	TUBE,CAP,SPRAYER
14	06520316	15	HOSE, SPRAYER (FEET)
15	06520317	6	NOZZLE,SPRAYER
16	06520319	5	TIP,NOZZLE,SPRAYER
17	06520320	5	FILTER,NOZZLE,SPRAYER
18	06520321	5	NUT,NOZZLE,SPRAYER
19	06520322	61	CHAIN,.18" X 1.31" X 13LINKS
20	06520381	1	ADAPTER,1/4"NPT,WETCUT
21	06520382	1	ELBOW,BARB,3/8" X 1/4"NPT
22	06520383	10	SPACER,.50"O.D. X .252"I.D. X .38",NYLON
23	32550	5	U-BOLT,1/4" X 1" X 1" X 1-3/4"
24	21527	33	HEX NUT,NYLOCK,1/4",NC
25	21528	15	CAPSCREW,1/4" X 1/2",NC
26	21529	13	CAPSCREW,1/4" X 3/4",NC
27	21625	13	HEX NUT,3/8",NC
28	21630	2	CAPSCREW,3/8" X 1",NC
29	21634	7	CAPSCREW,3/8" X 2",NC
30	21632	4	CAPSCREW,3/8" X 1-1/2",NC
31	21986	4	LOCKWASHER,1/4"
32	22014	33	FLATWASHER,1/4"
33	22016	11	FLATWASHER,3/8",GR8
34	34698	6	ROLL PIN, PLAIN, 3/16" X 7/8"
35	35091	1	CLAMP,HOSE #6
36	35176	4	U-NUT,1/4",3/4" TO CENTER
37	06520376	6	CABLE,3/16" (FEET)
38	06537022	2	U-BOLT,CABLE,3/16"

WETCUT CABLES



WARRANTY SECTION

Warranty Section 7-1

•

WARRANTY INFORMATION

Tiger Corporation, 3301 N. Louise, Sioux Falls, South Dakota, warrants to the original Retail Customer, the new Tiger equipment is free of defects in material and workmanship. Any part of equipment that in Tiger's judgement, show evidence of such defects will be repaired or replaced without charge, provided that the failure of part(s) shall have occurred within twelve (12) months from the date of delivery of said equipment to the Retail Customer. Expendable components such as knives, oil, chain sprockets, skid shoes, knife mounting disks and the like are excluded but not limited to this warranty.

The Retail Customer must pay the transportation cost to and from the Tiger Dealer's service shop for warranty service. Warranty service will be performed by the Tiger Dealer from whom the equipment was purchased, during service shop regularly scheduled days and hours of operation.

All Tiger obligation under this warranty shall be terminated if the equipment is modified or altered in ways not approved in writing by Tiger, if repair parts other than genuine Tiger repair parts have been used, or if the equipment has been subject to misuse, neglect, accident, improper maintenance or improper operation.

Tiger Corporation reserves the right to make improvements in design or changes in specification at any time without incurring any obligation to owners of equipment previously sold.

No agent or person has authority to alter, add to or waive the above warranties which are agreed to be in the only warranties, representations or promises, expressed or implied, as to the quality or performance of the products covered and which do not include any implied warranty of merchantability or fitness. In no event will Tiger be liable for incidental or consequential damages or injuries, including, but not limited to, loss of profits, rental or substitute equipment or other commercial loss.

THERE ARE NO WARRANTIES WHICH EXTEND BEYOND THOSE EXPRESSED HEREIN.

It is the Purchasers obligation to sign the warranty registration form **AFTER** he / she has Read and Understands the Operation and Safety Instructions stated within this manual.

ONE LAST WORD

This manual cannot possibly cover all of the potentially hazardous situations you will encounter. By being familiar with the safety rules, operating and maintenance instructions in this manual you can help prevent accidents. The objective of this manual is to help make you a better operator. Remember, **SAFETY IS YOU!**



Your safety and the safety of those around you depends on **YOU**. Common sense should play a large role in the operation of this machine.

Since we at Tiger Corporation are constantly striving to improve out products, we reserve the right to change specifications or design at any time.

TO THE OWNER / OPERATOR / DEALER



To keep your implement running efficiently and safely, read your manual thoroughly and follow these directions and the Safety Messages in this manual and on the machine. The table of contents clearly identifies each section where you can easily find the information you need.

The Occupational Safety and Health Act (OSHA 1928.51 subpart C) makes the following minimum requirements for tractor operators.

OWNER REQUIREMENTS:

- 1. Provide a Roll-Over-Protective Structure that meets the requirements of this Standard; and
- 2. Provide Seatbelts that meet the requirements of this Standard and SAE J3C; and
- 3. Ensure that each employee uses such Seatbelt while the tractor is moving; and
- 4. Ensure that each employee tightens the Seatbelt sufficiently to confine the employee to the protected area provided by the ROPS.

OPERATOR REQUIREMENTS:

- 1. Securely fasten seatbelt it the tractor has a ROPS.
- 2. Where possible, avoid operating the tractor near steep ditches, embankments, and holes.
- 3. Reduce speed when turning, crossing slopes, and on rough, slick, or muddy surfaces.
- 4. Stay off slopes too steep for safe operation.
- 5. Watch where you are going especially at row ends, on roads, and around trees.
- 6. Do Not permit others to ride.
- 7. Operate the tractor smoothly no jerky turns, starts, or stops.
- 8. Hitch only to the draw-bar and hitch points recommended by the tractor manufacturer.
- 9. When the tractor is stopped, set brakes securely and use park lock, if available



Printed in USA © Tiger Corporation